Hardware Locality (hwloc) v2.2-20200401.0300.gitd2f52ab

Generated by Doxygen 1.7.6.1

Wed Apr 1 2020 03:01:16

# **Contents**

1	Hard	dware Locality	1
	1.1	Introduction	1
	1.2	Installation	1
		1.2.1 Basic Installation	2
		1.2.2 Installing from a Git clone	2
	1.3	Questions and Bugs	
2	Hard	dware Locality (hwloc) Introduction	3
	2.1	hwloc Summary	3
	2.2	hwloc Installation	4
	2.3	Command-line Examples	5
	2.4	Programming Interface	8
		2.4.1 Portability	8
		2.4.2 API Example	10
	2.5	History / Credits	13
	2.6	Further Reading	13
3	Tern	ns and Definitions	15
	3.1	Objects	15
	3.2	Indexes and Sets	16
	3.3	Hierarchy, Tree and Levels	17
_			
4	Con	nmand-Line Tools	19
	4.1	Istopo and Istopo-no-graphics	19
	4.2	hwloc-bind	19
	4.0	huda ada	00

ii CONTE
----------

	4.4	hwloc-info	20						
	4.5	hwloc-distrib	20						
	4.6	hwloc-ps	21						
	4.7	hwloc-annotate							
	4.8	hwloc-diff, hwloc-patch and hwloc-compress-dir	21						
	4.9	hwloc-dump-hwdata	21						
	4.10	hwloc-gather-topology and hwloc-gather-cpuid	21						
5	Envi	ronment Variables 2	23						
6	CPU	and Memory Binding Overview	29						
7	I/O D	Devices	31						
	7.1	Enabling and requirements	31						
	7.2	I/O objects	31						
	7.3	OS devices	32						
	7.4	PCI devices and bridges	33						
	7.5	Consulting I/O devices and binding	33						
	7.6	Examples	34						
8	Misc	ellaneous objects	37						
	8.1	Misc objects added by hwloc	37						
	8.2	Annotating topologies with Misc objects	38						
9	Obje	ct attributes 3	39						
	9.1	Normal attributes	39						
	9.2	Custom string infos	39						
		9.2.1 Hardware Platform Information	40						
		9.2.2 Operating System Information	40						
		9.2.3 hwloc Information	40						
		9.2.4 CPU Information	41						
		9.2.5 OS Device Information	41						
		9.2.6 Other Object-specific Information	42						
		9.2.7 User-Given Information	42						
10	Impo	orting and exporting topologies from/to XML files	43						

CONTENTS	iii

	10.1	libxml2	and minimalistic XML backends	44				
	10.2	XML import error management						
11	Synt	hetic to	pologies	45				
	11.1	Synthe	tic description string	45				
	11.2	Loading	g a synthetic topology	46				
	11.3	Exporti	ng a topology as a synthetic string	47				
12	Inter	operabi	ility With Other Software	49				
13	Thre	ad Safe	ty	51				
14	Com	ponent	s and plugins	53				
	14.1	Compo	nents enabled by default	53				
	14.2	Selection	ng which components to use	54				
	14.3	Loading	g components from plugins	54				
	14.4	Existing	g components and plugins	55				
15	Emb	edding	hwloc in Other Software	57				
	15.1	Using h	nwloc's M4 Embedding Capabilities	58				
	15.2	Examp	le Embedding hwloc	59				
16	Freq	uently A	Asked Questions	61				
	16.1	Concep	ots	61				
		16.1.1	I only need binding, why should I use hwloc?	61				
		16.1.2	Should I use logical or physical/OS indexes? and how?	62				
		16.1.3	hwloc is only a structural model, it ignores performance models, memory bandwidth, etc.?	62				
		16.1.4	hwloc only has a one-dimensional view of the architecture, it ignores distances?	63				
		16.1.5	What are these Group objects in my topology?	63				
		16.1.6	What happens if my topology is asymmetric?	64				
		16.1.7	What happens to my topology if I disable symmetric multithreading, hyper-threading, etc. in the system?	65				
		16.1.8	How may I ignore symmetric multithreading, hyper-threading, etc. in hwloc?	65				
	16.2	Advand	ped	66				

iv CONTENTS

		16.2.1	I do not want hwloc to rediscover my enormous machine topology every time I rerun a process	66
		16.2.2	How many topologies may I use in my program?	67
		16.2.3	How to avoid memory waste when manipulating multiple similar topologies?	67
		16.2.4	How do I annotate the topology with private notes?	67
	16.3	Caveat	s	68
		16.3.1	Why is hwloc slow?	68
		16.3.2	Does hwloc require privileged access?	68
		16.3.3	What should I do when hwloc reports "operating system" warnings?	69
		16.3.4	Why does Valgrind complain about hwloc memory leaks?	70
	16.4	Platforr	n-specific	70
		16.4.1	How do I find the local MCDRAM NUMA node on Intel Xeon Phi processor?	70
		16.4.2	Why do I need hwloc-dump-hwdata for memory on Intel Xeon Phi processor?	71
		16.4.3	How do I build hwloc for BlueGene/Q?	71
		16.4.4	How do I build hwloc for Windows?	72
		16.4.5	How to get useful topology information on NetBSD?	72
		16.4.6	Why does binding fail on AIX?	72
	16.5	Compa	tibility between hwloc versions	72
		16.5.1	How do I handle API changes?	73
		16.5.2	What is the difference between API and library version numbers?	73
		16.5.3	How do I handle ABI breaks?	73
		16.5.4	Are XML topology files compatible between hwloc releases?	74
		16.5.5	Are synthetic strings compatible between hwloc releases?	74
		16.5.6	Is it possible to share a shared-memory topology between different hwloc releases?	75
17	Upgr	ading to	o the hwloc 2.0 API	77
	17.1	New O	rganization of NUMA nodes and Memory	77
		17.1.1	Memory children	77
		17.1.2	Examples	77
		17.1.3	NUMA level and depth	78
		17.1.4	Finding Local NUMA nodes and looking at Children and Parents	79

CONTENTS v

	17.2	4 Kinds of Objects and Children	80
		17.2.1 I/O and Misc children	80
		17.2.2 Kinds of objects	80
	17.3	HWLOC_OBJ_CACHE replaced	80
	17.4	allowed_cpuset and allowed_nodeset only in the main topology	81
	17.5	Object depths are now signed int	81
	17.6	Memory attributes become NUMANode-specific	81
	17.7	Topology configuration changes	81
	17.8	XML changes	82
	17.9	Distances API totally rewritten	83
	17.10	DReturn values of functions	83
	17.11	1 Misc API changes	83
	17.12	2API removals and deprecations	84
18		, , , , , , , , , , , , , , , , , , , ,	85
	18.1	Netloc Summary	
		18.1.1 Supported Networks	
		Netloc Installation	
		Setup	
	18.4	Topology display	
		18.4.1 Generate the JSON file	
		18.4.2 Using netloc_draw	88
19	Netlo	oc with Scotch	91
	19.1	Introduction	91
	19.2	Setup	91
		Tools and API	
		19.3.1 Build Scotch architectures	92
		19.3.2 Build Scotch sub-architectures	92
		19.3.3 Mapping of processes	92
20	Mod	ule Index	93
	20.1	Modules	93
94	Data	Structure Index	95
- 1	Dald	OUTGOING HINGS	J

vi CONTENTS

	21.1	Data S	tructures		5
22	Modi	ule Doc	umentatio	on 9	7
				ocumentation	
			22.1.1.1	HWLOC API VERSION 9	
			22.1.1.2	HWLOC_COMPONENT_ABI 9	
		22.1.2		Documentation	
			22.1.2.1	hwloc_get_api_version	8
	22.2	Object		oc_cpuset_t and hwloc_nodeset_t)	
				Description	
		22.2.2	Typedef [	Documentation	9
			22.2.2.1	hwloc_const_cpuset_t	9
			22.2.2.2	hwloc_const_nodeset_t	9
			22.2.2.3	hwloc_cpuset_t	9
			22.2.2.4	hwloc_nodeset_t	9
	22.3	Object	Types		1
		22.3.1	Define Do	ocumentation	1
			22.3.1.1	HWLOC_TYPE_UNORDERED	1
		22.3.2	Typedef [	Documentation	1
			22.3.2.1	hwloc_obj_bridge_type_t10	12
			22.3.2.2	hwloc_obj_cache_type_t	12
			22.3.2.3	hwloc_obj_osdev_type_t	12
		22.3.3	Enumera	tion Type Documentation	12
			22.3.3.1	hwloc_obj_bridge_type_e	12
			22.3.3.2	hwloc_obj_cache_type_e10	12
			22.3.3.3	hwloc_obj_osdev_type_e10	12
			22.3.3.4	hwloc_obj_type_t10	13
		22.3.4	Function	Documentation	15
			22.3.4.1	hwloc_compare_types	15
	22.4	Object	Structure	and Attributes	16
		22.4.1	Typedef [	Documentation	16
			22.4.1.1	hwloc_obj_t	16
	22.5	Topolog	gy Creation	n and Destruction	7

CONTENTS vii

22.	.5.1	Typedef D	Occumentation
		22.5.1.1	$hwloc\_topology\_t  .  .  .  .  .  .  .  .  .  $
22.	.5.2	Function I	Documentation
		22.5.2.1	hwloc_topology_abi_check
		22.5.2.2	hwloc_topology_check
		22.5.2.3	hwloc_topology_destroy
		22.5.2.4	hwloc_topology_dup
		22.5.2.5	hwloc_topology_init
		22.5.2.6	hwloc_topology_load
22.6 Ob	ject l	evels, dep	ths and types
22.	.6.1	Detailed [	Description
22.	.6.2	Enumerat	ion Type Documentation
		22.6.2.1	hwloc_get_type_depth_e110
22.	.6.3	Function I	Documentation
		22.6.3.1	hwloc_get_depth_type
		22.6.3.2	hwloc_get_memory_parents_depth
		22.6.3.3	$hwloc\_get\_nbobjs\_by\_depth \dots \dots$
		22.6.3.4	hwloc_get_nbobjs_by_type
		22.6.3.5	hwloc_get_next_obj_by_depth
		22.6.3.6	hwloc_get_next_obj_by_type
		22.6.3.7	hwloc_get_obj_by_depth
		22.6.3.8	hwloc_get_obj_by_type
		22.6.3.9	hwloc_get_root_obj112
		22.6.3.10	hwloc_get_type_depth
		22.6.3.11	hwloc_get_type_or_above_depth
		22.6.3.12	hwloc_get_type_or_below_depth
		22.6.3.13	hwloc_topology_get_depth
22.7 Co	nvert	ting betwe	en Object Types and Attributes, and Strings 115
22.	.7.1	Function I	Documentation
		22.7.1.1	hwloc_obj_attr_snprintf
		22.7.1.2	hwloc_obj_type_snprintf
		22.7.1.3	hwloc_obj_type_string
		22.7.1.4	hwloc_type_sscanf
		22.7.1.5	hwloc_type_sscanf_as_depth

viii CONTENTS

22.8 C	onsult	ing and A	dding Key-Value Info Attributes	8
2	2.8.1	Function	Documentation	8
		22.8.1.1	hwloc_obj_add_info	8
		22.8.1.2	hwloc_obj_get_info_by_name	8
22.9 C	PU bir	nding		9
2	2.9.1	Detailed I	Description	9
2	2.9.2	Enumerat	tion Type Documentation	0
		22.9.2.1	$hwloc\_cpubind\_flags\_t \dots \dots$	0:
2	2.9.3	Function	Documentation	1:1
		22.9.3.1	hwloc_get_cpubind	1:1
		22.9.3.2	hwloc_get_last_cpu_location	1:1
		22.9.3.3	hwloc_get_proc_cpubind	1
		22.9.3.4	hwloc_get_proc_last_cpu_location	2
		22.9.3.5	hwloc_get_thread_cpubind	2
		22.9.3.6	hwloc_set_cpubind	2
		22.9.3.7	hwloc_set_proc_cpubind	3
		22.9.3.8	hwloc_set_thread_cpubind	3
22.10N	<b>1</b> emory	/ binding		4
2	2.10.1	Detailed I	Description	4
2	2.10.2	Enumerat	tion Type Documentation	5
		22.10.2.1	hwloc_membind_flags_t	:5
		22.10.2.2	hwloc_membind_policy_t	6
2	2.10.3	Function	Documentation	7
		22.10.3.1	hwloc_alloc	7
		22.10.3.2	hwloc_alloc_membind	7
		22.10.3.3	hwloc_alloc_membind_policy	8
		22.10.3.4	hwloc_free	8
		22.10.3.5	hwloc_get_area_membind	8
		22.10.3.6	hwloc_get_area_memlocation	9
		22.10.3.7	hwloc_get_membind	9
		22.10.3.8	hwloc_get_proc_membind	0
		22.10.3.9	hwloc_set_area_membind	1
		22.10.3.1	Ohwloc_set_membind	1
		22.10.3.1	1hwloc_set_proc_membind	1

CONTENTS ix

22.11 Changing the Source of Topology Discovery
22.11.1 Detailed Description
22.11.2 Enumeration Type Documentation
22.11.2.1 hwloc_topology_components_flag_e 133
22.11.3 Function Documentation
22.11.3.1 hwloc_topology_set_components
22.11.3.2 hwloc_topology_set_pid
22.11.3.3 hwloc_topology_set_synthetic
22.11.3.4 hwloc_topology_set_xml
22.11.3.5 hwloc_topology_set_xmlbuffer
22.12Topology Detection Configuration and Query
22.12.1 Detailed Description
22.12.2 Enumeration Type Documentation
22.12.2.1 hwloc_topology_flags_e
22.12.2.2 hwloc_type_filter_e
22.12.3 Function Documentation
22.12.3.1 hwloc_topology_get_flags
22.12.3.2 hwloc_topology_get_support
22.12.3.3 hwloc_topology_get_type_filter
22.12.3.4 hwloc_topology_get_userdata
22.12.3.5 hwloc_topology_is_thissystem
22.12.3.6 hwloc_topology_set_all_types_filter
22.12.3.7 hwloc_topology_set_cache_types_filter 141
22.12.3.8 hwloc_topology_set_flags
22.12.3.9 hwloc_topology_set_icache_types_filter 141
22.12.3.10hwloc_topology_set_io_types_filter
22.12.3.11hwloc_topology_set_type_filter
22.12.3.12hwloc_topology_set_userdata
22.13Modifying a loaded Topology
22.13.1 Enumeration Type Documentation
22.13.1.1 hwloc_allow_flags_e
22.13.1.2 hwloc_restrict_flags_e
22.13.2 Function Documentation
22.13.2.1 hwloc obj add other obj sets 144

x CONTENTS

22.13.2.2 hwloc_topology_alloc_group_object 144
22.13.2.3 hwloc_topology_allow
22.13.2.4 hwloc_topology_insert_group_object 145
22.13.2.5 hwloc_topology_insert_misc_object 146
22.13.2.6 hwloc_topology_restrict
22.14Finding Objects inside a CPU set
22.14.1 Function Documentation
22.14.1.1 hwloc_get_first_largest_obj_inside_cpuset 148
22.14.1.2 hwloc_get_largest_objs_inside_cpuset 148
22.14.1.3 hwloc_get_nbobjs_inside_cpuset_by_depth 149
22.14.1.4 hwloc_get_nbobjs_inside_cpuset_by_type 149
22.14.1.5 hwloc_get_next_obj_inside_cpuset_by_depth 149
22.14.1.6 hwloc_get_next_obj_inside_cpuset_by_type 150
22.14.1.7 hwloc_get_obj_index_inside_cpuset
22.14.1.8 hwloc_get_obj_inside_cpuset_by_depth 150
22.14.1.9 hwloc_get_obj_inside_cpuset_by_type 151
22.15Finding Objects covering at least CPU set
22.15.1 Function Documentation
22.15.1.1 hwloc_get_child_covering_cpuset
22.15.1.2 hwloc_get_next_obj_covering_cpuset_by_depth 152
22.15.1.3 hwloc_get_next_obj_covering_cpuset_by_type 153
22.15.1.4 hwloc_get_obj_covering_cpuset
22.16Looking at Ancestor and Child Objects
22.16.1 Detailed Description
22.16.2 Function Documentation
22.16.2.1 hwloc_get_ancestor_obj_by_depth
22.16.2.2 hwloc_get_ancestor_obj_by_type
22.16.2.3 hwloc_get_common_ancestor_obj
22.16.2.4 hwloc_get_next_child
22.16.2.5 hwloc_obj_is_in_subtree
22.17 Kinds of object Type
22.17.1 Detailed Description
22.17.2 Function Documentation
22.17.2.1 hwloc_obj_type_is_cache

CONTENTS xi

22.17.2.2 hwloc_obj_type_is_dcache	 . 156
22.17.2.3 hwloc_obj_type_is_icache	 . 156
22.17.2.4 hwloc_obj_type_is_io	 . 157
22.17.2.5 hwloc_obj_type_is_memory	 . 157
22.17.2.6 hwloc_obj_type_is_normal	 . 157
22.18Looking at Cache Objects	 . 158
22.18.1 Function Documentation	 . 158
22.18.1.1 hwloc_get_cache_covering_cpuset	 . 158
22.18.1.2 hwloc_get_cache_type_depth	 . 158
22.18.1.3 hwloc_get_shared_cache_covering_obj	 . 159
22.19 Finding objects, miscellaneous helpers	 . 160
22.19.1 Detailed Description	 . 160
22.19.2 Function Documentation	 . 160
22.19.2.1 hwloc_bitmap_singlify_per_core	 . 160
22.19.2.2 hwloc_get_closest_objs	 . 160
22.19.2.3 hwloc_get_numanode_obj_by_os_index	 . 161
22.19.2.4 hwloc_get_obj_below_array_by_type	 . 161
22.19.2.5 hwloc_get_obj_below_by_type	 . 161
22.19.2.6 hwloc_get_pu_obj_by_os_index	 . 162
22.20 Distributing items over a topology	 . 163
22.20.1 Enumeration Type Documentation	 . 163
22.20.1.1 hwloc_distrib_flags_e	 . 163
22.20.2 Function Documentation	 . 163
22.20.2.1 hwloc_distrib	 . 163
22.21 CPU and node sets of entire topologies	 . 165
22.21.1 Function Documentation	 . 165
22.21.1.1 hwloc_topology_get_allowed_cpuset	 . 165
22.21.1.2 hwloc_topology_get_allowed_nodeset	 . 165
22.21.1.3 hwloc_topology_get_complete_cpuset	 . 166
22.21.1.4 hwloc_topology_get_complete_nodeset	 . 166
22.21.1.5 hwloc_topology_get_topology_cpuset	 . 167
22.21.1.6 hwloc_topology_get_topology_nodeset	 . 167
22.22Converting between CPU sets and node sets	 . 168
22.22.1 Function Documentation	 . 168

xii CONTENTS

22.22.1.1 hwloc_cpuset_from_nodeset
22.22.1.2 hwloc_cpuset_to_nodeset
22.23 Finding I/O objects
22.23.1 Function Documentation
22.23.1.1 hwloc_bridge_covers_pcibus 169
22.23.1.2 hwloc_get_next_bridge
22.23.1.3 hwloc_get_next_osdev
22.23.1.4 hwloc_get_next_pcidev
22.23.1.5 hwloc_get_non_io_ancestor_obj 170
22.23.1.6 hwloc_get_pcidev_by_busid
22.23.1.7 hwloc_get_pcidev_by_busidstring 170
22.24The bitmap API
22.24.1 Detailed Description
22.24.2 Define Documentation
22.24.2.1 hwloc_bitmap_foreach_begin
22.24.2.2 hwloc_bitmap_foreach_end
22.24.3 Typedef Documentation
22.24.3.1 hwloc_bitmap_t
22.24.3.2 hwloc_const_bitmap_t
22.24.4 Function Documentation
22.24.4.1 hwloc_bitmap_allbut
22.24.4.2 hwloc_bitmap_alloc
22.24.4.3 hwloc_bitmap_alloc_full
22.24.4.4 hwloc_bitmap_and
22.24.4.5 hwloc_bitmap_andnot
22.24.4.6 hwloc_bitmap_asprintf
22.24.4.7 hwloc_bitmap_clr
22.24.4.8 hwloc_bitmap_clr_range
22.24.4.9 hwloc_bitmap_compare
22.24.4.10hwloc_bitmap_compare_first
22.24.4.11hwloc_bitmap_copy
22.24.4.12hwloc_bitmap_dup
22.24.4.13hwloc_bitmap_fill
22.24.4.14hwloc_bitmap_first

CONTENTS xiii

22.24.4.15hwloc_bitmap_first_unset
22.24.4.16hwloc_bitmap_free
22.24.4.17hwloc_bitmap_from_ith_ulong
22.24.4.18hwloc_bitmap_from_ulong
22.24.4.19hwloc_bitmap_from_ulongs
22.24.4.20hwloc_bitmap_intersects
22.24.4.21hwloc_bitmap_isequal
22.24.4.22hwloc_bitmap_isfull
22.24.4.23hwloc_bitmap_isincluded
22.24.4.24hwloc_bitmap_isset
22.24.4.25hwloc_bitmap_iszero
22.24.4.26hwloc_bitmap_last
22.24.4.27hwloc_bitmap_last_unset
22.24.4.28hwloc_bitmap_list_asprintf
22.24.4.29hwloc_bitmap_list_snprintf
22.24.4.30hwloc_bitmap_list_sscanf
22.24.4.31hwloc_bitmap_next
22.24.4.32hwloc_bitmap_next_unset
22.24.4.33hwloc_bitmap_not
22.24.4.34hwloc_bitmap_nr_ulongs
22.24.4.35hwloc_bitmap_only
22.24.4.36hwloc_bitmap_or
22.24.4.37hwloc_bitmap_set
22.24.4.38hwloc_bitmap_set_ith_ulong
22.24.4.39hwloc_bitmap_set_range
22.24.4.40hwloc_bitmap_singlify
22.24.4.41hwloc_bitmap_snprintf
22.24.4.42hwloc_bitmap_sscanf
22.24.4.43hwloc_bitmap_taskset_asprintf
22.24.4.44hwloc_bitmap_taskset_snprintf
22.24.4.45hwloc_bitmap_taskset_sscanf
22.24.4.46hwloc_bitmap_to_ith_ulong
22.24.4.47hwloc_bitmap_to_ulong
22.24.4.48hwloc_bitmap_to_ulongs

xiv CONTENTS

22.24.4.49hwloc_bitmap_weight
22.24.4.50hwloc_bitmap_xor
22.24.4.51hwloc_bitmap_zero
22.25 Exporting Topologies to XML
22.25.1 Enumeration Type Documentation
22.25.1.1 hwloc_topology_export_xml_flags_e184
22.25.2 Function Documentation
22.25.2.1 hwloc_export_obj_userdata
22.25.2.2 hwloc_export_obj_userdata_base64 185
22.25.2.3 hwloc_free_xmlbuffer
22.25.2.4 hwloc_topology_export_xml
22.25.2.5 hwloc_topology_export_xmlbuffer 186
22.25.2.6 hwloc_topology_set_userdata_export_callback 186
22.25.2.7 hwloc_topology_set_userdata_import_callback 187
22.26 Exporting Topologies to Synthetic
22.26.1 Enumeration Type Documentation
22.26.1.1 hwloc_topology_export_synthetic_flags_e 188
22.26.2 Function Documentation
22.26.2.1 hwloc_topology_export_synthetic 189
22.27 Retrieve distances between objects
22.27.1 Enumeration Type Documentation
22.27.1.1 hwloc_distances_kind_e
22.27.2 Function Documentation
22.27.2.1 hwloc_distances_get
22.27.2.2 hwloc_distances_get_by_depth 191
22.27.2.3 hwloc_distances_get_by_name
22.27.2.4 hwloc_distances_get_by_type
22.27.2.5 hwloc_distances_get_name
22.27.2.6 hwloc_distances_release
22.28 Helpers for consulting distance matrices
22.28.1 Function Documentation
22.28.1.1 hwloc_distances_obj_index
22.28.1.2 hwloc_distances_obj_pair_values 193
22.29 Add or remove distances between objects

CONTENTS xv

22.29.1 Enumeration Type Documentation
22.29.1.1 hwloc_distances_add_flag_e19
22.29.2 Function Documentation
22.29.2.1 hwloc_distances_add
22.29.2.2 hwloc_distances_release_remove 19
22.29.2.3 hwloc_distances_remove
22.29.2.4 hwloc_distances_remove_by_depth 19
22.29.2.5 hwloc_distances_remove_by_type 19
22.30Linux-specific helpers
22.30.1 Detailed Description
22.30.2 Function Documentation
22.30.2.1 hwloc_linux_get_tid_cpubind 19
22.30.2.2 hwloc_linux_get_tid_last_cpu_location 19
22.30.2.3 hwloc_linux_read_path_as_cpumask 19
22.30.2.4 hwloc_linux_set_tid_cpubind
22.31 Interoperability with Linux libnuma unsigned long masks 196
22.31.1 Detailed Description
22.31.2 Function Documentation
22.31.2.1 hwloc_cpuset_from_linux_libnuma_ulongs 19
22.31.2.2 hwloc_cpuset_to_linux_libnuma_ulongs 196
22.31.2.3 hwloc_nodeset_from_linux_libnuma_ulongs 19
22.31.2.4 hwloc_nodeset_to_linux_libnuma_ulongs 198
22.32Interoperability with Linux libnuma bitmask
22.32.1 Detailed Description
22.32.2 Function Documentation
22.32.2.1 hwloc_cpuset_from_linux_libnuma_bitmask 20
22.32.2.2 hwloc_cpuset_to_linux_libnuma_bitmask 20
22.32.2.3 hwloc_nodeset_from_linux_libnuma_bitmask 20
22.32.2.4 hwloc_nodeset_to_linux_libnuma_bitmask 20
22.33Interoperability with glibc sched affinity
22.33.1 Detailed Description
22.33.2 Function Documentation
22.33.2.1 hwloc_cpuset_from_glibc_sched_affinity 20
22.33.2.2 hwloc_cpuset_to_glibc_sched_affinity 20

xvi CONTENTS

22.34Interoperability with OpenCL
22.34.1 Detailed Description
22.34.2 Function Documentation
22.34.2.1 hwloc_opencl_get_device_cpuset 203
22.34.2.2 hwloc_opencl_get_device_osdev 203
22.34.2.3 hwloc_opencl_get_device_osdev_by_index 204
22.34.2.4 hwloc_opencl_get_device_pci_busid 204
22.35 Interoperability with the CUDA Driver API
22.35.1 Detailed Description
22.35.2 Function Documentation
22.35.2.1 hwloc_cuda_get_device_cpuset 205
22.35.2.2 hwloc_cuda_get_device_osdev 205
22.35.2.3 hwloc_cuda_get_device_osdev_by_index 206
22.35.2.4 hwloc_cuda_get_device_pci_ids 206
22.35.2.5 hwloc_cuda_get_device_pcidev 206
22.36Interoperability with the CUDA Runtime API
22.36.1 Detailed Description
22.36.2 Function Documentation
22.36.2.1 hwloc_cudart_get_device_cpuset 207
22.36.2.2 hwloc_cudart_get_device_osdev_by_index 207
22.36.2.3 hwloc_cudart_get_device_pci_ids 208
22.36.2.4 hwloc_cudart_get_device_pcidev 208
22.37 Interoperability with the NVIDIA Management Library 209
22.37.1 Detailed Description
22.37.2 Function Documentation
22.37.2.1 hwloc_nvml_get_device_cpuset 209
22.37.2.2 hwloc_nvml_get_device_osdev 209
22.37.2.3 hwloc_nvml_get_device_osdev_by_index 210
22.38 Interoperability with OpenGL displays
22.38.1 Detailed Description
22.38.2 Function Documentation
22.38.2.1 hwloc_gl_get_display_by_osdev
22.38.2.2 hwloc_gl_get_display_osdev_by_name 211
22.38.2.3 hwloc_gl_get_display_osdev_by_port_device 212

22.39Interoperability with OpenFabrics
22.39.1 Detailed Description
22.39.2 Function Documentation
22.39.2.1 hwloc_ibv_get_device_cpuset 213
22.39.2.2 hwloc_ibv_get_device_osdev 213
22.39.2.3 hwloc_ibv_get_device_osdev_by_name 214
22.40 Topology differences
22.40.1 Detailed Description
22.40.2 Typedef Documentation
22.40.2.1 hwloc_topology_diff_obj_attr_type_t 216
22.40.2.2 hwloc_topology_diff_t
22.40.2.3 hwloc_topology_diff_type_t
22.40.3 Enumeration Type Documentation
22.40.3.1 hwloc_topology_diff_apply_flags_e 216
22.40.3.2 hwloc_topology_diff_obj_attr_type_e 217
22.40.3.3 hwloc_topology_diff_type_e 217
22.40.4 Function Documentation
22.40.4.1 hwloc_topology_diff_apply
22.40.4.2 hwloc_topology_diff_build
22.40.4.3 hwloc_topology_diff_destroy
22.40.4.4 hwloc_topology_diff_export_xml 218
22.40.4.5 hwloc_topology_diff_export_xmlbuffer 219
22.40.4.6 hwloc_topology_diff_load_xml 219
22.40.4.7 hwloc_topology_diff_load_xmlbuffer 219
22.41 Sharing topologies between processes
22.41.1 Detailed Description
22.41.2 Function Documentation
22.41.2.1 hwloc_shmem_topology_adopt 220
22.41.2.2 hwloc_shmem_topology_get_length 221
22.41.2.3 hwloc_shmem_topology_write 221
22.42Components and Plugins: Discovery components
22.43Components and Plugins: Discovery backends
22.43.1 Typedef Documentation
22.43.1.1 hwloc_disc_phase_t

xviii CONTENTS

22.43.2 Enumeration Type Documentation
22.43.2.1 hwloc_disc_phase_e
22.43.2.2 hwloc_disc_status_flag_e
22.43.3 Function Documentation
22.43.3.1 hwloc_backend_alloc
22.43.3.2 hwloc_backend_enable
22.44Components and Plugins: Generic components
22.44.1 Typedef Documentation
22.44.1.1 hwloc_component_type_t
22.44.2 Enumeration Type Documentation
22.44.2.1 hwloc_component_type_e
22.45Components and Plugins: Core functions to be used by components 22
22.45.1 Typedef Documentation
22.45.1.1 hwloc_report_error_t
22.45.2 Function Documentation
22.45.2.1 hwlocinsert_object_by_cpuset
22.45.2.2 hwloc_alloc_setup_object
22.45.2.3 hwloc_hide_errors
22.45.2.4 hwloc_insert_object_by_cpuset
22.45.2.5 hwloc_insert_object_by_parent
22.45.2.6 hwloc_obj_add_children_sets
22.45.2.7 hwloc_plugin_check_namespace
22.45.2.8 hwloc_report_os_error
22.45.2.9 hwloc_topology_reconnect
22.46Components and Plugins: Filtering objects
22.46.1 Function Documentation
22.46.1.1 hwloc_filter_check_keep_object
22.46.1.2 hwloc_filter_check_keep_object_type 23
22.46.1.3 hwloc_filter_check_osdev_subtype_important 23
22.46.1.4 hwloc_filter_check_pcidev_subtype_important 23.
22.47Components and Plugins: helpers for PCI discovery
22.47.1 Function Documentation
22.47.1.1 hwloc_pcidisc_check_bridge_type
22.47.1.2 hwloc_pcidisc_find_bridge_buses

CONTENTS xix

		22.47.1.3	hwloc_pcidisc_find_cap	233
		22.47.1.4	hwloc_pcidisc_find_linkspeed	234
		22.47.1.5	hwloc_pcidisc_tree_attach	234
		22.47.1.6	hwloc_pcidisc_tree_insert_by_busid	234
22.48	3Compo	nents and	Plugins: finding PCI objects during other discoveries .	235
	22.48.1	Function	Documentation	235
		22.48.1.1	hwloc_pci_find_parent_by_busid	235
22.49	Netloc	API		236
	22.49.1	Enumerat	tion Type Documentation	236
		22.49.1.1	anonymous enum	236
		_		
				237
23.1				
			•	
	23.1.2			
		23.1.2.2		
		23.1.2.3		
		23.1.2.4	get_pci_busid_cpuset	238
		23.1.2.5	is_thissystem	238
		23.1.2.6	phases	238
		23.1.2.7	private_data	238
23.2	hwloc_	obj_attr_u:	::hwloc_bridge_attr_s Struct Reference	239
	23.2.1	Detailed I	Description	239
	23.2.2	Field Doc	umentation	239
		23.2.2.1	depth	239
		23.2.2.2	domain	239
		23.2.2.3	downstream	239
		23.2.2.4	downstream_type	239
		23.2.2.5	pci	239
		23.2.2.6	pci	239
		23.2.2.7	secondary_bus	239
		23.2.2.8	subordinate_bus	239
		23.2.2.9	upstream	240
	22.49 <b>Data</b> 23.1	22.48.1  22.49 Netloc	22.47.1.4 22.47.1.5 22.47.1.6 22.47.1.6 22.48.1 Function 22.48.1.1 22.49 Netloc API 22.49.1 Enumerate 22.49.1.1  Data Structure Docume 23.1 hwloc_backend Second S	23.1.2.2 discover 23.1.2.3 flags 23.1.2.4 get_pci_busid_cpuset 23.1.2.5 is_thissystem 23.1.2.6 phases 23.1.2.7 private_data  23.2 hwloc_obj_attr_u::hwloc_bridge_attr_s Struct Reference 23.2.1 Detailed Description 23.2.2 Field Documentation 23.2.2.1 depth 23.2.2.2 domain 23.2.2.3 downstream 23.2.2.4 downstream 23.2.2.4 downstream_type 23.2.2.5 pci 23.2.2.6 pci 23.2.2.7 secondary_bus 23.2.2.8 subordinate_bus

xx CONTENTS

		23.2.2.10	upstream_type
23.3	hwloc_	obj_attr_u	::hwloc_cache_attr_s Struct Reference 240
	23.3.1	Detailed I	Description
	23.3.2	Field Doo	umentation
		23.3.2.1	associativity
		23.3.2.2	depth
		23.3.2.3	linesize
		23.3.2.4	size
		23.3.2.5	type
23.4	hwloc_	cl_device_	topology_amd Union Reference
	23.4.1	Field Doo	umentation
		23.4.1.1	bus
		23.4.1.2	data
		23.4.1.3	device
		23.4.1.4	function
		23.4.1.5	pcie
		23.4.1.6	raw
		23.4.1.7	type
		23.4.1.8	unused
23.5	hwloc_	componen	t Struct Reference
	23.5.1	Detailed I	Description
	23.5.2	Field Doo	umentation
		23.5.2.1	abi
		23.5.2.2	data
		23.5.2.3	finalize
		23.5.2.4	flags
		23.5.2.5	init
		23.5.2.6	type
23.6	hwloc_	disc_comp	oonent Struct Reference
	23.6.1	Detailed I	Description
	23.6.2	Field Doo	umentation
		23.6.2.1	enabled_by_default
		23.6.2.2	excluded_phases
		23.6.2.3	instantiate

CONTENTS xxi

	23.6.2.4	name	
	23.6.2.5	phases	
	23.6.2.6	priority	
23.7 hwloc_	_disc_statu	s Struct Reference	
23.7.1	Detailed	Description	
23.7.2	Field Doo	cumentation	
	23.7.2.1	excluded_phases	
	23.7.2.2	flags	
	23.7.2.3	phase	
23.8 hwloc_	_distances_	s Struct Reference	
23.8.1	Detailed	Description	
23.8.2	Field Doo	cumentation	
	23.8.2.1	kind	
	23.8.2.2	nbobjs	
	23.8.2.3	objs	
	23.8.2.4	values	
23.9 hwloc_	obj_attr_u	::hwloc_group_attr_s Struct Reference 247	
23.9.1	Detailed	Description	
23.9.2	Field Doo	cumentation	
	23.9.2.1	depth	
	23.9.2.2	dont_merge	
	23.9.2.3	kind	
	23.9.2.4	subkind	
23.10hwloc_	info_s Stru	uct Reference	
23.10.	1 Detailed	Description	
23.10.2	2 Field Doo	cumentation	
	23.10.2.1	name	
	23.10.2.2	! value	
	- ,	::hwloc_numanode_attr_s::hwloc_memory_page ference	
23.11.	1 Detailed	Description	
23.11.2	2 Field Doo	cumentation	
	23.11.2.1	count	
	23.11.2.2	size	

xxii CONTENTS

23.12hwloc_obj_attr_u::hwloc_numanode_attr_s Struct Reference 249
23.12.1 Detailed Description
23.12.2 Field Documentation
23.12.2.1 local_memory
23.12.2.2 page_types
23.12.2.3 page_types_len
23.13hwloc_obj Struct Reference
23.13.1 Detailed Description
23.13.2 Field Documentation
23.13.2.1 arity
23.13.2.2 attr
23.13.2.3 children
23.13.2.4 complete_cpuset
23.13.2.5 complete_nodeset
23.13.2.6 cpuset
23.13.2.7 depth
23.13.2.8 first_child
23.13.2.9 gp_index
23.13.2.1ünfos
23.13.2.11infos_count
23.13.2.12o_arity
23.13.2.13o_first_child
23.13.2.14ast_child
23.13.2.15logical_index
23.13.2.16memory_arity
23.13.2.17memory_first_child
23.13.2.18misc_arity
23.13.2.19misc_first_child
23.13.2.20name
23.13.2.21next_cousin
23.13.2.22next_sibling
23.13.2.23nodeset
23.13.2.24os_index
23.13.2.25parent

CONTENTS	xxiii

23.13.2.26prev	_cousin
23.13.2.27prev	_sibling
23.13.2.2&ibli	ng_rank
23.13.2.2%subt	ype
23.13.2.30sym	metric_subtree
23.13.2.31total	_memory
23.13.2.32type	
23.13.2.33user	data
23.14hwloc_obj_attr_u Unio	n Reference
23.14.1 Detailed Descri	ription
23.14.2 Field Documer	ntation
23.14.2.1 brid	ge
23.14.2.2 cach	ne
23.14.2.3 grou	p
23.14.2.4 num	anode
23.14.2.5 osde	ev
23.14.2.6 pcid	ev
23.15hwloc_obj_attr_u::hwlo	oc_osdev_attr_s Struct Reference
23.15.1 Detailed Descri	ription
23.15.2 Field Documer	ntation
23.15.2.1 type	
23.16hwloc_obj_attr_u::hwlo	oc_pcidev_attr_s Struct Reference
23.16.1 Detailed Descri	ription
23.16.2 Field Documer	ntation
23.16.2.1 bus	
23.16.2.2 clas	s_id
23.16.2.3 dev	
23.16.2.4 devi	ce_id
23.16.2.5 dom	ain
23.16.2.6 fund	
23.16.2.7 links	peed
23.16.2.8 revis	sion
23.16.2.9 subo	device_id
23.16.2.10subv	vendor_id

xxiv CONTENTS

	23.16.2.11vendor_id	59
23.	17hwloc_topology_cpubind_support Struct Reference	59
	23.17.1 Detailed Description	60
	23.17.2 Field Documentation	60
	23.17.2.1 get_proc_cpubind	60
	23.17.2.2 get_proc_last_cpu_location	60
	23.17.2.3 get_thisproc_cpubind	60
	23.17.2.4 get_thisproc_last_cpu_location	60
	23.17.2.5 get_thisthread_cpubind	60
	23.17.2.6 get_thisthread_last_cpu_location	60
	23.17.2.7 get_thread_cpubind	60
	23.17.2.8 set_proc_cpubind	60
	23.17.2.9 set_thisproc_cpubind	61
	23.17.2.10set_thisthread_cpubind	61
	23.17.2.11set_thread_cpubind	61
23.	18hwloc_topology_diff_u::hwloc_topology_diff_generic_s Struct Reference 20	61
	23.18.1 Field Documentation	61
	23.18.1.1 next	61
	23.18.1.2 type	61
23.	19hwloc_topology_diff_obj_attr_u::hwloc_topology_diff_obj_attr_generic- _s Struct Reference	61
	23.19.1 Field Documentation	62
	23.19.1.1 type	62
23.2	20hwloc_topology_diff_u::hwloc_topology_diff_obj_attr_s	62
	23.20.1 Field Documentation	62
	23.20.1.1 diff	62
	23.20.1.2 next	62
	23.20.1.3 obj_depth	62
	23.20.1.4 obj_index	62
	23.20.1.5 type	62
23.2	21 hwloc_topology_diff_obj_attr_u::hwloc_topology_diff_obj_attr_string_s Struct Reference	63
	23.21.1 Detailed Description	63
	23.21.2 Field Documentation	63

CONTENTS	XX

23.21.2.1 name	263
23.21.2.2 newvalue	263
23.21.2.3 oldvalue	263
23.21.2.4 type	263
23.22hwloc_topology_diff_obj_attr_u Union Reference	263
23.22.1 Detailed Description	264
23.22.2 Field Documentation	264
23.22.2.1 generic	264
23.22.2.2 string	264
23.22.2.3 uint64	264
23.23hwloc_topology_diff_obj_attr_u::hwloc_topology_diff_obj_attr_uint64_s Struct Reference	264
23.23.1 Detailed Description	265
23.23.2 Field Documentation	
23.23.2.1 index	265
23.23.2.2 newvalue	265
23.23.2.3 oldvalue	265
23.23.2.4 type	265
23.24hwloc_topology_diff_u::hwloc_topology_diff_too_complex_s	065
23.24.1 Field Documentation	
23.24.1 r leid Documentation	
23.24.1.2 obj depth	
23.24.1.3 obj_index	
23.24.1.4 type	
23.25hwloc_topology_diff_u Union Reference	
23.25.1 Detailed Description	
23.25.2 Field Documentation	
23.25.2.1 generic	
23.25.2.2 obj_attr	
23.25.2.3 too_complex	
23.26hwloc_topology_discovery_support Struct Reference	
23.26.1 Detailed Description	
23.26.2 Field Documentation	

xxvi CONTENTS

23.26.2.1 disallowed_numa
23.26.2.2 disallowed_pu
23.26.2.3 numa
23.26.2.4 numa_memory
23.26.2.5 pu
23.27hwloc_topology_membind_support Struct Reference
23.27.1 Detailed Description
23.27.2 Field Documentation
23.27.2.1 alloc_membind
23.27.2.2 bind_membind
23.27.2.3 firsttouch_membind
23.27.2.4 get_area_membind
23.27.2.5 get_area_memlocation
23.27.2.6 get_proc_membind
23.27.2.7 get_thisproc_membind
23.27.2.8 get_thisthread_membind
23.27.2.9 interleave_membind
23.27.2.10migrate_membind
23.27.2.11nexttouch_membind
23.27.2.12set_area_membind
23.27.2.13set_proc_membind
23.27.2.14set_thisproc_membind
23.27.2.15set_thisthread_membind
23.28hwloc_topology_support Struct Reference
23.28.1 Detailed Description
23.28.2 Field Documentation
23.28.2.1 cpubind
23.28.2.2 discovery
23.28.2.3 membind

### **Chapter 1**

# **Hardware Locality**

Portable abstraction of parallel architectures for high-performance computing

### 1.1 Introduction

The Hardware Locality (hwloc) software project aims at easing the process of discovering hardware resources in parallel architectures. It offers command-line tools and a C API for consulting these resources, their locality, attributes, and interconnection. hwloc primarily aims at helping high-performance computing (HPC) applications, but is also applicable to any project seeking to exploit code and/or data locality on modern computing platforms.

hwloc is actually made of two subprojects distributed together:

- The original hwloc project for describing the internals of computing nodes. It is described in details starting at section Hardware Locality (hwloc) Introduction.
- The network-oriented companion called netloc (Network Locality), described in details starting with section Network Locality (netloc).

Netloc may be disabled, but the original hwloc cannot. Both hwloc and netloc APIs are documented after these sections.

### 1.2 Installation

hwloc (http://www.open-mpi.org/projects/hwloc/) is available under the BSD license. It is hosted as a sub-project of the overall Open MPI project (http-://www.open-mpi.org/). Note that hwloc does not require any functionality from Open MPI -- it is a wholly separate (and much smaller!) project and code base. It just happens to be hosted as part of the overall Open MPI project.

#### 1.2.1 Basic Installation

Installation is the fairly common GNU-based process:

```
shell$ ./configure --prefix=...
shell$ make
shell$ make install
```

hwloc- and netloc-specific configure options and requirements are documented in sections hwloc Installation and Netloc Installation respectively.

Also note that if you install supplemental libraries in non-standard locations, hwloc's configure script may not be able to find them without some help. You may need to specify additional CPPFLAGS, LDFLAGS, or PKG\_CONFIG\_PATH values on the configure command line.

For example, if libpciaccess was installed into /opt/pciaccess, hwloc's configure script may not find it be default. Try adding PKG\_CONFIG\_PATH to the ./configure command line, like this:

```
./configure PKG_CONFIG_PATH=/opt/pciaccess/lib/pkgconfig ...
```

Running the "Istopo" tool is a good way to check as a graphical output whether hwloc properly detected the architecture of your node. Netloc command-line tools can be used to display the network topology interconnecting your nodes.

### 1.2.2 Installing from a Git clone

Additionally, the code can be directly cloned from Git:

```
shell$ git clone https://github.com/open-mpi/hwloc.git
shell$ cd hwloc
shell$ ./autogen.sh
```

Note that GNU Autoconf >=2.63, Automake >=1.11 and Libtool >=2.2.6 are required when building from a Git clone.

Nightly development snapshots are available on the web site, they can be configured and built without any need for Git or GNU Autotools.

### 1.3 Questions and Bugs

Bugs should be reported in the tracker (https://github.com/open-mpi/hwloc/issues). Opening a new issue automatically displays lots of hints about how to debug and report issues.

Questions may be sent to the users or developers mailing lists (http://www.-open-mpi.org/community/lists/hwloc.php).

There is also a #hwloc IRC channel on Freenode (irc.freenode.net).

### **Chapter 2**

## **Hardware Locality (hwloc) Introduction**

# Portable abstraction of hierarchical architectures for high-performance computing

See also Further Reading for links to more sections about hwloc concepts.

### 2.1 hwloc Summary

hwloc provides command line tools and a C API to obtain the hierarchical map of key computing elements within a node, such as: NUMA memory nodes, shared caches, processor packages, dies and cores, processing units (logical processors or "threads") and even I/O devices. hwloc also gathers various attributes such as cache and memory information, and is portable across a variety of different operating systems and platforms

hwloc primarily aims at helping high-performance computing (HPC) applications, but is also applicable to any project seeking to exploit code and/or data locality on modern computing platforms.

hwloc supports the following operating systems:

- Linux (including old kernels not having sysfs topology information, with knowledge of cpusets, ScaleMP vSMP support, etc.) on all supported hardware, including Intel Xeon Phi and NumaScale NumaConnect.
- Solaris (with support for processor sets and logical domains)
- AIX
- Darwin / OS X
- FreeBSD and its variants (such as kFreeBSD/GNU)
- NetBSD

- HP-UX
- · Microsoft Windows
- IBM BlueGene/Q Compute Node Kernel (CNK)

Since it uses standard Operating System information, hwloc's support is mostly independant from the processor type (x86, powerpc, ...) and just relies on the Operating System support. The main exception is BSD operating systems (NetBSD, FreeBSD, etc.) because they do not provide support topology information, hence hwloc uses an x86-only CPUID-based backend (which can be used for other OSes too, see the Components and plugins section).

To check whether hwloc works on a particular machine, just try to build it and run lstopo or lstopo-no-graphics. If some things do not look right (e.g. bogus or missing cache information), see Questions and Bugs.

hwloc only reports the number of processors on unsupported operating systems; no topology information is available.

For development and debugging purposes, hwloc also offers the ability to work on "fake" topologies:

- Symmetrical tree of resources generated from a list of level arities, see Synthetic topologies.
- Remote machine simulation through the gathering of topology as XML files, see Importing and exporting topologies from/to XML files.

hwloc can display the topology in a human-readable format, either in graphical mode (-X11), or by exporting in one of several different formats, including: plain text, PDF, PNG, and FIG (see Command-line Examples below). Note that some of the export formats require additional support libraries.

hwloc offers a programming interface for manipulating topologies and objects. It also brings a powerful CPU bitmap API that is used to describe topology objects location on physical/logical processors. See the Programming Interface below. It may also be used to binding applications onto certain cores or memory nodes. Several utility programs are also provided to ease command-line manipulation of topology objects, binding of processes, and so on.

Perl bindings are available from Bernd Kallies on CPAN.

Python bindings are available from Guy Streeter:

- Fedora RPM and tarball.
- git tree (html).

#### 2.2 hwloc Installation

The generic installation procedure for both hwloc and netloc is described in Installation.

The hwloc command-line tool "Istopo" produces human-readable topology maps, as mentioned above. It can also export maps to the "fig" file format. Support for PDF, Postscript, and PNG exporting is provided if the "Cairo" development package (usually cairo-devel or libcairo2-dev) can be found in "Istopo" when hwloc is configured and build.

The hwloc core may also benefit from the following development packages:

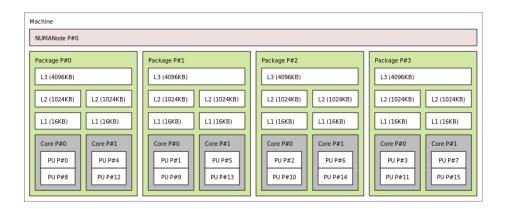
- libpciaccess for full I/O device discovery (libpciaccess-devel or libpciaccess-dev package). On Linux, PCI discovery may still be performed (without vendor/device names) even if libpciaccess cannot be used.
- · AMD or NVIDIA OpenCL implementations for OpenCL device discovery.
- · the NVIDIA CUDA Toolkit for CUDA device discovery.
- the NVIDIA Management Library (NVML) for NVML device discovery. It is included in CUDA since version 8.0. Older NVML releases were available within the NVIDIA GPU Deployment Kit from https://developer.nvidia.-com/gpu-deployment-kit.
- the NV-CONTROL X extension library (NVCtrl) for NVIDIA display discovery. The relevant development package is usually libXNVCtrl-devel or libxnvctrl-dev. It is also available within nvidia-settings from ftp-://download.nvidia.com/XFree86/nvidia-settings/ and https://github.com/NVIDIA/nvidia-settings/.
- libxml2 for full XML import/export support (otherwise, the internal minimalistic parser will only be able to import XML files that were exported by the same hwloc release). See Importing and exporting topologies from/to XML files for details. The relevant development package is usually libxml2-devel or libxml2-dev.
- libudev on Linux for easier discovery of OS device information (otherwise hwloc will try to manually parse udev raw files). The relevant development package is usually libudev-devel or libudev-dev.
- libtool's Itdl library for dynamic plugin loading if the native dlopen cannot be used. The relevant development package is usually libtool-ltdl-devel or libltdl-dev.

PCI and XML support may be statically built inside the main hwloc library, or as separate dynamically-loaded plugins (see the Components and plugins section).

Note that because of the possibility of GPL taint, the pciutils library libpci will not be used (remember that hwloc is BSD-licensed).

### 2.3 Command-line Examples

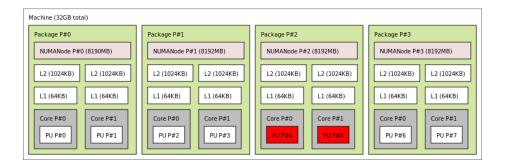
On a 4-package 2-core machine with hyper-threading, the lstopo tool may show the following graphical output:



Here's the equivalent output in textual form:

```
Machine
 NUMANode L#0 (P#0)
 Package L#0 + L3 L#0 (4096KB)
   L2 L#0 (1024KB) + L1 L#0 (16KB) + Core L#0
     PU L#0 (P#0)
     PU L#1 (P#8)
   L2 L#1 (1024KB) + L1 L#1 (16KB) + Core L#1
     PU L#2 (P#4)
     PU L#3 (P#12)
 Package L#1 + L3 L#1 (4096KB)
   L2 L#2 (1024KB) + L1 L#2 (16KB) + Core L#2
     PU L#4 (P#1)
     PU L#5 (P#9)
    L2 L#3 (1024KB) + L1 L#3 (16KB) + Core L#3
     PU L#6 (P#5)
     PU L#7 (P#13)
 Package L#2 + L3 L#2 (4096KB)
    L2 L#4 (1024KB) + L1 L#4 (16KB) + Core L#4
     PU L#8 (P#2)
     PU L#9 (P#10)
    L2 L#5 (1024KB) + L1 L#5 (16KB) + Core L#5
     PU L#10 (P#6)
     PU L#11 (P#14)
 Package L#3 + L3 L#3 (4096KB)
   L2 L#6 (1024KB) + L1 L#6 (16KB) + Core L#6
     PU L#12 (P#3)
     PU L#13 (P#11)
    L2 L#7 (1024KB) + L1 L#7 (16KB) + Core L#7
     PU L#14 (P#7)
     PU L#15 (P#15)
```

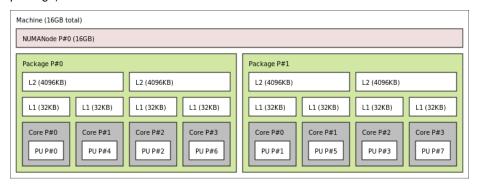
Note that there is also an equivalent output in XML that is meant for exporting/importing topologies but it is hardly readable to human-beings (see Importing and exporting topologies from/to XML files for details).



Here's the equivalent output in textual form:

```
Machine (32GB total)
  Package L#0
    NUMANode L#0 (P#0 8190MB)
    L2 L\#0 (1024KB) + L1 L\#0 (64KB) + Core L\#0 + PU L\#0 (P\#0)
    L2 L#1 (1024KB) + L1 L#1 (64KB) + Core L#1 + PU L#1 (P#1)
  Package L#1
    NUMANode L#1 (P#1 8192MB)
    L2 L#2 (1024KB) + L1 L#2 (64KB) + Core L#2 + PU L#2 (P#2)
    L2 L#3 (1024KB) + L1 L#3 (64KB) + Core L#3 + PU L#3 (P#3)
  Package L#2
    NUMANode L#2 (P#2 8192MB)
    L2 L#4 (1024KB) + L1 L#4 (64KB) + Core L#4 + PU L#4 (P#4)
    L2 L#5 (1024KB) + L1 L#5 (64KB) + Core L#5 + PU L#5 (P#5)
  Package L#3
    NUMANode L#3 (P#3 8192MB)
    L2 L#6 (1024KB) + L1 L#6 (64KB) + Core L#6 + PU L#6 (P#6)
L2 L#7 (1024KB) + L1 L#7 (64KB) + Core L#7 + PU L#7 (P#7)
```

On a 2-package quad-core Xeon (pre-Nehalem, with 2 dual-core dies into each package):



Here's the same output in textual form:

```
Machine (total 16GB)

NUMANode L#0 (P#0 16GB)

Package L#0

L2 L#0 (4096KB)

L1 L#0 (32KB) + Core L#0 + PU L#0 (P#0)

L1 L#1 (32KB) + Core L#1 + PU L#1 (P#4)
```

```
L2 L#1 (4096KB)

L1 L#2 (32KB) + Core L#2 + PU L#2 (P#2)

L1 L#3 (32KB) + Core L#3 + PU L#3 (P#6)

Package L#1

L2 L#2 (4096KB)

L1 L#4 (32KB) + Core L#4 + PU L#4 (P#1)

L1 L#5 (32KB) + Core L#5 + PU L#5 (P#5)

L2 L#3 (4096KB)

L1 L#6 (32KB) + Core L#6 + PU L#6 (P#3)

L1 L#7 (32KB) + Core L#7 + PU L#7 (P#7)
```

### 2.4 Programming Interface

The basic interface is available in hwloc.h. Some higher-level functions are available in hwloc/helper.h to reduce the need to manually manipulate objects and follow links between them. Documentation for all these is provided later in this document. - Developers may also want to look at hwloc/inlines.h which contains the actual inline code of some hwloc.h routines, and at this document, which provides good higher-level topology traversal examples.

To precisely define the vocabulary used by hwloc, a Terms and Definitions section is available and should probably be read first.

Each hwloc object contains a cpuset describing the list of processing units that it contains. These bitmaps may be used for CPU binding and Memory binding. hwloc offers an extensive bitmap manipulation interface in hwloc/bitmap.h.

Moreover, hwloc also comes with additional helpers for interoperability with several commonly used environments. See the Interoperability With Other Software section for details.

The complete API documentation is available in a full set of HTML pages, man pages, and self-contained PDF files (formatted for both both US letter and A4 formats) in the source tarball in doc/doxygen-doc/.

**NOTE:** If you are building the documentation from a Git clone, you will need to have Doxygen and pdflatex installed -- the documentation will be built during the normal "make" process. The documentation is installed during "make install" to \$prefix/share/doc/hwloc/ and your systems default man page tree (under \$prefix, of course).

### 2.4.1 Portability

Operating System have varying support for CPU and memory binding, e.g. while some Operating Systems provide interfaces for all kinds of CPU and memory bindings, some others provide only interfaces for a limited number of kinds of CPU and memory binding, and some do not provide any binding interface at all. Hwloc's binding functions would then simply return the ENOSYS error (Function not implemented), meaning that the underlying Operating System does not provide any interface for them. CPU binding and Memory binding provide more information on which hwloc binding functions should be preferred because interfaces for them are usually available on the supported Operating Systems.

Similarly, the ability of reporting topology information varies from one platform to another. As shown in Command-line Examples, hwloc can obtain information on a wide variety of hardware topologies. However, some platforms and/or operating system versions will only report a subset of this information. For example, on an PPC64-based system with 8 cores (each with 2 hardware threads) running a default 2.6.18-based kernel from RHEL 5.4, hwloc is only able to glean information about NUMA nodes and processor units (PUs). No information about caches, packages, or cores is available.

Here's the graphical output from Istopo on this platform when Simultaneous Multi-Threading (SMT) is enabled:



And here's the graphical output from Istopo on this platform when SMT is disabled:



Notice that hwloc only sees half the PUs when SMT is disabled. PU L#6, for example, seems to change location from NUMA node #0 to #1. In reality, no PUs "moved" -- they were simply re-numbered when hwloc only saw half as many (see also Logical index in Indexes and Sets). Hence, PU L#6 in the SMT-disabled picture probably corresponds to PU L#12 in the SMT-enabled picture.

This same "PUs have disappeared" effect can be seen on other platforms -- even platforms / OSs that provide much more information than the above PPC64 system. This is an unfortunate side-effect of how operating systems report information to hwloc.

Note that upgrading the Linux kernel on the same PPC64 system mentioned above to 2.6.34, hwloc is able to discover all the topology information. The following picture shows the entire topology layout when SMT is enabled:



Developers using the hwloc API or XML output for portable applications should therefore be extremely careful to not make any assumptions about the structure of data that is returned. For example, per the above reported PPC topology, it is not safe to assume that PUs will always be descendants of cores.

Additionally, future hardware may insert new topology elements that are not available in this version of hwloc. Long-lived applications that are meant to span multiple different

hardware platforms should also be careful about making structure assumptions. For example, a new element may someday exist between a core and a PU.

#### 2.4.2 API Example

The following small C example (available in the source tree as "doc/examples/hwlochello.c") prints the topology of the machine and performs some thread and memory binding. More examples are available in the doc/examples/ directory of the source tree.

```
/* Example hwloc API program.
 * See other examples under doc/examples/ in the source tree
 \star Copyright © 2009-2016 Inria. All rights reserved.
 * Copyright © 2009-2011 Université Bordeaux
 * Copyright © 2009-2010 Cisco Systems, Inc. All rights reserved.
 * See COPYING in top-level directory.
 * hwloc-hello.c
#include "hwloc.h"
#include <errno.h>
#include <stdio.h>
#include <string.h>
static void print_children(hwloc_topology_t topology, hwloc_obj_t obj,
                            int depth)
    char type[32], attr[1024];
   unsigned i;
   hwloc_obj_type_snprintf(type, sizeof(type), obj, 0);
printf("%*s%s", 2*depth, "", type);
    if (obj->os_index != (unsigned) -1)
      printf("#%u", obj->os_index);
   hwloc_obj_attr_snprintf(attr, sizeof(attr), obj, " ", 0);
    if (*attr)
     printf("(%s)", attr);
   printf("\n");
for (i = 0; i < obj->arity; i++) {
       print_children(topology, obj->children[i], depth + 1);
int main(void)
    int depth;
    unsigned i, n;
    unsigned long size;
    int levels:
    char string[128];
    int topodepth;
    hwloc_topology_t topology;
    hwloc_cpuset_t cpuset;
   hwloc_obj_t obj;
    /* Allocate and initialize topology object. */
    hwloc_topology_init(&topology);
    /\star ... Optionally, put detection configuration here to ignore
       some objects types, define a synthetic topology, etc..
       The default is to detect all the objects of the machine that
       the caller is allowed to access. See Configure Topology
```

```
Detection. */
/* Perform the topology detection. */
hwloc_topology_load(topology);
/\star Optionally, get some additional topology information
in case we need the topology depth later. */
topodepth = hwloc_topology_get_depth(topology);
/*********************
 * First example:
\star Walk the topology with an array style, from level 0 (always \star the system level) to the lowest level (always the proc level).
for (depth = 0; depth < topodepth; depth++) {</pre>
   printf("*** Objects at level %d\n", depth);
    for (i = 0; i < hwloc_get_nbobjs_by_depth(topology, depth);</pre>
        i++) {
       hwloc_obj_type_snprintf(string, sizeof(string),
                              hwloc_get_obj_by_depth(topology, depth, i),
  0);
       printf("Index %u: %s\n", i, string);
}
/**********************
* Second example:
 * Walk the topology with a tree style.
printf("*** Printing overall tree\n");
print_children(topology, hwloc_get_root_obj(topology), 0);
* Third example:
 * Print the number of packages.
 *******************
depth = hwloc_get_type_depth(topology, HWLOC_OBJ_PACKAGE);
if (depth == HWLOC_TYPE_DEPTH_UNKNOWN) {
   printf("*** The number of packages is unknown\n");
} else {
   printf("*** %u package(s)\n",
          hwloc_get_nbobjs_by_depth(topology, depth));
/*********************
* Fourth example:
 * Compute the amount of cache that the first logical processor
 * has above it.
 ****************************
levels = 0:
size = 0;
for (obj = hwloc_get_obj_by_type(topology, HWLOC_OBJ_PU, 0);
    obj;
    obj = obj->parent)
  if (hwloc_obj_type_is_cache(obj->type)) {
   levels++;
   size += obi->attr->cache.size;
printf("*** Logical processor 0 has %d caches totaling %luKB\n",
      levels, size / 1024);
/*******************
* Fifth example:
 * Bind to only one thread of the last core of the machine.
 \star First find out where cores are, or else smaller sets of CPUs if
 \star the OS doesn't have the notion of a "core".
         depth = hwloc_get_type_or_below_depth(topology, HWLOC_OBJ_CORE);
/* Get last core. */
obj = hwloc_get_obj_by_depth(topology, depth,
              hwloc_get_nbobjs_by_depth(topology, depth) - 1);
if (obj) {
```

```
/\star Get a copy of its cpuset that we may modify. \star/
    cpuset = hwloc_bitmap_dup(obj->cpuset);
    /\star Get only one logical processor (in case the core is
       SMT/hyper-threaded). */
    hwloc_bitmap_singlify(cpuset);
    /\star And try to bind ourself there. \star/
    if (hwloc_set_cpubind(topology, cpuset, 0)) {
        char *str;
        int error = errno;
        hwloc_bitmap_asprintf(&str, obj->cpuset);
printf("Couldn't bind to cpuset %s: %s\n", str, strerror(error));
        free(str);
    /* Free our cpuset copy */
    hwloc_bitmap_free(cpuset);
 * Sixth example:
 \star Allocate some memory on the last NUMA node, bind some existing
 \star memory to the last NUMA node.
 *************************
/* Get last node. There's always at least one. */
n = hwloc_get_nbobjs_by_type(topology, HWLOC_OBJ_NUMANODE);
obj = hwloc_get_obj_by_type(topology, HWLOC_OBJ_NUMANODE, n - 1);
size = 1024 * 1024;
hwloc_free(topology, m, size);
m = malloc(size);
hwloc_set_area_membind(topology, m, size, obj->nodeset,
                       HWLOC_MEMBIND_BIND, HWLOC_MEMBIND_BYNODESET);
free(m);
/* Destroy topology object. */
hwloc_topology_destroy(topology);
return 0;
```

hwloc provides a pkg-config executable to obtain relevant compiler and linker flags. For example, it can be used thusly to compile applications that utilize the hwloc library (assuming GNU Make):

On a machine 2 processor packages -- each package of which has two processing cores -- the output from running hwloc-hello could be something like the following:

```
shell$ ./hwloc-hello
*** Objects at level 0
Index 0: Machine
*** Objects at level 1
Index 0: Package#0
Index 1: Package#1
*** Objects at level 2
Index 0: Core#0
```

```
Index 1: Core#1
Index 2: Core#3
Index 3: Core#2
*** Objects at level 3
Index 0: PU#0
Index 1: PU#1
Index 2: PU#2
Index 3: PU#3
*** Printing overall tree
Machine
  Package#0
   Core#0
     PU#0
    Core#1
      PU#1
  Package#1
    Core#3
      PU#2
    Core#2
     PU#3
*** 2 package(s)
*** Logical processor 0 has 0 caches totaling OKB
shell$
```

## 2.5 History / Credits

hwloc is the evolution and merger of the libtopology (http://runtime.-bordeaux.inria.fr/libtopology/) project and the Portable Linux Processor Affinity (PLPA) (http://www.open-mpi.org/projects/plpa/) project. -Because of functional and ideological overlap, these two code bases and ideas were merged and released under the name "hwloc" as an Open MPI sub-project.

libtopology was initially developed by the inria Runtime Team-Project (http-://runtime.bordeaux.inria.fr/) (headed by Raymond Namyst (http-://dept-info.labri.fr/~namyst/). PLPA was initially developed by the Open MPI development team as a sub-project. Both are now deprecated in favor of hwloc, which is distributed as an Open MPI sub-project.

# 2.6 Further Reading

The documentation chapters include

- · Terms and Definitions
- · Command-Line Tools
- Environment Variables
- · CPU and Memory Binding Overview
- I/O Devices
- · Miscellaneous objects

- Object attributes
- Importing and exporting topologies from/to XML files
- Synthetic topologies
- Interoperability With Other Software
- Thread Safety
- Components and plugins
- Embedding hwloc in Other Software
- Frequently Asked Questions
- Upgrading to the hwloc 2.0 API

Make sure to have had a look at those too!

# **Terms and Definitions**

## 3.1 Objects

Object Interesting kind of part of the system, such as a Core, a L2Cache, a NUM-A memory node, etc. The different types detected by hwloc are detailed in the <a href="hwloc\_obj\_type\_t">hwloc\_obj\_type\_t</a> enumeration.

There are four kinds of Objects: Memory (NUMA nodes and Memory-side caches), I/O (Bridges, PCI and OS devices), Misc, and Normal (everything else, including Machine, Package, Die, Core, PU, CPU Caches, etc.). Normal and -Memory objects have (non-NULL) CPU sets and nodesets, while I/O and Misc don't.

Objects are topologically sorted by locality (CPU and node sets) into a tree (see Hierarchy, Tree and Levels).

**Processing Unit (or Logical Processor)** The smallest processing element that can be represented by a hwloc object. It may be a single-core processor, a core of a multicore processor, or a single thread in a SMT processor. hwloc's PU acronym stands for Processing Unit.

"Logical processor" should not be confused with "Logical index of a processor".

Package A processor Package is the physical package that usually gets inserted into a socket on the motherboard. It is also often called a physical processor or a CPU even if these names bring confusion with respect to cores and processing units. A processor package usually contains multiple cores (and may also be composed of multiple dies). hwloc Package objects were called Sockets up to hwloc 1.10.

NUMA Node An object that contains memory that is directly and byte-accessible to the host processors. It is usually close to some cores as specified by its CPU set. Hence it is attached as a memory child of the object that groups those cores together, for instance a Package objects with 4 Core children (see Hierarchy, Tree and Levels).

**Memory-side Cache** A cache in front of a specific memory region (e.g. a range of physical addresses). It caches all accesses to that region without caring about

which core issued the request. This is the opposite of usual CPU caches where only accesses from the local cores are cached, without caring about the target memory.

In hwloc, memory-side caches are memory objects placed between their local CPU objects (parent) and the target NUMA node memory (child).

#### 3.2 Indexes and Sets

OS or physical index The index that the operating system (OS) uses to identify the object. This may be completely arbitrary, non-unique, non-contiguous, not representative of logical proximity, and may depend on the BIOS configuration. That is why hwloc almost never uses them, only in the default Istopo output (P#x) and cpuset masks. See also Should I use logical or physical/OS indexes? and how?.

Logical index Index to uniquely identify objects of the same type and depth, automatically computed by hwloc according to the topology. It expresses logical proximity in a generic way, i.e. objects which have adjacent logical indexes are adjacent in the topology. That is why hwloc almost always uses it in its API, since it expresses logical proximity. They can be shown (as L#x) by lstopo thanks to the -l option. This index is always linear and in the range [0, num\_objs\_same\_type\_same\_level-1]. Think of it as "cousin rank." The ordering is based on topology first, and then on OS CPU numbers, so it is stable across everything except firmware CPU renumbering. "Logical index" should not be confused with "Logical processor". A "Logical processor" (which in hwloc we rather call "processing unit" to avoid the confusion) has both a physical index (as chosen arbitrarily by BIOS/OS) and a logical index (as computed according to logical proximity by hwloc). See also Should I use logical or physical/OS indexes? and how?.

CPU set The set of logical processors (or processing units) logically included in an object (if it makes sense). They are always expressed using physical logical processor numbers (as announced by the OS). They are implemented as the hwloc\_bitmap\_t opaque structure. hwloc CPU sets are just masks, they do not have any relation with an operating system actual binding notion like Linux' cpusets. I/O and Misc objects do not have CPU sets while all Normal and Memory objects have non-NULL CPU sets.

Node set The set of NUMA memory nodes logically included in an object (if it makes sense). They are always expressed using physical node numbers (as announced by the OS). They are implemented with the <a href="https://numbers.org/html/">https://numbers.org/html/</a> as bitmaps. I/O and Misc objects do not have Node sets while all Normal and Memory objects have non-NULL nodesets.

**Bitmap** A possibly-infinite set of bits used for describing sets of objects such as CP-Us (CPU sets) or memory nodes (Node sets). They are implemented with the <a href="https://hww.nuber.nube

## 3.3 Hierarchy, Tree and Levels

**Parent object** The object logically containing the current object, for example because its CPU set includes the CPU set of the current object. All objects have a non-N-ULL parent, except the root of the topology (Machine object).

**Ancestor object** The parent object, or its own parent, and so on.

**Children object(s)** The object (or objects) contained in the current object because their CPU set is included in the CPU set of the current object. Each object may also contain separated lists for Memory, I/O and Misc object children.

**Arity** The number of normal children of an object. There are also specific arities for Memory, I/O and Misc children.

**Sibling objects** Objects in the same children list, which all of them are normal children of the same parent, or all of them are Memory children of the same parent, or I/O children, or Misc. They usually have the same type (and hence are cousins, as well). But they may not if the topology is asymmetric.

**Sibling rank** Index to uniquely identify objects which have the same parent, and is always in the range [0, arity-1] (respectively memory\_arity, io\_arity or misc\_arity for Memory, I/O and Misc children of a parent).

**Cousin objects** Objects of the same type (and depth) as the current object, even if they do not have the same parent.

**Level** Set of objects of the same type and depth. All these objects are cousins.

Memory, I/O and Misc objects also have their own specific levels and (virtual) depth.

**Depth** Nesting level in the object tree, starting from the root object. If the topology is symmetric, the depth of a child is equal to the parent depth plus one, and an object depth is also equal to the number of parent/child links between the root object and the given object. If the topology is asymmetric, the difference between some parent and child depths may be larger than one when some intermediate levels (for instance groups) are missing in only some parts of the machine.

The depth of the Machine object is always 0 since it is always the root of the topology. The depth of PU objects is equal to the number of levels in the topology minus one.

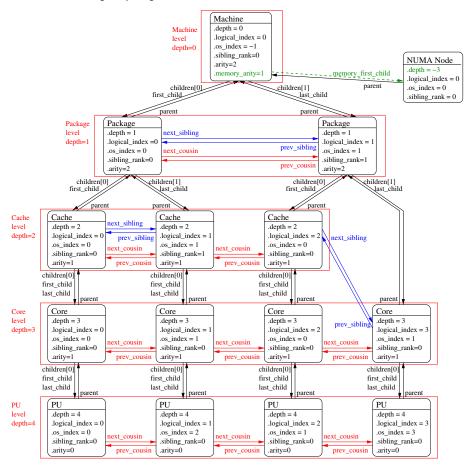
Memory, I/O and Misc objects also have their own specific levels and depth.

The following diagram can help to understand the vocabulary of the relationships by showing the example of a machine with two dual core packages (with no hardware threads); thus, a topology with 5 levels. Each box with rounded corner corresponds to one <a href="https://www.numer.com/hwloc\_obj\_t">hwloc\_obj\_t</a>, containing the values of the different integer fields (depth, logical\_index, etc.), and arrows show to which other <a href="hwloc\_obj\_t">hwloc\_obj\_t</a> pointers point to (first\_child, parent, etc.).

The topology always starts with a Machine object as root (depth 0) and ends with PU objects at the bottom (depth 4 here).

Objects of the same level (cousins) are listed in red boxes and linked with red arrows. Children of the same parent (siblings) are linked with blue arrows.

The L2 cache of the last core is intentionally missing to show how asymmetric topologies are handled. See What happens if my topology is asymmetric? for more information about such strange topologies.



It should be noted that for PU objects, the logical index -- as computed linearly by hwloc -- is not the same as the OS index.

The NUMA node is on the side because it is not part of the main tree but rather attached to the object that corresponds to its locality (the entire machine here, hence the root object). It is attached as a *Memory* child (in green) and has a virtual depth (negative). It could also have siblings if there were multiple local NUMA nodes, or cousins if other NUMA nodes were attached somewhere else in the machine.

I/O or Misc objects could be attached in a similar manner.

# **Command-Line Tools**

hwloc comes with an extensive C programming interface and several command line utilities. Each of them is fully documented in its own manual page; the following is a summary of the available command line tools.

## 4.1 Istopo and Istopo-no-graphics

Istopo (also known as hwloc-ls) displays the hierarchical topology map of the current system. The output may be graphical, ascii-art or textual, and can also be exported to numerous file formats such as PDF, PNG, XML, and others. Advanced graphical outputs require the "Cairo" development package (usually cairo-devel or libcairo2-dev).

Istopo and Istopo-no-graphics accept the same command-line options. However, graphical outputs are only available in Istopo. Textual outputs (those that do not depend on heavy external libraries such as Cairo) are supported in both Istopo and Istopo-no-graphics.

This command can also display the processes currently bound to a part of the machine (via the  $\--ps$  option).

Note that Istopo can read XML files and/or alternate chroot filesystems and display topological maps representing those systems (e.g., use Istopo to output an XML file on one system, and then use Istopo to read in that XML file and display it on a different system).

#### 4.2 hwloc-bind

hwloc-bind binds processes to specific hardware objects through a flexible syntax. A simple example is binding an executable to specific cores (or packages or bitmaps or ...). The hwloc-bind(1) man page provides much more detail on what is possible.

hwloc-bind can also be used to retrieve the current process' binding, or retrieve the last

CPU(s) where a process ran, or operate on memory binding.

Just like hwloc-calc, the input locations given to hwloc-bind may be either objects or cpusets (bitmaps as reported by hwloc-calc or hwloc-distrib).

#### 4.3 hwloc-calc

hwloc-calc is hwloc's Swiss Army Knife command-line tool for converting things. The input may be either objects or cpusets (bitmaps as reported by another hwloc-calc instance or by hwloc-distrib), that may be combined by addition, intersection or subtraction. The output kinds include:

- a cpuset bitmap: This compact opaque representation of objects is useful for shell scripts etc. It may passed to hwloc command-line tools such as hwloc-calc or hwloc-bind, or to hwloc command-line options such as lstopo \--restrict.
- the amount of the equivalent hwloc objects from a specific type, or the list of their indexes. This is useful for iterating over all similar objects (for instance all cores) within a given part of a platform.
- a hierarchical description of objects, for instance a thread index within a core within a package. This gives a better view of the actual location of an object.

Moreover, input and/or output may be use either physical/OS object indexes or as hwloc's logical object indexes. It eases cooperation with external tools such as taskset or numactl by exporting hwloc specifications into list of processor or NUMA node physical indexes. See also Should I use logical or physical/OS indexes? and how?.

#### 4.4 hwloc-info

hwloc-info dumps information about the given objects, as well as all its specific attributes. It is intended to be used with tools such as grep for filtering certain attribute lines. When no object is specified, or when  $\ensuremath{\text{--topology}}$  is passed, hwloc-info prints a summary of the topology. When  $\ensuremath{\text{--support}}$  is passed, hwloc-info lists the supported features for the topology.

## 4.5 hwloc-distrib

hwloc-distrib generates a set of cpuset bitmaps that are uniformly distributed across the machine for the given number of processes. These strings may be used with hwloc-bind to run processes to maximize their memory bandwidth by properly distributing them across the machine.

4.6 hwloc-ps 21

## 4.6 hwloc-ps

hwloc-ps is a tool to display the bindings of processes that are currently running on the local machine. By default, hwloc-ps only lists processes that are bound; unbound process (and Linux kernel threads) are not displayed.

#### 4.7 hwloc-annotate

hwloc-annotate may modify object (and topology) attributes such as string information (see Custom string infos for details) or Misc children objects. It reads an input topology from a XML file and outputs the annotated topology as another XML file.

## 4.8 hwloc-diff, hwloc-patch and hwloc-compress-dir

hwloc-diff computes the difference between two topologies and outputs it to another XML file.

hwloc-patch reads such a difference file and applies to another topology.

hwloc-compress-dir compresses an entire directory of XML files by using hwloc-diff to save the differences between topologies instead of entire topologies.

#### 4.9 hwloc-dump-hwdata

hwloc-dump-hwdata is a Linux and x86-specific tool that dumps (during boot, privileged) some topology and locality information from raw hardware files (SMBIOS and ACP-I tables) to human-readable and world-accessible files that the hwloc library will later reuse.

Currently only used on Intel Xeon Phi processor platforms. See Why do I need hwloc-dump-hwdata for memory on Intel Xeon Phi processor?.

See HWLOC\_DUMPED\_HWDATA\_DIR in Environment Variables for details about the location of dumped files.

## 4.10 hwloc-gather-topology and hwloc-gather-cpuid

hwloc-gather-topology is a Linux-specific tool that saves the relevant topology files of the current machine into a tarball (and the corresponding Istopo outputs).

hwloc-gather-cpuid is a x86-specific tool that dumps the result of CPUID instructions on the current machine into a directory.

The output of hwloc-gather-cpuid is included in the tarball saved by hwloc-gather-topology when running on Linux/x86.

These files may be used later (possibly offline) for simulating or debugging a machine without actually running on it.

# **Environment Variables**

The behavior of the hwloc library and tools may be tuned thanks to the following environment variables.

HWLOC\_XMLFILE=/path/to/file.xml enforces the discovery from the given XML file as if hwloc\_topology\_set\_xml() had been called. This file may have been generated earlier with Istopo file.xml. For convenience, this backend provides empty binding hooks which just return success. To have hwloc still actually call Osspecific hooks, HWLOC\_THISSYSTEM should be set 1 in the environment too, to assert that the loaded file is really the underlying system. See also Importing and exporting topologies from/to XML files.

**HWLOC\_SYNTHETIC=synthetic\_description** enforces the discovery through a synthetic description string as if <a href="https://hwloc\_topology\_set\_synthetic">hwloc\_topology\_set\_synthetic</a>() had been called. For convenience, this backend provides empty binding hooks which just return success. See also Synthetic topologies.

#### **HWLOC XML VERBOSE=1**

HWLOC\_SYNTHETIC\_VERBOSE=1 enables verbose messages in the XML or synthetic topology backends. hwloc XML backends (see Importing and exporting topologies from/to XML files) can emit some error messages to the error output stream. Enabling these verbose messages within hwloc can be useful for understanding failures to parse input XML topologies. Similarly, enabling verbose messages in the synthetic topology backend can help understand why the description string is invalid. See also Synthetic topologies.

HWLOC\_THISSYSTEM=1 enforces the return value of hwloc\_topology\_is\_thissystem(), as if HWLOC\_TOPOLOGY\_FLAG\_IS\_THISSYSTEM was set with hwloc\_topology\_set\_flags(). It means that it makes hwloc assume that the selected backend provides the topology for the system on which we are running, even if it is not the OS-specific backend but the XML backend for instance. This means making the binding functions actually call the OS-specific system calls and really do binding, while the XML backend would otherwise provide empty hooks just returning success. This can be used for efficiency reasons to first detect the topology once, save it to an XML file, and quickly reload it later through the XML

- backend, but still having binding functions actually do bind. This also enables support for the variable HWLOC\_THISSYSTEM\_ALLOWED\_RESOURCES.
- HWLOC\_THISSYSTEM\_ALLOWED\_RESOURCES=1 Get the set of allowed resources from the native operating system even if the topology was loaded from XML or synthetic description, as if HWLOC\_TOPOLOGY\_FLAG\_THISSYST-EM\_ALLOWED\_RESOURCES was set with hwloc\_topology\_set\_flags(). This variable requires the topology to match the current system (see the variable HWLOC\_THISSYSTEM). This is useful when the topology is not loaded directly from the local machine (e.g. for performance reason) and it comes with all resources, but the running process is restricted to only a part of the machine (for instance because of Linux Cgroup/Cpuset).
- **HWLOC\_ALLOW=all** Totally ignore administrative restrictions such as Linux Cgroups and consider all resources (PUs and NUMA nodes) as allowed. This is different from setting HWLOC\_TOPOLOGY\_FLAG\_INCLUDE\_DISALLOWED which gathers all resources but marks the unavailable ones as disallowed.
- HWLOC\_HIDE\_ERRORS=0 enables or disables verbose reporting of errors. The hwloc library may issue warnings to the standard error stream when it detects a problem during topology discovery, for instance if the operating system (or user) gives contradictory topology information. Setting this environment variable to 1 removes the actual displaying of these error messages.
- HWLOC\_USE\_NUMA\_DISTANCES=7 enables or disables the use of NUMA distances. NUMA distances and memory target/initiator information may be used to improve the locality of NUMA nodes, especially CPU-less nodes. Bits in the value of this environment variable enable different features: Bit 0 enables the gathering of NUMA distances from the operating system. Bit 1 further enables the use of NUMA distances to improve the locality of CPU-less nodes. Bit 2 enables the use of target/initiator information.
- **HWLOC\_GROUPING=1** enables or disables objects grouping based on distances. By default, hwloc uses distance matrices between objects (either read from the OS or given by the user) to find groups of close objects. These groups are described by adding intermediate Group objects in the topology. Setting this environment variable to 0 will disable this grouping. This variable supersedes the obsolete HWLOC\_IGNORE\_DISTANCES variable.
- HWLOC\_GROUPING\_ACCURACY=0.05 relaxes distance comparison during grouping. By default, objects may be grouped if their distances form a minimal distance graph. When setting this variable to 0.02, and when HWLOC\_DISTANCES\_A-DD\_FLAG\_GROUP\_INACCURATE is given, these distances do not have to be strictly equal anymore, they may just be equal with a 2% error. If set to try instead of a numerical value, hwloc will try to group with perfect accuracy (0, the default), then with 0.01, 0.02, 0.05 and finally 0.1. Numbers given in this environment variable should always use a dot as a decimal mark (for instance 0.01 instead of 0,01).
- **HWLOC\_GROUPING\_VERBOSE=0** enables or disables some verbose messages during grouping. If this variable is set to 1, some debug messages will be displayed during distance-based grouping of objects even if debug was not specific

at configure time. This is useful when trying to find an interesting distance grouping accuracy.

#### HWLOC\_PCI\_LOCALITY=<domain/bus> <cpuset>;...

HWLOC\_PCI\_LOCALITY=/path/to/pci/locality/file changes the locality of I/O devices behing the specified PCI buses. If no I/O locality information is available or if the BIOS reports incorrect information, it is possible to move a I/O device tree (OS and/or PCI devices with optional bridges) near a custom set of processors.

Localities are given either inside the environment variable itself, or in the pointed file. They may be separated either by semi-colons or by line-breaks.

Each locality contains a domain/bus specification (in hexadecimal numbers as usual) followed by a whitespace and a cpuset:

- 0001 <cpuset> specifies the locality of all buses in PCI domain 0000.
- 0000:0f <cpuset> specifies only PCI bus 0f in domain 0000.
- 0002:04-0a <cpuset> specifies a range of buses (from 04 to 0a) within domain 0002.

Domain/bus specifications should usually match entire hierarchies of buses behind a bridge (including primary, secondary and subordinate buses). For instance, if hostbridge 0000:00 is above other bridges/switches with buses 0000:01 to 0000:09, the variable should be HWLOC\_PCI\_LOCALITY="0000:00-09 <cpuset>". It supersedes the old HWLOC\_PCI\_0000\_00\_LOCALCP-US=<cpuset> which only works when hostbridges exist in the topology.

If the variable is defined to empty or invalid, no forced PCI locality is applied but hwloc's internal automatic locality quirks are disabled, which means the exact PCI locality reported by the platform is used.

- HWLOC\_X86\_TOPOEXT\_NUMANODES=0 use AMD topoext CPUID leaf in the x86 backend to detect NUMA nodes. When using the x86 backend, setting this variable to 1 enables the building of NUMA nodes from AMD processor CPUID instructions. However this strategy does not always reflect BIOS configuration such as NUMA interleaving. And node indexes may be different from those of the operating system. Hence this should only be used when OS backends are wrong and the user is sure that CPUID returns correct NUMA information.
- HWLOC\_KEEP\_NVIDIA\_GPU\_NUMA\_NODES=0 show or hide NUMA nodes that correspond to NVIDIA GPU memory. By default they are ignored to avoid interleaved memory being allocated on GPU by mistake. Setting this environment variable to 1 exposes these NUMA nodes. They may be recognized by the G-PUMemory subtype. They also have a PCIBusID info attribute to identify the corresponding GPU.
- HWLOC\_KNL\_MSCACHE\_L3=0 Expose the KNL MCDRAM in cache mode as a Memory-side Cache instead of a L3. hwloc releases prior to 2.1 exposed the MCDRAM cache as a CPU-side L3 cache. Now that Memory-side caches are supported by hwloc, it is still exposed as a L3 by default to avoid breaking existing applications. Setting this environment variable to 1 will expose it as a proper Memory-side cache.

- HWLOC\_ANNOTATE\_GLOBAL\_COMPONENTS=0 Allow components to annotate the topology even if they are usually excluded by global components by default. Setting this variable to 1 and also setting HWLOC\_COMPONENT-S=xml,pci,stop enables the addition of PCI vendor and model info attributes to a XML topology that was generated without those names (if pciaccess was missing).
- HWLOC\_FSROOT=/path/to/linux/filesystem-root/ switches to reading the topology from the specified Linux filesystem root instead of the main file-system root. This directory may have been saved previously from another machine with hwloc-gather-topology.

One should likely also set  $\texttt{HWLOC\_COMPONENTS=linux}$ , stop so that non-Linux backends are disabled (the -i option of command-line tools takes care of both).

**HWLOC\_CPUID\_PATH=/path/to/cpuid/** forces the x86 backend to read dumped C-PUIDs from the given directory instead of executing actual x86 CPUID instructions. This directory may have been saved previously from another machine with hwloc-gather-cpuid.

One should likely also set HWLOC\_COMPONENTS=x86, stop so that non-x86 backends are disabled (the -i option of command-line tools takes care of both).

It causes hwloc\_topology\_is\_thissystem() to return 0. For convenience, this backend provides empty binding hooks which just return success. To have hwloc still actually call OS-specific hooks, HWLOC\_THISSYSTEM should be set 1 in the environment too, to assert that the loaded CPUID dump is really the underlying system.

- HWLOC\_DUMPED\_HWDATA\_DIR=/path/to/dumped/files/ loads files dumped by hwloc-dump-hwdata (on Linux) from the given directory. The default dump/load directory is configured during build based on \--runstatedir, \--localstatedir, and \--prefix options. It usually points to /var/run/hwloc/ in Linux distribution packages, but it may also point to \$prefix/var/run/hwloc/ when manually installing and only specifying \--prefix.
- **HWLOC\_COMPONENTS=list,of,components** forces a list of components to enable or disable. Enable or disable the given comma-separated list of components (if they do not conflict with each other). Component names prefixed with are disabled (a single phase may also be disabled).

Once the end of the list is reached, hwloc falls back to enabling the remaining components (sorted by priority) that do not conflict with the already enabled ones, and unless explicitly disabled in the list. If stop is met, the enabling loop immediately stops, no more component is enabled.

If xml or synthetic components are selected, the corresponding XML filename or synthetic description string should be pass in  ${\tt HWLOC\_XMLFILE}$  or  ${\tt HWLOC\_SYNTHETIC}$  respectively.

Since this variable is the low-level and more generic way to select components, it takes precedence over environment variables for selecting components.

If the variable is set to an empty string (or set to a single comma), no specific component is loaded first, all components are loaded in priority order.

See Selecting which components to use for details.

- **HWLOC\_COMPONENTS\_VERBOSE=1** displays verbose information about components. Display messages when components are registered or enabled. This is the recommended way to list the available components with their priority (all of them are *registered* at startup).
- HWLOC\_PLUGINS\_PATH=/path/to/hwloc/plugins/:... changes the default search directory for plugins. By default, \$libdir/hwloc is used. The variable may contain several colon-separated directories.
- **HWLOC\_PLUGINS\_VERBOSE=1** displays verbose information about plugins. List which directories are scanned, which files are loaded, and which components are successfully loaded.
- **HWLOC\_PLUGINS\_BLACKLIST=filename1,filename2,...** prevents plugins from being loaded if their filename (without path) is listed. Plugin filenames may be found in verbose messages outputted when HWLOC\_PLUGINS\_VERBOSE=1.
- **HWLOC\_DEBUG\_VERBOSE=0** disables all verbose messages that are enabled by default when --enable-debug is passed to configure.

# **CPU and Memory Binding Overview**

Some operating systems do not systematically provide separate functions for CPU and memory binding. This means that CPU binding functions may have have effects on the memory binding policy. Likewise, changing the memory binding policy may change the CPU binding of the current thread. This is often not a problem for applications, so by default hwloc will make use of these functions when they provide better binding support.

If the application does not want the CPU binding to change when changing the memory policy, it needs to use the HWLOC\_MEMBIND\_NOCPUBIND flag to prevent hwloc from using OS functions which would change the CPU binding. Additionally, HWLOC\_CPUBIND\_NOMEMBIND can be passed to CPU binding function to prevent hwloc from using OS functions would change the memory binding policy. Of course, using these flags will reduce hwloc's overall support for binding, so their use is discouraged.

One can avoid using these flags but still closely control both memory and CPU binding by allocating memory, touching each page in the allocated memory, and then changing the CPU binding. The already-really-allocated memory will then be "locked" to physical memory and will not be migrated. Thus, even if the memory binding policy gets changed by the CPU binding order, the already-allocated memory will not change with it. When binding and allocating further memory, the CPU binding should be performed again in case the memory binding altered the previously-selected CPU binding.

Not all operating systems support the notion of a "current" memory binding policy for the current process, but such operating systems often still provide a way to allocate data on a given node set. Conversely, some operating systems support the notion of a "current" memory binding policy and do not permit allocating data on a specific node set without changing the current policy and allocate the data. To provide the most powerful coverage of these facilities, hwloc provides:

- functions that set/get the current memory binding policies (if supported): hwloc\_-set/get\_membind() and hwloc\_set/get\_proc\_membind()
- a function that allocates memory bound to specific node set without changing the current memory binding policy (if supported): hwloc\_alloc\_membind().
- a helper which, if needed, changes the current memory binding policy of the process in order to obtain memory binding: hwloc\_alloc\_membind\_policy().

An application can thus use the two first sets of functions if it wants to manage separately the global process binding policy and directed allocation, or use the third set of functions if it does not care about the process memory binding policy.

See CPU binding and Memory binding for hwloc's API functions regarding CPU and memory binding, respectively. There are some examples under doc/examples/ in the source tree.

# I/O Devices

hwloc usually manipulates processing units and memory but it can also discover I/O devices and report their locality as well. This is useful for placing I/O intensive applications on cores near the I/O devices they use, or for gathering information about all platform components.

# 7.1 Enabling and requirements

I/O discovery is disabled by default (except in Istopo) for performance reasons. It can be enabled by changing the filtering of I/O object types to HWLOC\_TYPE\_FILTER\_KEEPP\_IMPORTANT or HWLOC\_TYPE\_FILTER\_KEEP\_ALL before loading the topology, for instance with hwloc\_topology\_set\_io\_types\_filter().

Note that I/O discovery requires significant help from the operating system. The pciaccess library (the development package is usually libpciaccess-devel or libpciaccess-dev) is needed to fully detect PCI devices and bridges/switches. On Linux, PCI discovery may still be performed even if libpciaccess cannot be used. But it misses PCI device names. Moreover, some operating systems require privileges for probing PCI devices, see Does hwloc require privileged access? for details.

The actual locality of I/O devices is only currently detected on Linux. Other operating system will just report I/O devices as being attached to the topology root object.

## 7.2 I/O objects

When I/O discovery is enabled and supported, some additional objects are added to the topology. The corresponding I/O object types are:

- HWLOC\_OBJ\_OS\_DEVICE describes an operating-system-specific handle such as the sda drive or the eth0 network interface. See OS devices.
- HWLOC\_OBJ\_PCI\_DEVICE and HWLOC\_OBJ\_BRIDGE build up a PCI hierarchy made of bridges (that may be actually be switches) and devices. See PCI

32 I/O Devices

devices and bridges.

Any of these types may be filtered individually with hwloc\_topology\_set\_type\_filter().

hwloc tries to attach these new objects to normal objects (usually NUMA nodes) to match their actual physical location. For instance, if a I/O hub (or root complex) is physically connected to a package, the corresponding hwloc bridge object (and its - PCI bridges and devices children) is inserted as a child of the corresponding hwloc Package object. These children are not in the normal children list but rather in the I/O-specific children list.

I/O objects also have neither CPU sets nor node sets (NULL pointers) because they are not directly usable by the user applications for binding. Moreover I/O hierarchies may be highly complex (asymmetric trees of bridges). So I/O objects are placed in specific levels with custom depths. Their lists may still be traversed with regular helpers such as hwloc\_get\_next\_obj\_by\_type(). However, hwloc offers some dedicated helpers such as hwloc\_get\_next\_pcidev() and hwloc\_get\_next\_osdev() for convenience (see Finding I/O objects).

## 7.3 OS devices

Although each PCI device is uniquely identified by its bus ID (e.g. 0000:01:02.3), a user-space application can hardly find out which PCI device it is actually using. Applications rather use software handles (such as the *eth0* network interface, the *sda* hard drive, or the *mlx4\_0* OpenFabrics HCA). Therefore hwloc tries to add software devices (HWLO-C\_OBJ\_OS\_DEVICE, also known as OS devices).

OS devices may be attached below PCI devices, but they may also be attached directly to normal objects. Indeed some OS devices are not related to PCI. For instance, NVD-IMM block devices (such as *pmem0s* on Linux) are directly attached near their NUMA node (I/O child of the parent whose memory child is the NUMA node). Also, if hwloc could not discover PCI for some reason, PCI-related OS devices may also be attached directly to normal objects.

hwloc first tries to discover OS devices from the operating system, e.g. *eth0*, *sda* or *mlx4\_0*. However, this ability is currently only available on Linux for some classes of devices.

hwloc then tries to discover software devices through additional I/O components using external libraries. For instance proprietary graphics drivers do not expose any named O-S device, but hwloc may still create one OS object per software handle when supported. For instance the opencl and cuda components may add some *opencl0d0* and *cuda0* OS device objects.

Here is a list of OS device objects commonly created by hwloc components when I/O discovery is enabled and supported.

- · Hard disks or non-volatile memory devices (HWLOC OBJ OSDEV BLOCK)
  - sda or dax2.0 (Linux component)

- Network interfaces (HWLOC OBJ OSDEV NETWORK)
  - eth0, wlan0, ib0 (Linux component)
- OpenFabrics (InfiniBand, Omni-Path, usNIC, etc) HCAs (HWLOC\_OBJ\_OSDEV-OPENFABRICS)
  - mlx5 0, hfi1 0, gib0, usnic 0 (Linux component)
- GPUs (HWLOC OBJ OSDEV GPU)
  - nvml0 for the first NVML device (NVML component, using the NVIDIA -Management Library)
  - :0.0 for the first display (GL component, using the NV-CONTROL X extension library, NVCtrl)
- Co-Processors (HWLOC OBJ OSDEV COPROC)
  - opencl0d0 for the first device of the first OpenCL platform, opencl1d3 for the fourth device of the second OpenCL platform (OpenCL component)
  - cuda0 for the first NVIDIA CUDA device (CUDA component, using the NVI-DIA CUDA Library)
  - DMA engine channel (HWLOC OBJ OSDEV DMA)
    - dma0chan0 (Linux component) when all OS devices are enabled (HW-LOC TYPE FILTER KEEP ALL)

Note that some PCI devices may contain multiple software devices (see the example below).

See also Interoperability With Other Software for managing these devices without considering them as hwloc objects.

#### 7.4 PCI devices and bridges

A PCI hierarchy is usually organized as follows: A hostbridge object ( HWLOC\_OBJ\_-BRIDGE object with upstream type *Host* and downstream type *PCI*) is attached below a normal object (usually the entire machine or a NUMA node). There may be multiple hostbridges in the machine, attached to different places, but all PCI devices are below one of them (unless the Bridge object type is filtered-out).

Each hostbridge contains one or several children, either other bridges (usually PCI to PCI switches) or PCI devices (HWLOC\_OBJ\_PCI\_DEVICE). The number of bridges between the hostbridge and a PCI device depends on the machine.

## 7.5 Consulting I/O devices and binding

I/O devices may be consulted by traversing the topology manually (with usual routines such as hwloc\_get\_obj\_by\_type()) or by using dedicated helpers (such as hwloc\_get\_pcidev by busid(), see Finding I/O objects).

34 I/O Devices

I/O objects do not actually contain any locality information because their CPU sets and node sets are NULL. Their locality must be retrieved by walking up the object tree (through the parent link) until an non-I/O object is found (see <a href="https://hww.non-null.com/bull

Command-line tools are also aware of I/O devices. Istopo displays the interesting ones by default (passing  $\--no-io$  disables it).

hwloc-calc and hwloc-bind may manipulate I/O devices specified by PCI bus ID or by OS device name.

• pci=0000:02:03.0 is replaced by the set of CPUs that are close to the PCI device whose bus ID is given.

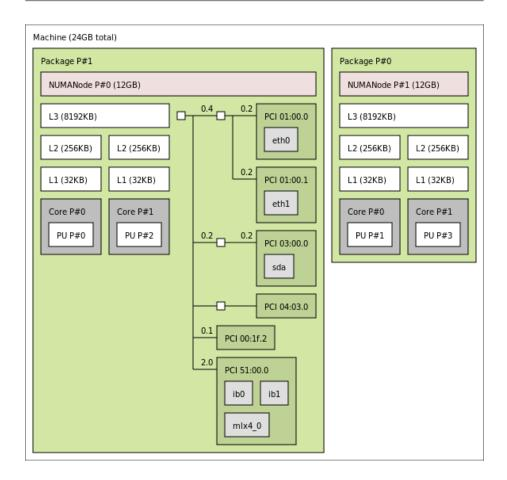
• os=eth0 is replaced by CPUs that are close to the I/O device whose software handle is called eth0.

This enables easy binding of I/O-intensive applications near the device they use.

## 7.6 Examples

The following picture shows a dual-package dual-core host whose PCI bus is connected to the first package and NUMA node.

7.6 Examples 35



Six interesting PCI devices were discovered. However, hwloc found some corresponding software devices (*eth0*, *eth1*, *sda*, *mlx4\_0*, *ib0*, and *ib1*) for only four of these physical devices. The other ones (*PCI 102b:0532* and *PCI 8086:3a20*) are an unused IDE controller (no disk attached) and a graphic card (no corresponding software device reported to the user by the operating system).

On the contrary, it should be noted that three different software devices were found for the last PCI device (*PCI 15b3:634a*). Indeed this OpenFabrics HCA PCI device object contains one one OpenFabrics software device (*mlx4\_0*) and two virtual network interface software devices (*ib0* and *ib1*).

Here is the corresponding textual output:

```
Machine (24GB total)

Package L#0

NUMANode L#0 (P#0 12GB)

L3 L#0 (8192KB)

L2 L#0 (256KB) + L1 L#0 (32KB) + Core L#0 + PU L#0 (P#0)

L2 L#1 (256KB) + L1 L#1 (32KB) + Core L#1 + PU L#1 (P#2)

HostBridge

PCIBridge

PCI 01:00.0 (Ethernet)

Net "eth0"

PCI 01:00.1 (Ethernet)
```

36 I/O Devices

```
Net "eth1"

PCIBridge

PCI 03:00.0 (RAID)

Block "sda"

PCIBridge

PCI 04:03.0 (VGA)

PCI 00:1f.2 (IDE)

PCI 51:00.0 (InfiniBand)

Net "ib0"

Net "ib1"

Net "mlx4_0"

Package L#1

NUMANode L#1 (P#1 12GB)

L3 L#1 (8192KB)

L2 L#2 (256KB) + L1 L#2 (32KB) + Core L#2 + PU L#2 (P#1)

L2 L#3 (256KB) + L1 L#3 (32KB) + Core L#3 + PU L#3 (P#3)
```

# Miscellaneous objects

hwloc topologies may be annotated with Misc objects (of type HWLOC\_OBJ\_MISC) either automatically or by the user. This is an flexible way to annotate topologies with large sets of information since Misc objects may be inserted anywhere in the topology (to annotate specific objects or parts of the topology), even below other Misc objects, and each of them may contain multiple attributes (see also How do I annotate the topology with private notes?).

These Misc objects may have a subtype field to replace Misc with something else in the Istopo output.

## 8.1 Misc objects added by hwloc

hwloc only uses Misc objects when other object types are not sufficient, and when the Misc object type is not filtered-out anymore. This currently includes:

Memory modules (DIMMs), on Linux when privileged and when dmi-sysfs is supported by the kernel. These objects have a subtype field of value – MemoryModule. They are currently always attached to the root object. Their attributes describe the DIMM vendor, model, etc. lstopo –v displays them as:

• Displaying process binding in 1stopo \—-top. These objects have a subtype field of value Process and a name attribute made of their PID and program name. They are attached below the object they are bound to. The textual 1stopo displays them as:

```
PU L#0 (P#0)
Misc(Process) 4445 myprogram
```

# 8.2 Annotating topologies with Misc objects

The user may annotate hwloc topologies with its own Misc objects. This can be achieved with  $hwloc\_topology\_insert\_misc\_object()$  as well as hwlocannotate command-line tool.

# **Object attributes**

#### 9.1 Normal attributes

hwloc objects have many generic attributes in the hwloc\_obj structure, for instance their logical\_index or os\_index (see Should I use logical or physical/OS indexes? and how?), depth or name.

The kind of object is first described by the obj->type generic attribute (an integer). OS devices also have a specific obj->attr->osdev.type integer for distinguishing between NICs, GPUs, etc. Objects may also have an optional obj->subtype pointing to a better description string. For instance subtype is useful to say what Group objects are actually made of (e.g. Book for Linux S/390 books). It may also specify that a Block OS device is a Disk, or that a CoProcessor OS device is a CUDA device. This subtype is displayed by Istopo either in place or after the main obj->type attribute. NUMA nodes that correspond GPU memory may also have GPUMemory as subtype.

Each object also contains an attr field that, if non NULL, points to a union hwloc-obj\_attr\_u of type-specific attribute structures. For instance, a L2Cache object obj contains cache-specific information in obj->attr->cache, such as its size and associativity, cache type. See hwloc\_obj\_attr\_u for details.

## 9.2 Custom string infos

Aside os these generic attribute fields, hwloc annotates many objects with string attributes that are made of a key and a value. Each object contains a list of such pairs that may be consulted manually (looking at the object infos array field) or using the hwloc\_obj\_get\_info\_by\_name(). The user may additionally add new key-value pairs to any object using hwloc\_obj\_add\_info() or the hwloc-annotate program.

Here is a non-exhaustive list of attributes that may be automatically added by hwloc. Note that these attributes heavily depend on the ability of the operating system to report them. Many of them will therefore be missing on some OS.

#### 9.2.1 Hardware Platform Information

These info attributes are attached to the root object (Machine).

PlatformName, PlatformModel, PlatformVendor, PlatformBoardID, PlatformRevision,

- SystemVersionRegister, ProcessorVersionRegister (Machine) Some POWER/PowerPC-specific attributes describing the platform and processor. Currently only available on Linux. Usually added to Package objects, but can be in Machine instead if hwloc failed to discover any package.
- **DMIBoardVendor, DMIBoardName, etc.** DMI hardware information such as the motherboard and chassis models and vendors, the BIOS revision, etc., as reported by Linux under /sys/class/dmi/id/.
- **MemoryMode, ClusterMode** Intel Xeon Phi processor configuration modes. Available if hwloc-dump-hwdata was used (see Why do I need hwloc-dump-hwdata for memory on Intel Xeon Phi processor?) or if hwloc managed to guess them from the NUMA configuration.

The memory mode may be *Cache*, *Flat*, *Hybrid50* (half the MCDRAM is used as a cache) or *Hybrid25* (25% of MCDRAM as cache). The cluster mode may be *Quadrant*, *Hemisphere*, *All2All*, *SNC2* or *SNC4*. See doc/examples/get-knl-modes.c in the source directory for an example of retrieving these attributes.

## 9.2.2 Operating System Information

These info attributes are attached to the root object (Machine).

OSName, OSRelease, OSVersion, HostName, Architecture The operating system name, release, version, the hostname and the architecture name, as reported by the Unix uname command.

**LinuxCgroup** The name the Linux control group where the calling process is placed.

#### 9.2.3 hwloc Information

Unless specified, these info attributes are attached to the root object (Machine).

Backend (topology root, or specific object added by that backend) The name of the hwloc backend/component that filled the topology. If several components were combined, multiple Backend keys may exist, with different values, for instance x86 and Linux in the root object and CUDA in CUDA OS device objects.

**SyntheticDescription** The description string that was given to hwloc to build this synthetic topology.

**hwlocVersion** The version number of the hwloc library that was used to generate the topology. If the topology was loaded from XML, this is not the hwloc version that loaded it, but rather the first hwloc instance that exported the topology to XML earlier.

**ProcessName** The name of the process that contains the hwloc library that was used to generate the topology. If the topology was from XML, this is not the hwloc process that loaded it, but rather the first process that exported the topology to XML earlier.

#### 9.2.4 CPU Information

These info attributes are attached to Package objects, or to the root object (Machine) if package locality information is missing.

**CPUModel** The processor model name.

- **CPUVendor, CPUModelNumber, CPUFamilyNumber, CPUStepping** The processor vendor name, model number, family number, and stepping number. Currently available for x86 and Xeon Phi processors on most systems, and for ia64 processors on Linux (except CPUStepping).
- **CPURevision** A POWER/PowerPC-specific general processor revision number, currently only available on Linux.

**CPUType** A Solaris-specific general processor type name, such as "i86pc".

#### 9.2.5 OS Device Information

These info attributes are attached to OS device objects specified in parentheses.

- Vendor, Model, Revision, SerialNumber, Size, SectorSize (Block OS devices)

  The vendor and model names, revision, serial number, size (in kB) and Sector-Size (in bytes).
- **LinuxDeviceID (Block OS devices)** The major/minor device number such as 8:0 of Linux device.
- **GPUVendor, GPUModel (GPU or Co-Processor OS devices)** The vendor and model names of the GPU device.
- OpenCLDeviceType, OpenCLPlatformIndex,
- OpenCLPlatformName, OpenCLPlatformDeviceIndex (OpenCL OS devices) The type of OpenCL device, the OpenCL platform index and name, and the index of the device within the platform.
- **OpenCLComputeUnits, OpenCLGlobalMemorySize (OpenCL OS devices)** The number of compute units and global memory size (in kB) of an OpenCL device.

NVIDIAUUID, NVIDIASerial (NVML GPU OS devices) The UUID and Serial of NVID-IA GPUs.

#### CUDAMultiProcessors, CUDACoresPerMP,

- CUDAGlobalMemorySize, CUDAL2CacheSize, CUDASharedMemorySizePerMP (CUDA OS devices)

  The number of shared multiprocessors, the number of cores per multiprocessor,
  the global memory size, the (global) L2 cache size, and size of the shared
  memory in each multiprocessor of a CUDA device. Sizes are in kB.
- **Address, Port (Network interface OS devices)** The MAC address and the port number of a software network interface, such as eth4 on Linux.
- NodeGUID, SysImageGUID, Port1State, Port2LID, Port2LMC, Port3GID1 (OpenFabrics OS devices)

  The node GUID and GUID mask, the state of a port #1 (value is 4 when active),
  the LID and LID mask count of port #2, and GID #1 of port #3.

#### 9.2.6 Other Object-specific Information

These info attributes are attached to objects specified in parentheses.

- **DAXDevice (NUMA Nodes)** The name of the Linux DAX device that was used to expose a non-volatile memory region as a volatile NUMA node.
- **PCIBusID (GPUMemory NUMA Nodes)** The PCI bus ID of the GPU whose memory is exposed in this NUMA node.
- **Inclusive (Caches)** The inclusiveness of a cache (1 if inclusive, 0 otherwise). Currently only available on x86 processors.
- **SolarisProcessorGroup (Group)** The Solaris kstat processor group name that was used to build this Group object.
- **PCIVendor, PCIDevice (PCI devices and bridges)** The vendor and device names of the PCI device.
- **PCISIot (PCI devices or Bridges)** The name/number of the physical slot where the device is plugged. If the physical device contains PCI bridges above the actual PCI device, the attribute may be attached to the highest bridge (i.e. the first object that actually appears below the physical slot).
- Vendor, AssetTag, PartNumber, DeviceLocation, BankLocation (MemoryModule Misc objects)
  Information about memory modules (DIMMs) extracted from SMBIOS.

#### 9.2.7 User-Given Information

Here is a non-exhaustive list of user-provided info attributes that have a special meaning:

**IstopoStyle** Enforces the style of an object (background and text colors) in the graphical output of Istopo. See CUSTOM COLORS in the Istopo(1) manpage for details.

# Importing and exporting topologies from/to XML files

hwloc offers the ability to export topologies to XML files and reload them later. This is for instance useful for loading topologies faster (see I do not want hwloc to rediscover my enormous machine topology every time I rerun a process), manipulating other nodes' topology, or avoiding the need for privileged processes (see Does hwloc require privileged access?).

Topologies may be exported to XML files thanks to hwloc\_topology\_export\_xml(), or to a XML memory buffer with hwloc\_topology\_export\_xmlbuffer(). The Istopo program can also serve as a XML topology export tool.

XML topologies may then be reloaded later with hwloc\_topology\_set\_xml() and hwloc\_topology\_set\_xmlbuffer(). The HWLOC\_XMLFILE environment variable also tells hwloc to load the topology from the given XML file (see Environment Variables).

#### Note

Loading XML topologies disables binding because the loaded topology may not correspond to the physical machine that loads it. This behavior may be reverted by asserting that loaded file really matches the underlying system with the HWLOC\_THISSYSTEM environment variable or the HWLOC\_TOPOLOGY\_FLAG\_IS\_THISSYSTEM topology flag.

The topology flag HWLOC\_TOPOLOGY\_FLAG\_THISSYSTEM\_ALLOWED\_RESOURCES may be used to load a XML topology that contains the entire machine and restrict it to the part that is actually available to the current process (e.g. when Linux Cgroup/Cpuset are used to restrict the set of resources).

hwloc also offers the ability to export/import Topology differences.

XML topology files are not localized. They use a dot as a decimal separator. - Therefore any exported topology can be reloaded on any other machine without requiring to change the locale.

XML exports contain all details about the platform. It means that two very similar nodes still have different XML exports (e.g. some serial numbers or MAC addresses are different). If a less precise exporting/importing is required, one may want to look at Synthetic topologies instead.

#### 10.1 libxml2 and minimalistic XML backends

hwloc offers two backends for importing/exporting XML.

First, it can use the libxml2 library for importing/exporting XML files. It features full XML support, for instance when those files have to be manipulated by non-hwloc software (e.g. a XSLT parser). The libxml2 backend is enabled by default if libxml2 development headers are available (the relevant development package is usually libxml2-devel or libxml2-dev).

If libxml2 is not available at configure time, or if \--disable-libxml2 is passed, hwloc falls back to a custom backend. Contrary to the aforementioned full XML backend with libxml2, this minimalistic XML backend cannot be guaranteed to work with external programs. It should only be assumed to be compatible with the same hwloc release (even if using the libxml2 backend). Its advantage is, however, to always be available without requiring any external dependency.

If libxml2 is available but the core hwloc library should not directly depend on it, the libxml2 support may be built as a dynamicall-loaded plugin. One should pass \--enable-plugins to enable plugin support (when supported) and build as plugins all component that support it. Or pass \--enable-plugins=xml\_libxml to only build this libxml2 support as a plugin.

## 10.2 XML import error management

Importing XML files can fail at least because of file access errors, invalid XML syntax, non-hwloc-valid XML contents, or incompatibilities between hwloc releases (see Are XML topology files compatible between hwloc releases?).

Both backend cannot detect all these errors when the input XML file or buffer is selected (when hwloc\_topology\_set\_xml() or hwloc\_topology\_set\_xmlbuffer() is called). Some errors such non-hwloc-valid contents can only be detected later when loading the topology with hwloc\_topology\_load().

It is therefore strongly recommended to check the return value of both hwloc\_topology\_set\_xml() (or hwloc\_topology\_set\_xmlbuffer()) and hwloc\_topology\_load() to handle all these errors.

# Synthetic topologies

hwloc may load fake or remote topologies so as to consult them without having the underlying hardware available. Aside from loading XML topologies, hwloc also enables the building of *synthetic* topologies that are described by a single string listing the arity of each levels.

For instance, Istopo may create a topology made of 2 packages, containing a single NUMA node and a L2 cache above two single-threaded cores:

```
$ lstopo -i "pack:2 node:1 12:1 core:2 pu:1" -
Machine (2048MB)
Package L#0
   NUMANode L#0 (P#0 1024MB)
   L2 L#0 (4096KB)
   Core L#0 + PU L#0 (P#0)
   Core L#1 + PU L#1 (P#1)
Package L#1
   NUMANode L#1 (P#1 1024MB)
   L2 L#1 (4096KB)
   Core L#2 + PU L#2 (P#2)
   Core L#3 + PU L#3 (P#3)
```

Replacing – with file.xml in this command line will export this topology to XML as usual.

#### Note

Synthetic topologies offer a very basic way to export a topology and reimport it on another machine. It is a lot less precise than XML but may still be enough when only the hierarchy of resources matters.

# 11.1 Synthetic description string

Each item in the description string gives the type of the level and the number of such children under each object of the previous level. That is why the above topology contains 4 cores (2 cores times 2 nodes).

These type names must be written as numanode, package, core, 12u, 11i, pu, group (hwloc\_obj\_type\_sscanf() is used for parsing the type names). They do not need to be written case-sensitively, nor entirely (as long as there is no ambiguity, 2 characters such as ma select a Machine level). Note that I/O and Misc objects are not available.

Instead of specifying the type of each level, it is possible to just specify the arities and let hwloc choose all types according to usual topologies. The following examples are therefore equivalent:

```
$ lstopo -i "2 3 4 5 6"
$ lstopo -i "Package:2 NUMANode:3 L2Cache:4 Core:5 PU:6"
```

NUMA nodes are handled in a special way since they are not part of the main CP-U hierarchy but rather attached below it as memory children. Thus, NUMANode: 3 actually means Group: 3 where one NUMA node is attached below each group. These groups are merged back into the parent when possible (typically when a single NUMA node is requested below each parent).

It is also possible the explicitly attach NUMA nodes to specific levels. For instance, a topology similar to a Intel Xeon Phi processor (with 2 NUMA nodes per 16-core group) may be created with:

```
$ 1stopo -i "package:1 group:4 [numa] [numa] core:16 pu:4"
```

The root object does not appear in the synthetic description string since it is always a Machine object. Therefore the Machine type is disallowed in the description as well.

A NUMA level (with a single NUMA node) is automatically added if needed.

Each item may be followed parentheses containing a list of space-separated attributes. For instance:

- L2iCache: 2 (size=32kB) specifies 2 children of 32kB level-2 instruction caches. The size may be specified in bytes (without any unit suffix) or as TB, GB, MB or kB.
- NUMANode: 3 (memory=16MB) specifies 3 NUMA nodes with 16MB each. The size may be specified in bytes (without any unit suffix) or as TB, GB, MB or kB.
- PU:2 (indexes=0,2,1,3) specifies 2 PU children and the full list of OS indexes among the entire set of 4 PU objects.
- PU:2 (indexes=numa:core) specifies 2 PU children whose OS indexes are interleaved by NUMA node first and then by package.
- Attributes in parentheses at the very beginning of the description apply to the root object.

### 11.2 Loading a synthetic topology

Aside from Istopo, the hwloc programming interface offers the same ability by passing the synthetic description string to hwloc\_topology\_set\_synthetic() before hwloc\_topology\_load().

Synthetic topologies are created by the synthetic component. This component may be enabled by force by setting the HWLOC\_SYNTHETIC environment variable to something such as node:2 core:3 pu:4.

Loading a synthetic topology disables binding support since the topology usually does not match the underlying hardware. Binding may be reenabled as usual by setting HWLOC\_THISSYSTEM=1 in the environment or by setting the HWLOC\_TOPOLOGY\_FLAG\_IS\_THISSYSTEM topology flag.

# 11.3 Exporting a topology as a synthetic string

The function hwloc\_topology\_export\_synthetic() may export a topology as a synthetic string. It offers a convenient way to quickly describe the contents of a machine. The Istopo tool may also perform such an export by forcing the output format.

```
$ lstopo --of synthetic --no-io
Package:1 L3Cache:1 L2Cache:2 L1dCache:1 L1iCache:1 Core:1 PU:2
```

The exported string may be passed back to hwloc for recreating another similar topology (see also Are synthetic strings compatible between hwloc releases?). The entire tree will be similar, but some attributes such as the processor model will be missing.

Such an export is only possible if the topology is totally symmetric. It means that the symmetric\_subtree field of the root object is set. Also memory children should be attached in a symmetric way (e.g. the same number of memory children below each Package object, etc.). However, I/O devices and Misc objects are ignored when looking at symmetry and exporting the string.

# Interoperability With Other Software

Although hwloc offers its own portable interface, it still may have to interoperate with specific or non-portable libraries that manipulate similar kinds of objects. hwloc therefore offers several specific "helpers" to assist converting between those specific interfaces and hwloc.

Some external libraries may be specific to a particular OS; others may not always be available. The hwloc core therefore generally does not explicitly depend on these types of libraries. However, when a custom application uses or otherwise depends on such a library, it may optionally include the corresponding hwloc helper to extend the hwloc interface with dedicated helpers.

Most of these helpers use structures that are specific to these external libraries and only meaningful on the local machine. If so, the helper requires the input topology to match the current machine. Some helpers also require I/O device discovery to be supported and enabled for the current topology.

- **Linux specific features** hwloc/linux.h offers Linux-specific helpers that utilize some non-portable features of the Linux system, such as binding threads through their thread ID ("tid") or parsing kernel CPU mask files.
- **Linux libnuma** hwloc/linux-libnuma.h provides conversion helpers between hwloc C-PU sets and libnuma-specific types, such as bitmasks. It helps you use libnuma memory-binding functions with hwloc CPU sets.
- **Glibc** hwloc/glibc-sched.h offers conversion routines between Glibc and hwloc CPU sets in order to use hwloc with functions such as sched\_getaffinity() or pthread\_attr\_setaffinity\_np().
- **OpenFabrics Verbs** hwloc/openfabrics-verbs.h helps interoperability with the Open-Fabrics Verbs interface. For example, it can return a list of processors near an OpenFabrics device. It may also return the corresponding OS device hwloc object for further information (if I/O device discovery is enabled).
- **OpenCL** hwloc/opencl.h enables interoperability with the OpenCL interface. Only the AMD and NVIDIA implementations currently offer locality information. It may return the list of processors near a GPU given as a cl\_device\_id. It may also

- return the corresponding OS device hwloc object for further information (if I/O device discovery is enabled).
- **NVIDIA CUDA** hwloc/cuda.h and hwloc/cudart.h enable interoperability with NVIDIA CUDA Driver and Runtime interfaces. For instance, it may return the list of processors near NVIDIA GPUs. It may also return the corresponding OS device hwloc object for further information (if I/O device discovery is enabled).
- NVIDIA Management Library (NVML) hwloc/nvml.h enables interoperability with the NVIDIA NVML interface. It may return the list of processors near a NVIDIA GPU given as a nvmlDevice\_t. It may also return the corresponding OS device hwloc object for further information (if I/O device discovery is enabled).
- **NVIDIA displays** hwloc/gl.h enables interoperability with NVIDIA displays using the NV-CONTROL X extension (NVCtrl library). If I/O device discovery is enabled, it may return the OS device hwloc object that corresponds to a display given as a name such as :0.0 or given as a port/device pair (server/screen).
- **Taskset command-line tool** The taskset command-line tool is widely used for binding processes. It manipulates CPU set strings in a format that is slightly different from hwloc's one (it does not divide the string in fixed-size subsets and separates them with commas). To ease interoperability, hwloc offers routines to convert hwloc CPU sets from/to taskset-specific string format. Most hwloc command-line tools also support the \--taskset option to manipulate taskset-specific strings.

# **Thread Safety**

Like most libraries that mainly fill data structures, hwloc is not thread safe but rather reentrant: all state is held in a hwloc\_topology\_t instance without mutex protection. That means, for example, that two threads can safely operate on and modify two different hwloc\_topology\_t instances, but they should not simultaneously invoke functions that modify the *same* instance. Similarly, one thread should not modify a hwloc\_topology\_t instance while another thread is reading or traversing it. However, two threads can safely read or traverse the same hwloc\_topology\_t instance concurrently.

When running in multiprocessor environments, be aware that proper thread synchronization and/or memory coherency protection is needed to pass hwloc data (such as hwloc\_topology\_t pointers) from one processor to another (e.g., a mutex, semaphore, or a memory barrier). Note that this is not a hwloc-specific requirement, but it is worth mentioning.

For reference, <a href="hwloc\_topology\_t">hwloc\_topology\_t</a> modification operations include (but may not be limited to):

Creation and destruction hwloc\_topology\_init(), hwloc\_topology\_load(), hwloc\_topology\_destroy() (see Topology Creation and Destruction) imply major modifications of the structure, including freeing some objects. No other thread cannot access the topology or any of its objects at the same time.

Also references to objects inside the topology are not valid anymore after these functions return.

Runtime topology modifications hwloc\_topology\_insert\_misc\_object(), hwloc\_topology\_alloc\_group\_object(), and hwloc\_topology-\_insert\_group\_object() (see Modifying a loaded Topology) may modify the topology significantly by adding objects inside the tree, changing the topology depth, etc.

hwloc\_distances\_add() and hwloc\_distances\_remove() (see -Add or remove distances between objects) modify the list of distance structures in the topology, and the former may even insert new Group objects.

52 Thread Safety

hwloc\_topology\_restrict() modifies the topology even more dramatically by removing some objects.

Although references to former objects *may* still be valid after insertion or restriction, it is strongly advised to not rely on any such guarantee and always re-consult the topology to reacquire new instances of objects.

**Consulting distances** hwloc\_distances\_get() and its variants are thread-safe except if the topology was recently modified (because distances may involve objects that were removed).

Whenever the topology is modified (see above), one dummy (but valid)  $hwloc_-distances_get$  () call should be performed in the same thread-safe context to force the refresh of internal distances structures.

Once this refresh has been performed, multiple <a href="https://hww.oc\_distances\_get">https://hww.oc\_distances\_get</a> () may then be performed concurrently by multiple threads.

Locating topologies hwloc\_topology\_set\_\* (see Topology Detection - Configuration and Query) do not modify the topology directly, but they do modify internal structures describing the behavior of the upcoming invocation of hwloc\_topology\_load(). Hence, all of these functions should not be used concurrently.

# **Components and plugins**

hwloc is organized in components that are responsible for discovering objects. Depending on the topology configuration, some components will be used, some will be ignored. The usual default is to enable the native operating system component, (e.g. linux or solaris) and the pci miscellaneous component. If available, an architecture-specific component (such as  $\times 86$ ) may also improve the topology detection.

If a XML topology is loaded, the xml discovery component will be used instead of all other components. It internally uses a specific class of components for the actual XML import/export routines ( $xml\_libxml$  and  $xml\_nolibxml$ ) but these will not be discussed here (see libxml2 and minimalistic XML backends).

## 14.1 Components enabled by default

The hwloc core contains a list of components sorted by priority. Each one is enabled as long as it does not conflict with the previously enabled ones. This includes native operating system components, architecture-specific ones, and if available, I/O components such as pci.

Usually the native operating system component (when it exists, e.g. linux or aix) is enabled first. Then hwloc looks for an architecture specific component (e.g. x86). Finally there also exist a basic component (no\_os) that just tries to discover the number of PUs in the system.

Each component discovers as much topology information as possible. Most of them, including most native OS components, do nothing unless the topology is still empty. Some others, such as x86 and pci, can complete and annotate what other backends found earlier. Discovery is performed by phases: CPUs are first discovered, then memory is attached, then PCI, etc.

Default priorities ensure that clever components are invoked first. Native operating system components have higher priorities, and are therefore invoked first, because they likely offer very detailed topology information. If needed, it will be later extended by architecture-specific information (e.g. from the  $\times 86$  component).

If any configuration function such as <a href="https://hww.component.com/hwloc\_topology\_set\_xml">hwloc\_topology\_set\_xml</a>() is used before loading the topology, the corresponding component is enabled first. Then, as usual, hwloc enables any other component (based on priorities) that does not conflict.

Certain components that manage a virtual topology, for instance XML topology import or synthetic topology description, conflict with all other components. Therefore, one of them may only be loaded (e.g. with  $hwloc_topology_set_xml()$ ) if no other component is enabled.

The environment variable HWLOC\_COMPONENTS\_VERBOSE may be set to get verbose messages about component registration (including their priority) and enabling.

### 14.2 Selecting which components to use

If no topology configuration functions such as <a href="https://www.hwloc\_topology\_set\_-synthetic">hwloc\_topology\_set\_-synthetic</a>() have been called, plugins may be selected with environment variables such as <a href="https://www.hwloc\_synthetic">hwloc\_synthetic</a>, <a href="https://hwloc\_synthetic">hwloc\_synthetic</a>, <a href="https:

Finally, the environment variable HWLOC\_COMPONENTS resets the list of selected components. If the variable is set and empty (or set to a single comma separating nothing, since some operating systems do not accept empty variables), the normal plugin priority order is used.

If the variable is set to x86 in this variable will cause the x86 component to take precedence over any other component, including the native operating system component. It is therefore loaded first, before hwloc tries to load all remaining non-conflicting components. In this case, x86 would take care of discovering everything it supports, instead of only completing what the native OS information. This may be useful if the native component is buggy on some platforms.

It is possible to prevent some components from being loaded by prefixing their name with – in the list. For instance x86, –pci will load the x86 component, then let hwloc load all the usual components except pci. A single component phase may also be blacklisted, for instance with -linux:io. hwloc\_topology\_set\_components() may also be used inside the program to prevent the loading of a specific component (or phases) for the target topology.

It is possible to prevent all remaining components from being loaded by placing stop in the environment variable. Only the components listed before this keyword will be enabled.

### 14.3 Loading components from plugins

Components may optionally be built as plugins so that the hwloc core library does not directly depend on their dependencies (for instance the libpciaccess library). - Plugin support may be enabled with the \--enable-plugins configure option. All components buildable as plugins will then be built as plugins. The configure option may be given a comma-separated list of component names to specify the exact list of

components to build as plugins.

Plugins are built as independent dynamic libraries that are installed in \$libdir/hwloc. All plugins found in this directory are loaded during topology\_init() (unless blacklisted in HWLOC\_PLUGINS\_BLACKLIST, see Environment Variables). A specific list of directories (colon-separated) to scan may be specified in the HWLOC\_PLUGINS\_PATH environment variable.

Note that loading a plugin just means that the corresponding component is registered to the hwloc core. Components are then only enabled if the topology configuration requests it, as explained in the previous sections.

Also note that plugins should carefully be enabled and used when embedding hwloc in another project, see Embedding hwloc in Other Software for details.

## 14.4 Existing components and plugins

All components distributed within hwloc are listed below. The list of actually available components may be listed at running with the HWLOC\_COMPONENTS\_VERBOSE environment variable (see Environment Variables).

- **linux** The official component for discovering CPU, memory and I/O devices on Linux. It discovers PCI devices without the help of external libraries such as libpciaccess, but requires the pci component for adding vendor/device names to PCI objects. It also discovers many kinds of Linux-specific OS devices.
- **aix**, **darwin**, **freebsd**, **hpux**, **netbsd**, **solaris**, **windows** Each officially supported operating system has its own native component, which is statically built when supported, and which is used by default.
- x86 The x86 architecture (either 32 or 64 bits) has its own component that may complete or replace the previously-found CPU information. It is statically built when supported.
- bgq This component is specific to IBM BlueGene/Q compute node (running CNK). It is built and enabled by default when \--host=powerpc64-bgq-linux is passed to configure (see How do I build hwloc for BlueGene/Q?).
- no\_os A basic component that just tries to detect the number of processing units in the system. It mostly serves on operating systems that are not natively supported. It is always statically built.
- pci PCI object discovery uses the external pciaccess library (aka libpciaccess); see I/O Devices. It may also annotate existing PCI devices with vendor and device names. It may be built as a plugin.
- **opencl** The OpenCL component creates co-processor OS device objects such as *opencl0d0* (first device of the first OpenCL platform) or *opencl1d3* (fourth device of the second platform). Only the AMD OpenCL implementation currently offers locality information. **It may be built as a plugin**.

- **cuda** This component creates co-processor OS device objects such as *cuda0* that correspond to NVIDIA GPUs used with CUDA library. **It may be built as a plugin**.
- **nvml** Probing the NVIDIA Management Library creates OS device objects such as *nvml0* that are useful for batch schedulers. It also detects the actual PCIe link bandwidth without depending on power management state and without requiring administrator privileges. **It may be built as a plugin**.
- gl Probing the NV-CONTROL X extension (NVCtrl library) creates OS device objects such as :0.0 corresponding to NVIDIA displays. They are useful for graphical applications that need to place computation and/or data near a rendering GPU. It may be built as a plugin.
- **synthetic** Synthetic topology support (see Synthetic topologies) is always built statically.
- xml XML topology import (see Importing and exporting topologies from/to XML files) is always built statically. It internally uses one of the XML backends (see libxml2 and minimalistic XML backends).
  - xml\_nolibxml is a basic and hwloc-specific XML import/export. It is always statically built.
  - xml\_libxml relies on the external libxml2 library for provinding a feature-complete XML import/export. It may be built as a plugin.

fake A dummy plugin that does nothing but is used for debugging plugin support.

# **Embedding hwloc in Other Software**

It can be desirable to include hwloc in a larger software package (be sure to check out the LICENSE file) so that users don't have to separately download and install it before installing your software. This can be advantageous to ensure that your software uses a known-tested/good version of hwloc, or for use on systems that do not have hwloc pre-installed.

When used in "embedded" mode, hwloc will:

- · not install any header files
- · not build any documentation files
- · not build or install any executables or tests
- not build libhwloc.\* -- instead, it will build libhwloc\_embedded.\*

There are two ways to put hwloc into "embedded" mode. The first is directly from the configure command line:

```
shell$ ./configure --enable-embedded-mode ...
```

The second requires that your software project uses the GNU Autoconf / Automake / Libtool tool chain to build your software. If you do this, you can directly integrate hwloc's m4 configure macro into your configure script. You can then invoke hwloc's configuration tests and build setup by calling an m4 macro (see below).

Although hwloc dynamic shared object plugins may be used in embedded mode, the embedder project will have to manually setup dlopen or libltdl in its build system so that hwloc can load its plugins at run time. Also, embedders should be aware of complications that can arise due to public and private linker namespaces (e.g., if the embedder project is loaded into a private namespace and then hwloc tries to dynamically load its plugins, such loading may fail since the hwloc plugins can't find the hwloc symbols they need). The embedder project is **strongly** advised not to use hwloc's dynamically loading plugins / dlopen / libltdl capability.

## 15.1 Using hwloc's M4 Embedding Capabilities

Every project is different, and there are many different ways of integrating hwloc into yours. What follows is *one* example of how to do it.

If your project uses recent versions Autoconf, Automake, and Libtool to build, you can use hwloc's embedded m4 capabilities. We have tested the embedded m4 with projects that use Autoconf 2.65, Automake 1.11.1, and Libtool 2.2.6b. Slightly earlier versions of may also work but are untested. Autoconf versions prior to 2.65 are almost certain to not work.

You can either copy all the config/hwloc\*m4 files from the hwloc source tree to the directory where your project's m4 files reside, or you can tell aclocal to find more m4 files in the embedded hwloc's "config" subdirectory (e.g., add "---lpath/to/embedded/hwloc/config" to your Makefile.am's ACLOCAL AMFLAGS).

The following macros can then be used from your configure script (only HWLOC\_SET-UP CORE *must* be invoked if using the m4 macros):

• HWLOC\_SETUP\_CORE(config-dir-prefix, action-upon-success, action-upon-failure, print\_banner\_or\_not): Invoke the hwloc configuration tests and setup the hwloc tree to build. The first argument is the prefix to use for AC\_OUTPUT files -- it's where the hwloc tree is located relative to \$top\_srcdir. Hence, if your embedded hwloc is located in the source tree at contrib/hwloc, you should pass [contrib/hwloc] as the first argument. If HWLOC\_SETUP\_CORE and the rest of configure completes successfully, then "make" traversals of the hwloc tree with standard Automake targets (all, clean, install, etc.) should behave as expected. For example, it is safe to list the hwloc directory in the SUBDIRS of a higher-level Makefile.am. The last argument, if not empty, will cause the macro to display an announcement banner that it is starting the hwloc core configuration tests.

HWLOC\_SETUP\_CORE will set the following environment variables and AC\_SUBST them: HWLOC\_EMBEDDED\_CFLAGS, HWLOC\_EMBEDDED\_CPPFLAGS, and HWLOC\_EMBEDDED\_LIBS. These flags are filled with the values discovered in the hwloc-specific m4 tests, and can be used in your build process as relevant. The \_CFLAGS, \_C-PPFLAGS, and \_LIBS variables are necessary to build libhwloc (or libhwloc\_embedded) itself.

HWLOC\_SETUP\_CORE also sets HWLOC\_EMBEDDED\_LDADD environment variable (and AC\_SUBSTs it) to contain the location of the libhwloc\_embedded.la convenience Libtool archive. It can be used in your build process to link an application or other library against the embedded hwloc library.

NOTE: If the HWLOC\_SET\_SYMBOL\_PREFIX macro is used, it must be invoked before HWLOC\_SETUP\_CORE.

 HWLOC\_BUILD\_STANDALONE: HWLOC\_SETUP\_CORE defaults to building hwloc in an "embedded" mode (described above). If HWLOC\_BUILD\_STAND-ALONE is invoked \*before\* HWLOC\_SETUP\_CORE, the embedded definitions will not apply (e.g., libhwloc.la will be built, not libhwloc embedded.la).

- HWLOC\_SET\_SYMBOL\_PREFIX(foo\_): Tells the hwloc to prefix all of hwloc's types and public symbols with "foo\_"; meaning that function hwloc\_init() becomes foo\_hwloc\_init(). Enum values are prefixed with an upper-case translation if the prefix supplied; HWLOC\_OBJ\_CORE becomes FOO\_hwloc\_OBJ\_CORE. This is recommended behavior if you are including hwloc in middleware -- it is possible that your software will be combined with other software that links to another copy of hwloc. If both uses of hwloc utilize different symbol prefixes, there will be no type/symbol clashes, and everything will compile, link, and run successfully. If you both embed hwloc without changing the symbol prefix and also link against an external hwloc, you may get multiple symbol definitions when linking your final library or application.
- HWLOC\_SETUP\_DOCS, HWLOC\_SETUP\_UTILS, HWLOC\_SETUP\_TESTS: These three macros only apply when hwloc is built in "standalone" mode (i.e.,
  they should NOT be invoked unless HWLOC\_BUILD\_STANDALONE has already
  been invoked).
- HWLOC\_DO\_AM\_CONDITIONALS: If you embed hwloc in a larger project and build it conditionally with Automake (e.g., if HWLOC\_SETUP\_CORE is invoked conditionally), you must unconditionally invoke HWLOC\_DO\_AM\_CONDITIONALS to avoid warnings from Automake (for the cases where hwloc is not selected to be built). This macro is necessary because hwloc uses some AM\_CONDITIONALS to build itself, and AM\_CONDITIONALS cannot be defined conditionally. Note that it is safe (but unnecessary) to call HWLOC\_DO\_AM\_CONDITIONALS even if HWLOC\_SETUP\_CORE is invoked unconditionally. If you are not using Automake to build hwloc, this macro is unnecessary (and will actually cause errors because it invoked AM \* macros that will be undefined).

**NOTE:** When using the HWLOC\_SETUP\_CORE m4 macro, it may be necessary to explicitly invoke AC\_CANONICAL\_TARGET (which requires config.sub and config.guess) and/or AC\_USE\_SYSTEM\_EXTENSIONS macros early in the configure script (e.g., after AC\_INIT but before AM\_INIT\_AUTOMAKE). See the Autoconf documentation for further information.

Also note that hwloc's top-level configure.ac script uses exactly the macros described above to build hwloc in a standalone mode (by default). You may want to examine it for one example of how these macros are used.

### 15.2 Example Embedding hwloc

Here's an example of integrating with a larger project named sandbox that already uses Autoconf, Automake, and Libtool to build itself:

```
# First, cd into the sandbox project source tree
shell$ cd sandbox
shell$ cp -r /somewhere/else/hwloc-<version> my-embedded-hwloc
shell$ edit Makefile.am
    1. Add "-Imy-embedded-hwloc/config" to ACLOCAL_AMFLAGS
    2. Add "my-embedded-hwloc" to SUBDIRS
```

- 3. Add "\$(HWLOC\_EMBEDDED\_LDADD)" and "\$(HWLOC\_EMBEDDED\_LIBS)" to sandbox's executable's LDADD line. The former is the name of the Libtool convenience library that hwloc will generate. The latter is any dependent support libraries that may be needed by \$(HWLOC\_EMBEDDED\_LDADD).
- 4. Add "\$(HWLOC\_EMBEDDED\_CFLAGS)" to AM\_CFLAGS
- 5. Add "\$(HWLOC\_EMBEDDED\_CPPFLAGS)" to AM\_CPPFLAGS

shell\$ edit configure.ac

- 1. Add "HWLOC\_SET\_SYMBOL\_PREFIX(sandbox\_hwloc\_)" line
- 2. Add "HWLOC\_SETUP\_CORE([my-embedded-hwloc], [happy=yes], [happy=no])" line
- 3. Add error checking for happy=no case

shell\$ edit sandbox.c

- 1. Add #include <hwloc.h>
- 2. Add calls to sandbox\_hwloc\_init() and other hwloc API functions

Now you can bootstrap, configure, build, and run the sandbox as normal -- all calls to "sandbox\_hwloc\_\*" will use the embedded hwloc rather than any system-provided copy of hwloc.

# **Frequently Asked Questions**

## 16.1 Concepts

#### 16.1.1 I only need binding, why should I use hwloc?

hwloc is its portable API that works on a variety of operating systems. It supports binding of threads, processes and memory buffers (see CPU binding and Memory binding). - Even if some features are not supported on some systems, using hwloc is much easier than reimplementing your own portability layer.

Moreover, hwloc provides knowledge of cores and hardware threads. It offers easy ways to bind tasks to individual hardware threads, or to entire multithreaded cores, etc. See How may I ignore symmetric multithreading, hyper-threading, etc. in hwloc? Most alternative software for binding do not even know whether each core is single-threaded, multithreaded or hyper-threaded. They would bind to individual threads without any way to know whether multiple tasks are in the same physical core.

However, using hwloc comes with an overhead since a topology must be loaded before gathering information and binding tasks or memory. Fortunately this overhead may be significantly reduced by filtering non-interesting information out of the topology. For instance the following code builds a topology that only contains Cores (explicitly filteredin below), hardware threads (PUs, cannot be filtered-out), NUMA nodes (cannot be filtered-out), and the root object (usually a Machine; the root cannot be removed without breaking the tree).

```
hwloc_topology_t topology;
hwloc_topology_init(&topology);
/* filter everything out */
hwloc_topology_set_all_types_filter(topology, HWLOC_TYPE_FILTER_KEEP_NONE);
/* filter Cores back in */
hwloc_topology_set_type_filter(topology, HWLOC_OBJ_CORE, HWLOC_TYPE_FILTER_KEEP_ALL);
hwloc_topology_load(topology);
```

However, one should remember that filtering such objects out removes locality information from the hwloc tree. For instance, we do not know anymore which PU is close to which NUMA node. This would be useful to applications that explicitly want to place

specific memory buffers close to specific tasks. Those applications just need to tell hwloc to keep Group objects that bring structure information:

```
hwloc_topology_set_type_filter(topology, HWLOC_OBJ_GROUP, HWLOC_TYPE_FILTER_KEEP_STRUCTURE);
```

Note that the default configuration is to keep all objects enabled, except I/Os and instruction caches.

#### 16.1.2 Should I use logical or physical/OS indexes? and how?

One of the original reasons why hwloc was created is that **physical/OS indexes** (obj->os\_index) are often crazy and unpredictable: logical processors numbers are usually non-contiguous (processors 0 and 1 are not physically close), they vary from one machine to another, and may even change after a BIOS or system update. This numbers make task placement hardly portable. Moreover some objects have no physical/OS numbers (caches), and some objects have non-unique numbers (core numbers are only unique within a socket). Physical/OS indexes are only guaranteed to exist and be unique for PU and NUMA nodes.

hwloc therefore introduces **logical indexes** (obj->logical\_index) which are portable, contiguous and logically ordered (based on the resource organization in the locality tree). In general, one should only use logical indexes and just let hwloc do the internal conversion when really needed (when talking to the OS and hardware).

hwloc developers recommends that users do not use physical/OS indexes unless they really know what they are doing. The main reason for still using physical/OS indexes is when interacting with non-hwloc tools such as numactl or taskset, or when reading hardware information from raw sources such as /proc/cpuinfo.

Istopo options -1 and -p may be used to switch between logical indexes (prefixed with L#) and physical/OS indexes (P#). Converting one into the other may also be achieved with hwloc-calc which may manipulate either logical or physical indexes as input or output. See also hwloc-calc.

```
# Convert PU with physical number 3 into logical number
$ hwloc-calc -I pu --physical-input --logical-output pu:3
5

# Convert a set of NUMA nodes from logical to physical
# (beware that the output order may not match the input order)
$ hwloc-calc -I numa --logical-input --physical-output numa:2-3 numa:7
0,2,5
```

# 16.1.3 hwloc is only a structural model, it ignores performance models, memory bandwidth, etc.?

hwloc is indeed designed to provide applications with a structural model of the platform. This is an orthogonal approach to describing the machine with performance models, for instance using memory bandwidth or latencies measured by benchmarks. We believe that both approaches are important for helping application make the most of the hardware.

16.1 Concepts 63

For instance, on a dual-processor host with four cores each, hwloc clearly shows which four cores are together. Latencies between all pairs of cores of the same processor are likely identical, and also likely lower than the latency between cores of different processors. However, the structural model cannot guarantee such implementation details. On the other side, performance models would reveal such details without always clearly identifying which cores are in the same processor.

The focus of hwloc is mainly of the structural modeling side. However, hwloc lets user adds performance information to the topology through distances (see Retrieve distances between objects and Add or remove distances between objects) or even custom annotations (see How do I annotate the topology with private notes?). hwloc may also use such distance information for grouping objects together (see hwloc only has a one-dimensional view of the architecture, it ignores distances? and What are these Group objects in my topology?).

# 16.1.4 hwloc only has a one-dimensional view of the architecture, it ignores distances?

hwloc places all objects in a tree. Each level is a one-dimensional view of a set of similar objects. All children of the same object (siblings) are assumed to be equally interconnected (same distance between any of them), while the distance between children of different objects (cousins) is supposed to be larger.

Modern machines exhibit complex hardware interconnects, so this tree may miss some information about the actual physical distances between objects. The hwloc topology may therefore be annotated with distance information that may be used to build a more realistic representation (multi-dimensional) of each level. For instance, there can be a distance matrix that representing the latencies between any pair of NUMA nodes if the BIOS and/or operating system reports them.

For more information about the distance API, see Retrieve distances between objects and Add or remove distances between objects.

#### 16.1.5 What are these Group objects in my topology?

hwloc comes with a set of predefined object types (Core, Package, NUMA node, - Caches) that match the vast majority of hardware platforms. The HWLOC\_OBJ\_G-ROUP type was designed for cases where this set is not sufficient. Groups may be used anywhere to add more structure information to the topology, for instance to show that 2 out of 4 NUMA nodes are actually closer than the others. When applicable, the subtype field describes why a Group was actually added (see also Normal attributes).

hwloc currently uses Groups for the following reasons:

- · NUMA parents when memory locality does not match any existing object.
- I/O parents when I/O locality does not match any existing object.
- · Distance-based groups made of close objects.

- AMD Bulldozer dual-core compute units (subtype is ComputeUnit, in the x86 backend), but these objects are usually merged with the L2 caches.
- Intel Extended Topology Enumeration levels (in the x86 backend).
- Windows processor groups (unless they contain a single NUMA node, or a single Package, etc.).
- IBM S/390 "Books" on Linux (subtype is Book).
- · AIX unknown hierarchy levels.

hwloc Groups are only kept if no other object has the same locality information. It means that a Group containing a single child is merged into that child. And a Group is merged into its parent if it is its only child. For instance a Windows processor group containing a single NUMA node would be merged with that NUMA node since it already contains the relevant hierarchy information.

When inserting a custom Group with hwloc\_hwloc\_topology\_insert\_group\_object(), this merging may be disabled by setting its dont\_merge attribute.

#### 16.1.6 What happens if my topology is asymmetric?

hwloc supports asymmetric topologies even if most platforms are usually symmetric. - For example, there could be different types of processors in a single machine, each with different numbers of cores, symmetric multithreading, or levels of caches.

In practice, asymmetric topologies mostly appear when intermediate groups are added for I/O affinity: on a 4-package machine, an I/O bus may be connected to 2 packages. These packages are below an additional Group object, while the other packages are not (see also What are these Group objects in my topology?).

To understand how hwloc manages such cases, one should first remember the meaning of levels and cousin objects. All objects of the same type are gathered as horizontal levels with a given depth. They are also connected through the cousin pointers of the hwloc\_obj structure. Object attribute (cache depth and type, group depth) are also taken in account when gathering objects as horizontal levels. To be clear: there will be one level for L1i caches, another level for L1d caches, another one for L2, etc.

If the topology is asymmetric (e.g., if a group is missing above some processors), a given horizontal level will still exist if there exist any objects of that type. However, some branches of the overall tree may not have an object located in that horizontal level. Note that this specific hole within one horizontal level does not imply anything for other levels. All objects of the same type are gathered in horizontal levels even if their parents or children have different depths and types.

See the diagram in Terms and Definitions for a graphical representation of such topologies.

Moreover, it is important to understand that a same parent object may have children of different types (and therefore, different depths). These children are therefore siblings (because they have the same parent), but they are *not* cousins (because they do not belong to the same horizontal level).

16.1 Concepts 65

16.1.7 What happens to my topology if I disable symmetric multithreading, hyper-threading, etc. in the system?

hwloc creates one PU (processing unit) object per hardware thread. If your machine supports symmetric multithreading, for instance Hyper-Threading, each Core object may contain multiple PU objects:

```
$ lstopo -
...

Core L#0
PU L#0 (P#0)
PU L#1 (P#2)
Core L#1
PU L#2 (P#1)
PU L#3 (P#3)
```

x86 machines usually offer the ability to disable hyper-threading in the BIOS. Or it can be disabled on the Linux kernel command-line at boot time, or later by writing in sysfs virtual files.

If you do so, the hwloc topology structure does not significantly change, but some PU objects will not appear anymore. No level will disappear, you will see the same number of Core objects, but each of them will contain a single PU now. The PU level does not disappear either (remember that hwloc topologies always contain a PU level at the bottom of the topology) even if there is a single PU object per Core parent.

```
$ lstopo -
...
Core L#0
PU L#0 (P#0)
Core L#1
PU L#1 (P#1)
```

# 16.1.8 How may I ignore symmetric multithreading, hyper-threading, etc. in hwloc?

First, see What happens to my topology if I disable symmetric multithreading, hyper-threading, etc. in the system? for more information about multithreading.

If you need to ignore symmetric multithreading in software, you should likely manipulate hwloc Core objects directly:

Whenever you want to bind a process or thread to a core, make sure you singlify its cpuset first, so that the task is actually bound to a single thread within this core (to avoid useless migrations).

```
/* bind on the second core */
hwloc_obj_t core = hwloc_get_obj_by_type(topology, HWLOC_OBJ_CORE, 1);
```

```
hwloc_cpuset_t set = hwloc_bitmap_dup(core->cpuset);
hwloc_bitmap_singlify(set);
hwloc_set_cpubind(topology, set, 0);
hwloc bitmap free(set);
```

With hwloc-calc or hwloc-bind command-line tools, you may specify that you only want a single-thread within each core by asking for their first PU object:

```
$ hwloc-calc core:4-7
0x0000ff00
$ hwloc-calc core:4-7.pu:0
0x00005500
```

When binding a process on the command-line, you may either specify the exact thread that you want to use, or ask hwloc-bind to singlify the cpuset before binding

```
$ hwloc-bind core:3.pu:0 -- echo "hello from first thread on core #3"
hello from first thread on core #3
...
$ hwloc-bind core:3 --single -- echo "hello from a single thread on core #3"
hello from a single thread on core #3
```

### 16.2 Advanced

# 16.2.1 I do not want hwloc to rediscover my enormous machine topology every time I rerun a process

Although the topology discovery is not expensive on common machines, its overhead may become significant when multiple processes repeat the discovery on large machines (for instance when starting one process per core in a parallel application). The machine topology usually does not vary much, except if some cores are stopped/restarted or if the administrator restrictions are modified. Thus rediscovering the whole topology again and again may look useless.

For this purpose, hwloc offers XML import/export and shared memory features.

XML lets you save the discovered topology to a file (for instance with the Istopo program) and reload it later by setting the HWLOC\_XMLFILE environment variable. The HWLO-C\_THISSYSTEM environment variable should also be set to 1 to assert that loaded file is really the underlying system.

Loading a XML topology is usually much faster than querying multiple files or calling multiple functions of the operating system. It is also possible to manipulate such XML files with the C programming interface, and the import/export may also be directed to memory buffer (that may for instance be transmitted between applications through a package). See also Importing and exporting topologies from/to XML files.

#### Note

The environment variable HWLOC\_THISSYSTEM\_ALLOWED\_RESOURCES may be used to load a XML topology that contains the entire machine and restrict it to the part that is actually available to the current process (e.g. when Linux Cgroup/Cpuset are used to restrict the set of resources). See Environment Variables.

16.2 Advanced 67

Shared-memory topologies consist in one process exposing its topology in a shared-memory buffer so that other processes (running on the same machine) may use it directly. This has the advantage of reducing the memory footprint since a single topology is stored in physical memory for multiple processes. However, it requires all processes to map this shared-memory buffer at the same virtual address, which may be difficult in some cases. This API is described in Sharing topologies between processes.

## 16.2.2 How many topologies may I use in my program?

hwloc lets you manipulate multiple topologies at the same time. However, these topologies consume memory and system resources (for instance file descriptors) until they are destroyed. It is therefore discouraged to open the same topology multiple times.

Sharing a single topology between threads is easy (see Thread Safety) since the vast majority of accesses are read-only.

If multiple topologies of different (but similar) nodes are needed in your program, have a look at How to avoid memory waste when manipulating multiple similar topologies?.

### 16.2.3 How to avoid memory waste when manipulating multiple similar topologies?

hwloc does not share information between topologies. If multiple similar topologies are loaded in memory, for instance the topologies of different identical nodes of a cluster, lots of information will be duplicated.

hwloc/diff.h (see also Topology differences) offers the ability to compute topology differences, apply or unapply them, or export/import to/from XML. However, this feature is limited to basic differences such as attribute changes. It does not support complex modifications such as adding or removing some objects.

#### 16.2.4 How do I annotate the topology with private notes?

Each hwloc object contains a userdata field that may be used by applications to store private pointers. This field is only valid during the lifetime of these container object and topology. It becomes invalid as soon the topology is destroyed, or as soon as the object disappears, for instance when restricting the topology. The userdata field is not exported/imported to/from XML by default since hwloc does not know what it contains. This behavior may be changed by specifying application-specific callbacks with hwloc\_topology\_set\_userdata\_export\_callback() and hwloc\_topology\_set\_userdata\_import\_callback().

Each object may also contain some *info* attributes (key name and value) that are setup by hwloc during discovery and that may be extended by the user with hwloc\_obj-\_add\_info() (see also Object attributes). Contrary to the userdata field which is unique, multiple info attributes may exist for each object, even with the same name. These attributes are always exported to XML. However, only character strings may be used as key names and values.

It is also possible to insert Misc objects with a custom name anywhere as a leaf of the topology (see Miscellaneous objects). And Misc objects may have their own userdata and info attributes just like any other object.

The hwloc-annotate command-line tool may be used for adding Misc objects and info attributes.

There is also a topology-specific userdata pointer that can be used to recognize different topologies by storing a custom pointer. It may be manipulated with hwloc\_topology\_set\_userdata().

#### 16.3 Caveats

#### 16.3.1 Why is hwloc slow?

Building a hwloc topology on a large machine may be slow because the discovery of hundreds of hardware cores or threads takes time (especially when reading thousands of sysfs files on Linux). Ignoring some objects (for instance caches) that aren't useful to the current application may improve this overhead (see I only need binding, why should I use hwloc?). One should also consider using XML (see I do not want hwloc to rediscover my enormous machine topology every time I rerun a process) to work around such issues.

Additionally, Istopo enables most hwloc objects and discovery flags by default so that the output topology is as precise as possible (while hwloc disables many of them by default). This includes I/O device discovery through PCI libraries as well as external libraries such as NVML. To speed up Istopo, you may disable such features with command-line options such as  $\--no-io$ .

When NVIDIA GPU probing is enabled with CUDA or NVML, one should make sure that the *Persistent* mode is enabled (with nvidia-smi -pm 1) to avoid significant GPU initialization overhead.

When AMD GPU discovery is enabled with OpenCL and hwloc is used remotely over ssh, some spurious round-trips on the network may significantly increase the discovery time. Forcing the DISPLAY environment variable to the remote X server display (usually: 0) instead of only setting the COMPUTE variable may avoid this.

Also remember that these components may be disabled at build-time with configure flags such as  $\ensuremath{\backslash} -- \text{disable-opencl}$ ,  $\ensuremath{\backslash} -- \text{disable-cuda}$  or  $\ensuremath{\backslash} -- \text{disable-nvml}$ , and at runtime with the environment variable HWLOC\_COMPONENTS=-opencl, -cuda, -nvml or with hwloc\_topology\_set\_components().

#### 16.3.2 Does hwloc require privileged access?

hwloc discovers the topology by querying the operating system. Some minor features may require privileged access to the operation system. For instance memory module discovery on Linux is reserved to root, and the entire PCI discovery on Solaris and BS-Ds requires access to some special files that are usually restricted to root (/dev/pci\* or /devices/pci\*).

16.3 Caveats 69

To workaround this limitation, it is recommended to export the topology as a XML file generated by the administrator (with the Istopo program) and make it available to all users (see Importing and exporting topologies from/to XML files). It will offer all discovery information to any application without requiring any privileged access anymore. Only the necessary hardware characteristics will be exported, no sensitive information will be disclosed through this XML export.

This XML-based model also has the advantage of speeding up the discovery because reading a XML topology is usually much faster than querying the operating system again.

The utility hwloc-dump-hwdata is also involved in gathering privileged information at boot time and making it available to non-privileged users (note that this may require a specific SELinux MLS policy module). However, it only applies to Intel Xeon Phi processors for now (see Why do I need hwloc-dump-hwdata for memory on Intel Xeon Phi processor?). See also HWLOC\_DUMPED\_HWDATA\_DIR in Environment Variables for details about the location of dumped files.

### 16.3.3 What should I do when hwloc reports "operating system" warnings?

When the operating system reports invalid locality information (because of either software or hardware bugs), hwloc may fail to insert some objects in the topology because they cannot fit in the already built tree of resources. If so, hwloc will report a warning like the following. The object causing this error is ignored, the discovery continues but the resulting topology will miss some objects and may be asymmetric (see also What happens if my topology is asymmetric?).

```
***********

* hwloc received invalid information from the operating system.

* L3 (cpuset 0x000003f0) intersects with NUMANode (P#0 cpuset 0x0000003f) without inclusion!

* Error occurred in topology.c line 940

* Please report this error message to the hwloc user's mailing list,

* along with the files generated by the hwloc-gather-topology script.

* hwloc will now ignore this invalid topology information and continue.
```

These errors are common on large AMD platforms because of BIOS and/or Linux kernel bugs causing invalid L3 cache information. In the above example, the hardware reports a L3 cache that is shared by 2 cores in the first NUMA node and 4 cores in the second NUMA node. That's wrong, it should actually be shared by all 6 cores in a single NUMA node. The resulting topology will miss some L3 caches.

If your application does not care about cache sharing, or if you do not plan to request cache-aware binding in your process launcher, you may likely ignore this error (and hide it by setting HWLOC\_HIDE\_ERRORS=1 in your environment).

Some platforms report similar warnings about conflicting Packages and NUMANodes.

On x86 hosts, passing HWLOC\_COMPONENTS=x86 in the environment may workaround some of these issues by switching to a different way to discover the topology.

Upgrading the BIOS and/or the operating system may help. Otherwise, as explained in the message, reporting this issue to the hwloc developers (by sending the tarball that is generated by the hwloc-gather-topology script on this platform) is a good way to make sure that this is a software (operating system) or hardware bug (BIOS, etc).

See also Questions and Bugs. Opening an issue on GitHub automatically displays hints on what information you should provide when reporting such bugs.

#### 16.3.4 Why does Valgrind complain about hwloc memory leaks?

If you are debugging your application with Valgrind, you want to avoid memory leak reports that are caused by hwloc and not by your program.

hwloc itself is often checked with Valgrind to make sure it does not leak memory. - However, some global variables in hwloc dependencies are never freed. For instance libz allocates its global state once at startup and never frees it so that it may be reused later. Some libxml2 global state is also never freed because hwloc does not know whether it can safely ask libxml2 to free it (the application may also be using libxml2 outside of hwloc).

These unfreed variables cause leak reports in Valgrind. hwloc installs a Valgrind *sup-pressions* file to hide them. You should pass the following command-line option to - Valgrind to use it:

 $-- {\tt suppressions=/path/to/hwloc-valgrind.supp}$ 

### 16.4 Platform-specific

## 16.4.1 How do I find the local MCDRAM NUMA node on Intel Xeon Phi processor?

Intel Xeon Phi processors introduced a new memory architecture by possibly having two distinct local memories: some normal memory (DDR) and some high-bandwidth on-package memory (MCDRAM). Processors can be configured in various clustering modes to have up to 4 *Clusters*. Moreover, each *Cluster* (quarter, half or whole processor) of the processor may have its own local parts of the DDR and of the MCDRAM. This memory and clustering configuration may be probed by looking at MemoryMode and ClusterMode attributes, see Hardware Platform Information and doc/examples/get-knl-modes.c in the source directory.

Starting with version 2.0, hwloc properly exposes this memory configuration. DDR and MCDRAM are attached as two memory children of the same parent, DDR first, and MCDRAM second if any. Depending on the processor configuration, that parent may be a Package, a Cache, or a Group object of type Cluster.

Hence cores may have one or two local NUMA nodes, listed by the core nodeset. An application may allocate local memory from a core by using that nodeset. The operating system will actually allocate from the DDR when possible, or fallback to the MCDRAM.

To allocate specifically on one of these memories, one should walk up the parent pointers until finding an object with some memory children. Looking at these memory children.

dren will give the DDR first, then the MCDRAM if any. Their nodeset may then be used for allocating or binding memory buffers.

One may also traverse the list of NUMA nodes until finding some whose cpuset matches the target core or PUs. The MCDRAM NUMA nodes may be identified thanks to the subtype field which is set to MCDRAM.

Command-line tools such as hwloc-bind may bind memory on the MCDRAM by using the *hbm* keyword. For instance, to bind on the first MCDRAM NUMA node:

```
$ hwloc-bind --membind --hbm numa:0 -- myprogram
$ hwloc-bind --membind numa:0 -- myprogram
```

# 16.4.2 Why do I need hwloc-dump-hwdata for memory on Intel Xeon Phi processor?

Intel Xeon Phi processors may use the on-package memory (MCDRAM) as either memory or a memory-side cache (reported as a L3 cache by hwloc by default, see HWL-OC\_KNL\_MSCACHE\_L3 in Environment Variables). There are also several clustering modes that significantly affect the memory organization (see How do I find the local MCDRAM NUMA node on Intel Xeon Phi processor? for more information about these modes). Details about these are currently only available to privileged users. Without them, hwloc relies on a heuristic for guessing the modes.

The hwloc-dump-hwdata utility may be used to dump this privileged binary information into human-readable and world-accessible files that the hwloc library will later load. - The utility should usually run as root once during boot, in order to update dumped information (stored under /var/run/hwloc by default) in case the MCDRAM or clustering configuration changed between reboots.

When SELinux MLS policy is enabled, a specific hwloc policy module may be required so that all users get access to the dumped files (in /var/run/hwloc by default). One may use hwloc policy files from the SELinux Reference Policy at https://github.-com/TresysTechnology/refpolicy-contrib (see also the documentation at https://github.com/TresysTechnology/refpolicy/wiki/-GettingStarted).

hwloc-dump-hwdata requires dmi-sysfs kernel module loaded.

The utility is currently unneeded on platforms without Intel Xeon Phi processors.

See HWLOC\_DUMPED\_HWDATA\_DIR in Environment Variables for details about the location of dumped files.

#### 16.4.3 How do I build hwloc for BlueGene/Q?

IBM BlueGene/Q machines run a standard Linux on the login/frontend nodes and a custom CNK (*Compute Node Kernel*) on the compute nodes.

To discover the topology of a login/frontend node, hwloc should be configured as usual, without any BlueGene/Q-specific option.

However, one would likely rather discover the topology of the compute nodes where parallel jobs are actually running. If so, hwloc must be cross-compiled with the following configuration line:

```
./configure --host=powerpc64-bgq-linux --disable-shared --enable-static \ CPPFLAGS='-I/bgsys/drivers/ppcfloor -I/bgsys/drivers/ppcfloor/spi/include/kernel/cnk/'
```

CPPFLAGS may have to be updated if your platform headers are installed in a different directory.

#### 16.4.4 How do I build hwloc for Windows?

hwloc releases are available as pre-built ZIPs for Windows on both 32bits and 64bits x86 platforms. They are built using MSYS2 and MinGW on a Windows host. Such an environment allows using the Unix-like configure, make and make install steps without having to tweak too many variables or options. One may look at contrib/ci.inria.fr/job-3-mingw.sh in the hwloc repository for an example used for nightly testing.

hwloc releases also contain a basic Microsoft Visual Studio solution under contrib/windows/.

#### 16.4.5 How to get useful topology information on NetBSD?

The NetBSD (and FreeBSD) backend uses x86-specific topology discovery (through the x86 component). This implementation requires CPU binding so as to query topology information from each individual logical processor. This means that hwloc cannot find any useful topology information unless user-level process binding is allowed by the NetBSD kernel. The security.models.extensions.user\_set\_cpu\_affinity sysctl variable must be set to 1 to do so. Otherwise, only the number of logical processors will be detected.

#### 16.4.6 Why does binding fail on AIX?

The AIX operating system requires specific user capabilities for attaching processes to resource sets (CAP\_NUMA\_ATTACH). Otherwise functions such as <a href="https://hww.numer.nume

This capability must also be inherited (through the additional CAP\_PROPAGATE capability) if you plan to bind a process before forking another process, for instance with hwloc-bind.

These capabilities may be given by the administrator with:

```
chuser "capabilities=CAP_PROPAGATE, CAP_NUMA_ATTACH" <username>
```

## 16.5 Compatibility between hwloc versions

#### 16.5.1 How do I handle API changes?

The hwloc interface is extended with every new major release. Any application using the hwloc API should be prepared to check at compile-time whether some features are available in the currently installed hwloc distribution.

For instance, to check whether the hwloc version is at least 2.0, you should use:

```
#include <hwloc.h>
#if HWLOC_API_VERSION >= 0x00020000
...
#endif
```

To check for the API of release X.Y.Z at build time, you may compare HWLOC\_API\_V-ERSION with (X < < 16) + (Y < < 8) + Z.

For supporting older releases that do not have HWLOC\_OBJ\_NUMANODE and HWLO-C\_OBJ\_PACKAGE yet, you may use:

```
#include <hwloc.h>
#if HWLOC_API_VERSION < 0x00010b00
#define HWLOC_OBJ_NUMANODE HWLOC_OBJ_NODE
#define HWLOC_OBJ_PACKAGE HWLOC_OBJ_SOCKET
#endif</pre>
```

Once a program is built against a hwloc library, it may also dynamically link with compatible libraries from other hwloc releases. The version of that runtime library may be queried with hwloc\_get\_api\_version(). See How do I handle ABI breaks? for using this function for testing ABI compatibility.

#### 16.5.2 What is the difference between API and library version numbers?

HWLOC\_API\_VERSION is the version of the API. It changes when functions are added, modified, etc. However it does not necessarily change from one release to another. For instance, two releases of the same series (e.g. 2.0.3 and 2.0.4) usually have the same HWLOC\_API\_VERSION ( $0 \times 0 0 0 2 0 0 0 0$ ). However their HWLOC\_VERSION strings are different ("2.0.3" and "2.0.4" respectively).

#### 16.5.3 How do I handle ABI breaks?

The hwloc interface was deeply modified in release 2.0 to fix several issues of the 1.x interface (see Upgrading to the hwloc 2.0 API and the NEWS file in the source directory for details). The ABI was broken, which means **applications must be recompiled against the new 2.0 interface**.

To check that you are not mixing old/recent headers with a recent/old runtime library, check the major revision number in the API version:

```
#include <hwloc.h>
  unsigned version = hwloc_get_api_version();
  if ((version >> 16) != (HWLOC_API_VERSION >> 16)) {
    fprintf(stderr,
```

```
"%s compiled for hwloc API 0x%x but running on library API 0x%x.\n"
    "You may need to point LD_LIBRARY_PATH to the right hwloc library.\n"
    "Aborting since the new ABI is not backward compatible.\n",
    callname, HWLOC_API_VERSION, version);
    exit(EXIT_FAILURE);
}
```

#### To specifically detect v2.0 issues:

```
#include <hwloc.h>
#if HWLOC_API_VERSION >= 0x00020000
   /* headers are recent */
   if (hwloc_get_api_version() < 0x20000)
        ... error out, the hwloc runtime library is older than 2.0 ...
#else
   /* headers are pre-2.0 */
   if (hwloc_get_api_version() >= 0x20000)
        ... error out, the hwloc runtime library is more recent than 2.0 ...
#endif
```

In theory, library sonames prevent linking with incompatible libraries. However custom hwloc installations or improperly configured build environments may still lead to such issues. Hence running one of the above (cheap) checks before initializing hwloc topology may be useful.

#### 16.5.4 Are XML topology files compatible between hwloc releases?

XML topology files are forward-compatible: a XML file may be loaded by a hwloc library that is more recent than the hwloc release that exported that file.

However, hwloc XMLs are not always backward-compatible: Topologies exported by hwloc 2.x cannot be imported by 1.x by default (see XML changes for working around such issues). There are also some corner cases where backward compatibility is not guaranteed because of changes between major releases (for instance 1.11 XMLs could not be imported in 1.10).

XMLs are exchanged at runtime between some components of the HPC software stack (for instance the resource managers and MPI processes). Building all these components on the same (cluster-wide) hwloc installation is a good way to avoid such incompatibilities.

#### 16.5.5 Are synthetic strings compatible between hwloc releases?

Synthetic strings (see Synthetic topologies) are forward-compatible: a synthetic string generated by a release may be imported by future hwloc libraries.

However they are often not backward-compatible because new details may have been added to synthetic descriptions in recent releases. Some flags may be given to <a href="https://hww.nuber.compatible.com/hwloc-topology\_export\_synthetic">hwloc-topology\_export\_synthetic</a>() to avoid such details and stay backward compatible.

# 16.5.6 Is it possible to share a shared-memory topology between different hwloc releases?

Shared-memory topologies (see Sharing topologies between processes) have strong requirements on compatibility between hwloc libraries. Adopting a shared-memory topology fails if it was exported by a non-compatible hwloc release. Releases with same major revision are usually compatible (e.g. hwloc 2.0.4 may adopt a topology exported by 2.0.3) but different major revisions may be incompatible (e.g. hwloc 2.1.0 cannot adopt from 2.0.x).

Topologies are shared at runtime between some components of the HPC software stack (for instance the resource managers and MPI processes). Building all these components on the same (system-wide) hwloc installation is a good way to avoid such incompatibilities.

# Upgrading to the hwloc 2.0 API

See Compatibility between hwloc versions for detecting the hwloc version that you are compiling and/or running against.

# 17.1 New Organization of NUMA nodes and Memory

#### 17.1.1 Memory children

In hwloc v1.x, NUMA nodes were inside the tree, for instance Packages contained 2 NUMA nodes which contained a L3 and several cache.

Starting with hwloc v2.0, NUMA nodes are not in the main tree anymore. They are attached under objects as  $Memory\ Children$  on the side of normal children. This memory children list starts at obj->memory\_first\_child and its size is obj->memory\_arity. Hence there can now exist two local NUMA nodes, for instance on Intel Xeon Phi processors.

The normal list of children (starting at obj->first\_child, ending at obj->last\_child, of size obj->arity, and available as the array obj->children) now only contains CPU-side objects: PUs, Cores, Packages, Caches, Groups, Machine and System. hwloc\_get\_next\_child() may still be used to iterate over all children of all lists.

Hence the CPU-side hierarchy is built using normal children, while memory is attached to that hierarchy depending on its affinity.

### 17.1.2 Examples

 a UMA machine with 2 packages and a single NUMA node is now modeled as a "Machine" object with two "Package" children and one "NUMANode" memory children (displayed first in Istopo below):

```
Machine (1024MB total)
NUMANode L#0 (P#0 1024MB)
```

```
Package L#0

Core L#0 + PU L#0 (P#0)

Core L#1 + PU L#1 (P#1)

Package L#1

Core L#2 + PU L#2 (P#2)

Core L#3 + PU L#3 (P#3)
```

• a machine with 2 packages with one NUMA node and 2 cores in each is now:

```
Machine (2048MB total)
Package L#0
NUMANode L#0 (P#0 1024MB)
Core L#0 + PU L#0 (P#0)
Core L#1 + PU L#1 (P#1)
Package L#1
NUMANode L#1 (P#1 1024MB)
Core L#2 + PU L#2 (P#2)
Core L#3 + PU L#3 (P#3)
```

 if there are two NUMA nodes per package, a Group object may be added to keep cores together with their local NUMA node:

```
Machine (4096MB total)

Package L#0

Group0 L#0

NUMANode L#0 (P#0 1024MB)

Core L#0 + PU L#0 (P#0)

Core L#1 + PU L#1 (P#1)

Group0 L#1

NUMANode L#1 (P#1 1024MB)

Core L#2 + PU L#2 (P#2)

Core L#3 + PU L#3 (P#3)

Package L#1

[...]
```

 if the platform has L3 caches whose localities are identical to NUMA nodes, -Groups aren't needed:

```
Machine (4096MB total)

Package L#0

L3 L#0 (16MB)

NUMANode L#0 (P#0 1024MB)

Core L#0 + PU L#0 (P#0)

Core L#1 + PU L#1 (P#1)

L3 L#1 (16MB)

NUMANode L#1 (P#1 1024MB)

Core L#2 + PU L#2 (P#2)

Core L#3 + PU L#3 (P#3)

Package L#1

[...]
```

#### 17.1.3 NUMA level and depth

NUMA nodes are not in "main" tree of normal objects anymore. Hence, they don't have a meaningful depth anymore (like I/O and Misc objects). They have a virtual (negative) depth (HWLOC\_TYPE\_DEPTH\_NUMANODE) so that functions manipulating depths and level still work, and so that we can still iterate over the level of NUMA nodes just like for any other level.

For instance we can still use lines such as

```
int depth = hwloc_get_type_depth(topology, HWLOC_OBJ_NUMANODE);
hwloc_obj_t obj = hwloc_get_obj_by_type(topology, HWLOC_OBJ_NUMANODE, 4);
hwloc_obj_t node = hwloc_get_next_obj_by_depth(topology, HWLOC_TYPE_DEPTH_NUMANODE, prev);
```

The NUMA depth should not be compared with others. An unmodified code that still compares NUMA and Package depths (to find out whether Packages contain NUMA or the contrary) would now always assume Packages contain NUMA (because the NUMA depth is negative).

However, the depth of the Normal parents of NUMA nodes may be used instead. In the last example above, NUMA nodes are attached to L3 caches, hence one may compare the depth of Packages and L3 to find out that NUMA nodes are contained in Packages. This depth of parents may be retrieved with hwloc\_get\_memory\_parents\_depth(). However, this function may return HWLOC\_TYPE\_DEPTH\_MULTIPLE on future platforms if NUMA nodes are attached to different levels.

### 17.1.4 Finding Local NUMA nodes and looking at Children and Parents

Applications that walked up/down to find NUMANode parent/children must now be updated. Instead of looking directly for a NUMA node, one should now look for an object that has some memory children. NUMA node(s) will be be attached there. For instance, when looking for a NUMA node above a given core core:

```
hwloc_obj_t parent = core->parent;
while (parent && !parent->memory_arity)
  parent = parent->parent; /* no memory child, walk up */
if (parent)
  /* use parent->memory_first_child (and its siblings if there are multiple local NUMA nodes) */
```

The list of local NUMA nodes (usually a single one) is also described by the nodeset attribute of each object (which contains the physical indexes of these nodes). Iterating over the NUMA level is also an easy way to find local NUMA nodes:

```
hwloc_obj_t tmp = NULL;
while ((tmp = hwloc_get_next_obj_by_type(topology, HWLOC_OBJ_NUMANODE, tmp)) != NULL) {
  if (hwloc_bitmap_isset(obj->nodeset, tmp->os_index))
    /* tmp is a NUMA node local to obj, use it */
}
```

Similarly finding objects that are close to a given NUMA nodes should be updated too. Instead of looking at the NUMA node parents/children, one should now find a Normal parent above that NUMA node, and then look at its parents/children as usual:

```
hwloc_obj_t tmp = obj->parent;
while (hwloc_obj_type_is_memory(tmp))
  tmp = tmp->parent;
/* now use tmp instead of obj */
```

To avoid such hwloc v2.x-specific and NUMA-specific cases in the code, a **generic lookup for any kind of object, including NUMA nodes**, might also be implemented by iterating over a level. For instance finding an object of type type which either contains or is included in object obj can be performed by traversing the level of that type and comparing CPU sets:

```
hwloc_obj_t tmp = NULL;
```

```
while ((tmp = hwloc_get_next_obj_by_type(topology, type, tmp)) != NULL) {
  if (hwloc_bitmap_intersects(tmp->cpuset, obj->cpuset))
    /* tmp matches, use it */
}
```

This generic lookup works whenever type or obj are Normal or Memory objects since both have CPU sets. Moreover, it is compatible with the hwloc v1.x API.

## 17.2 4 Kinds of Objects and Children

#### 17.2.1 I/O and Misc children

I/O children are not in the main object children list anymore either. They are in the list starting at obj->io\_first\_child and whose size if obj->io\_arity.

Misc children are not in the main object children list anymore. They are in the list starting at obj->misc\_first\_child nd whose size if obj->misc\_arity.

See hwloc obj for details about children lists.

hwloc get next child() may still be used to iterate over all children of all lists.

#### 17.2.2 Kinds of objects

Given the above, objects may now be of 4 kinds:

- Normal (everything not listed below, including Machine, Package, Core, PU, CPU Caches, etc);
- Memory (currently NUMA nodes or Memory-side Caches), attached to parents as Memory children;
- I/O (Bridges, PCI and OS devices), attached to parents as I/O children;
- · Misc objects, attached to parents as Misc children.

See <a href="hwloc\_obj">hwloc\_obj</a> for details about children lists.

For a given object type, the kind may be found with hwloc\_obj\_type\_is\_normal(), hwloc\_obj\_type\_is\_memory(), hwloc\_obj\_type\_is\_normal(), or comparing with HWLOC\_OB-J\_MISC.

Normal and Memory objects have (non-NULL) CPU sets and nodesets, while I/O and Misc objects don't have any sets (they are NULL).

### 17.3 HWLOC\_OBJ\_CACHE replaced

Instead of a single HWLOC\_OBJ\_CACHE, there are now 8 types HWLOC\_OBJ\_L1C-ACHE, ..., HWLOC\_OBJ\_L5CACHE, HWLOC\_OBJ\_L1ICACHE, ..., HWLOC\_OBJ\_L3-ICACHE.

Cache object attributes are unchanged.

hwloc\_get\_cache\_type\_depth() is not needed to disambiguate cache types anymore since new types can be passed to hwloc\_get\_type\_depth() without ever getting HWLO-C TYPE DEPTH MULTIPLE anymore.

hwloc\_obj\_type\_is\_cache(), hwloc\_obj\_type\_is\_dcache() and hwloc\_obj\_type\_is\_icache() may be used to check whether a given type is a cache, data/unified cache or instruction cache.

# 17.4 allowed\_cpuset and allowed\_nodeset only in the main topology

Objects do not have allowed\_cpuset and allowed\_nodeset anymore. They are only available for the entire topology using hwloc\_topology\_get\_allowed\_cpuset() and hwloc topology get allowed nodeset().

As usual, those are only needed when the INCLUDE\_DISALLOWED topology flag is given, which means disallowed objects are kept in the topology. If so, one may find out whether some PUs inside an object is allowed by checking

```
hwloc_bitmap_intersects(obj->cpuset, hwloc_topology_get_allowed_cpuset(topology))
```

Replace cpusets with nodesets for NUMA nodes. To find out which ones, replace intersects() with and() to get the actual intersection.

# 17.5 Object depths are now signed int

obj->depth as well as depths given to functions such as hwloc\_get\_obj\_by\_depth() or returned by hwloc\_topology\_get\_depth() are now signed int.

Other depth such as cache-specific depth attribute are still unsigned.

# 17.6 Memory attributes become NUMANode-specific

Memory attributes such as obj->memory.local\_memory are now only available in NUMANode-specific attributes in obj->attr->numanode.local\_memory.

obj->memory.total\_memory is available in all objects as obj->total\_-memory.

See hwloc\_obj\_attr\_u::hwloc\_numanode\_attr\_s and hwloc\_obj for details.

# 17.7 Topology configuration changes

The old ignoring API as well as several configuration flags are replaced with the new filtering API, see hwloc topology set type filter() and its variants, and hwloc type -

filter\_e for details.

hwloc\_topology\_ignore\_type(),
 hwloc\_topology\_ignore\_type\_keep\_structure()
 and hwloc\_topology\_ignore\_all\_keep\_structure()
 are respectively superseded by

```
hwloc_topology_set_type_filter(topology, type, HWLOC_TYPE_FILTER_KEEP_NONE); hwloc_topology_set_type_filter(topology, type, HWLOC_TYPE_FILTER_KEEP_STRUCTURE); hwloc_topology_set_all_types_filter(topology, HWLOC_TYPE_FILTER_KEEP_STRUCTURE);
```

Also, the meaning of KEEP\_STRUCTURE has changed (only entire levels may be ignored, instead of single objects), the old behavior is not available anymore.

HWLOC\_TOPOLOGY\_FLAG\_ICACHES is superseded by

```
hwloc_topology_set_icache_types_filter(topology, HWLOC_TYPE_FILTER_KEEP_ALL);
```

HWLOC\_TOPOLOGY\_FLAG\_WHOLE\_IO, HWLOC\_TOPOLOGY\_FLAG\_IO\_DEVICES and HWLOC\_TOPOLOGY\_FLAG\_IO\_BRIDGES replaced.
 To keep all I/O devices (PCI, Bridges, and OS devices), use:

```
hwloc_topology_set_io_types_filter(topology, HWLOC_TYPE_FILTER_KEEP_ALL);
```

To only keep important devices (Bridges with children, common PCI devices and OS devices):

```
hwloc_topology_set_io_types_filter(topology, HWLOC_TYPE_FILTER_KEEP_IMPORTANT);
```

# 17.8 XML changes

- 2.0 XML files are not compatible with 1.x
- 2.0 can load 1.x files, but only NUMA distances are imported. Other distance matrices are ignored (they were never used by default anyway).
- 2.0 can export 1.x-compatible files, but only distances attached to the root object are exported (i.e. distances that cover the entire machine). Other distance matrices are dropped (they were never used by default anyway).

Users are advised to negociate hwloc versions between exporter and importer: If the importer isn't 2.x, the exporter should export to 1.x. Otherwise, things should work by default.

Hence hwloc\_topology\_export\_xml() and hwloc\_topology\_export\_xmlbuffer() have a new flags argument. to force a hwloc-1.x-compatible XML export.

- If both always support 2.0, don't pass any flag.
- When the importer uses hwloc 1.x, export with HWLOC\_TOPOLOGY\_EXPORT-\_XML\_FLAG\_V1. Otherwise the importer will fail to import.
- When the exporter uses hwloc 1.x, it cannot pass any flag, and a 2.0 importer can import without problem.

```
#if HWLOC_API_VERSION >= 0x20000
  if (need 1.x compatible XML export)
    hwloc_topology_export_xml(...., HWLOC_TOPOLOGY_EXPORT_XML_FLAG_V1);
  else /* need 2.x compatible XML export */
    hwloc_topology_export_xml(...., 0);
#else
  hwloc_topology_export_xml(....);
#endif
```

Additionally, hwloc\_topology\_diff\_load\_xml(), hwloc\_topology\_diff\_load\_xmlbuffer(), hwloc\_topology\_diff\_export\_xml(), hwloc\_topology\_diff\_export\_xmlbuffer() and hwloc\_topology\_diff\_destroy() lost the topology argument: The first argument (topology) isn't needed anymore.

# 17.9 Distances API totally rewritten

The new distances API is in hwloc/distances.h.

Distances are not accessible directly from objects anymore. One should first call hwloc-\_distances\_get() (or a variant) to retrieve distances (possibly with one call to get the number of available distances structures, and another call to actually get them). Then it may consult these structures, and finally release them.

The set of object involved in a distances structure is specified by an array of objects, it may not always cover the entire machine or so.

# 17.10 Return values of functions

Bitmap functions (and a couple other functions) can return errors (in theory).

Most bitmap functions may have to reallocate the internal bitmap storage. In v1.x, they would silently crash if realloc failed. In v2.0, they now return an int that can be negative on error. However, the preallocated storage is 512 bits, hence realloc will not even be used unless you run hwloc on machines with larger PU or NUMAnode indexes.

hwloc\_obj\_add\_info(), hwloc\_cpuset\_from\_nodeset() and hwloc\_cpuset\_from\_nodeset() also return an int, which would be -1 in case of allocation errors.

# 17.11 Misc API changes

- hwloc\_type\_sscanf() extends hwloc\_obj\_type\_sscanf() by passing a union hwlocobj\_attr\_u which may receive Cache, Group, Bridge or OS device attributes.
- hwloc\_type\_sscanf\_as\_depth() is also added to directly return the corresponding level depth within a topology.
- hwloc\_topology\_insert\_misc\_object\_by\_cpuset() is replaced with hwloc\_-topology\_alloc\_group\_object() and hwloc\_topology\_insert\_group\_object().

hwloc\_topology\_insert\_misc\_object\_by\_parent() is replaced with hwloc\_topology\_insert\_misc\_object().

# 17.12 API removals and deprecations

- HWLOC\_OBJ\_SYSTEM removed: The root object is always HWLOC\_OBJ\_MA-CHINE
- \_membind\_nodeset() memory binding interfaces deprecated: One should use the variant without \_nodeset suffix and pass the HWLOC\_MEMBIND\_BYNODESET flag.
- HWLOC\_MEMBIND\_REPLICATE removed: no supported operating system supports it anymore.
- hwloc\_obj\_snprintf() removed because it was long-deprecated by hwloc\_obj\_-type\_snprintf() and hwloc\_obj\_attr\_snprintf().
- hwloc\_obj\_type\_sscanf() deprecated, hwloc\_obj\_type\_of\_string() removed.
- hwloc\_cpuset\_from/to\_nodeset\_strict() deprecated: Now useless since all topologies are NUMA. Use the variant without the \_strict suffix
- hwloc\_distribute() and hwloc\_distributev() removed, deprecated by hwloc\_distrib().
- The Custom interface (hwloc\_topology\_set\_custom(), etc.) was removed, as well as the corresponding command-line tools (hwloc-assembler, etc.). Topologies always start with object with valid cpusets and nodesets.
- obj->online\_cpuset removed: Offline PUs are simply listed in the complete\_cpuset as previously.
- obj->os level removed.

# **Network Locality (netloc)**

Portable abstraction of network topologies for high-performance computing.

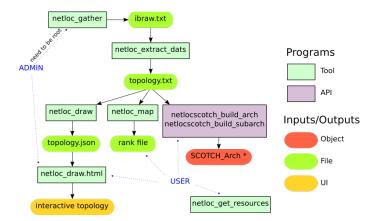
The netloc documentation spans of these sections:

- · Network Locality (netloc), this section below
- · Netloc with Scotch

# 18.1 Netloc Summary

The Portable Network Locality (netloc) software package provides network topology discovery tools, and an abstract representation of those networks topologies for a range of network types and configurations. It is provided as a companion to the Portable - Hardware Locality (hwloc) package. These two software packages work together to provide a comprehensive view of the HPC system topology, spanning from the processor cores in one server to the cores in another - including the complex network(s) in between.

Towards this end, netloc is divided into two sets of components. The first tools are for the admin to extract the information about the topology of the machines with topology discovery tools for each network type and discovery technique (called readers). The second set of tools is for the user to exploit the collected information: to display the topology or create a topology-aware mapping of the processes of an application.



# 18.1.1 Supported Networks

For now, only InfiniBand (See Setup) is supported, but it is planned to be extended it very soon.

# 18.2 Netloc Installation

The generic installation procedure for both hwloc and netloc is described in Installation.

Note that netloc is currently not supported on as many platforms as the original hwloc project. netloc is enabled by default when supported, or can be disabled by passing  $\-\text{disable-netloc}$  to the configure command-line.

# **18.3** Setup

To use Netloc tools, we need two steps. The first step consists in getting information about network directly from tools distributed by manufacturers. For Infiniband, for instance, this operation needs privileges to access to the network device. For this step we have wrappers in Netloc that will call the right tools with the right options.

The second step will transform the raw files generated by manufacturer tools, into files in a format readable by Netloc tools, and that will not depend on network technologies.

To be clear, let's take an example with Infiniband. This first step is handled by netloc\_\_ib\_gather\_raw that will call ibnetdiscover and ibroutes tools to generate the necessary raw data files. The step has to be run by an administrator, since the Infiniband tools need to access to the network device.

```
shell$ netloc_ib_gather_raw --help
Usage: netloc_ib_gather_raw [options] <outdir>
  Dumps topology information to <outdir>/ib-raw/
  Subnets are guessed from the <outdir>/hwloc/ directory where
  the hwloc XML exports of some nodes are stored.
Options:
```

18.3 Setup 87

```
--sudo
   Pass sudo to internal ibnetdiscover and ibroute invocations.
   Useful when the entire script cannot run as root.
 --hwloc-dir <dir>
   Use <dir> instead of <outdir>/hwloc/ for hwloc XML exports.
 --force-subnet [<subnet>:]<board>:<port> to force the discovery
   Do not guess subnets from hwloc XML exports.
   Force discovery on local board <board> port <port>
   and optionally force the subnet id <subnet>
   instead of reading it from the first GID.
   Examples: --force-subnet mlx4_0:1
              --force-subnet fe80:0000:0000:0000:mlx4_0:1
 --ibnetdiscover /path/to/ibnetdiscover
 --ibroute /path/to/ibroute
    Specify exact location of programs. Default is /usr/bin/<program>
 --sleep <n>
   Sleep for <n> seconds between invocations of programs probing the network
 --ignore-errors
    Ignore errors from ibnetdiscover and ibroute, assume their outputs are ok
 --force -f
   Always rediscover to overwrite existing files without asking
 --verbose -v
   Add verbose messages
 --dry-run
   Do not actually run programs or modify anything
 --help -h
   Show this help
shell$ ./netloc_ib_gather_raw /home/netloc/data
WARNING: Not running as root.
Using /home/netloc/data/hwloc as hwloc lstopo XML directory.
Exporting local node hwloc XML...
 Running lstopo-no-graphics...
Found 1 subnets in hwloc directory:
Subnet fe80:0000:0000:0000 is locally accessible from board qib0 port 1.
Looking at fe80:0000:0000:0000 (through local board qib0 port 1)...
Running ibnetdiscover...
 Getting routes...
  Running ibroute for switch 'QLogic 12800-180 GUID=0x00066a00e8001310 L112' LID 18...
  Running ibroute for switch 'QLogic 12800-180 GUID=0x00066a00e8001310 L108' LID 20...
  Running ibroute for switch 'QLogic 12800-180 GUID=0x00066a00e8001310 L102' LID 23...
  Running ibroute for switch 'QLogic 12800-180 GUID=0x00066a00e8001310 L104' LID 25...
  Running ibroute for switch 'QLogic 12800-180 GUID=0x00066a00e8001310 L106' LID 24...
  Running ibroute for switch 'QLogic 12800-180 GUID=0x00066a00e8001310 L114' LID 22...
  Running ibroute for switch 'QLogic 12800-180 GUID=0x00066a00e8001310 L116' LID 21...
  Running ibroute for switch 'QLogic 12800-180 GUID=0x00066a00e8001310 L109' LID 12...
  Running ibroute for switch 'QLogic 12800-180 GUID=0x00066a00e8001310 L111' LID 11...
  Running ibroute for switch 'QLogic 12800-180 GUID=0x00066a00e8001310 L107' LID 13...
  Running ibroute for switch 'QLogic 12800-180 GUID=0x00066a00e8001310 L103' LID 17...
  Running ibroute for switch 'QLogic 12800-180 GUID=0x00066a00e8001310 L105' LID 16...
  Running ibroute for switch 'QLogic 12800-180 GUID=0x00066a00e8001310 L113' LID 15...
The second step, that can be done by a regular user, is done by the tool netloc_ib-
_extract_dats.
shell$ netloc_ib_extract_dats --help
Usage: netloc_ib_extract_dats <path to input raw data files> <output path> [--hwloc-dir
<hwloc xml path>]
```

```
hwloc-dir can be an absolute path or a relative path from output path

shell$ netloc_ib_extract_dats /home/netloc/data/ib-raw /home/netloc/data/netloc \
--hwloc-dir ../hwloc

Read subnet: fe80:0000:0000:0000

2 partitions found
    'node'
    'admin'
```

# 18.4 Topology display

Netloc provides a tool, netloc\_draw.html, that displays a topology in a web browser, by using a JSON file.

#### 18.4.1 Generate the JSON file

In order to display a topology, Netloc needs to generate a JSON file corresponding to a topology. For this operation, the user must run netloc\_draw\_to\_json.


```
shell$ netloc_draw_to_json --help
Usage: netloc_draw_to_json <path to topology directory>
shell$ netloc_draw_to_json /home/netloc/data/netloc
```

The netloc\_draw\_to\_json command will write a JSON file for each topology file found in the input directory. The output files, written also in the input directory, can be open by netloc\_draw.html in a web browser.

#### 18.4.2 Using netloc\_draw

Once the JSON file is opened, the rendering is generated by the Javascript vis library for computing the position of the nodes. From the interface, it is possible to search for a specific node, to color the nodes, to expand merged switches, to show statistics, to export as an image... The user can interact with the nodes by moving them. For now, there are bugs and other nodes might move too.

The placement of the nodes is done statically if the topology is detected as a tree. If not, vis.js will use physics to find good positions, and it can be very time consuming.



# **Netloc with Scotch**

Scotch is a toolbox for graph partitioning [XXX], that can do mapping between a communication graph and an architecture. Netloc interfaces with Scotch, by getting the topology of the machine and building the Scotch architecture. It is also possible to directly build a mapping file that can be given to mpirun.

#### 19.1 Introduction

Scotch is able to deal architectures to represent the topology of a complete machine. Scotch handles several types of topologies: complete graphs, hypercubes, fat trees, meshes, torus, and random graphs. Moreover, Scotch is able to manage parts of architectures that are called sub-architectures. Thus, from a complete architecture, we can create a sub-architecture that will represent the available resources of the complete machine.

# **19.2** Setup

The first step in order to use Netloc tools is to discover the network. For this task, we provide tools called netloc\_gather that are wrappers to the dedicated tools provided by the manufacturer of the network, that generate the raw data given by the devices. This task needs privileges to access to the network devices. Once, this task is completed, the raw data is converted in a generic format independent to the fabric by extract\_dats. Figure 1 shows how the different modules of Netloc are linked, and what are the tools provided by Netloc.

# 19.3 Tools and API

When the machine is discovered and all the needed files are generated as seen previously, a user can call the netlocscotch functions from the API and interact with Scotch.

#### 19.3.1 Build Scotch architectures

Netloc provides a function to export the built topology into the Scotch format. That will give the possibility to the user to play with the topology in Scotch. Since Netloc matches the discovered topology with known topologies, the Scotch architecture won't be random graphs but known topologies also in Scotch that will lead to optimized graph algorithms. This function is called netlocscotch build arch.

When the network topology is a tree, the topology converted by netlocscotch is the complete topology of the machine containing intranode topologies from hwloc. In this case, merging the two levels results in a bigger tree. For other network topologies, the global graph created for Scotch is a generic graph since it not not (at this moment) possible to create nested known architectures.

#### 19.3.2 Build Scotch sub-architectures

Most of the time, the user does not have access to the complete machine. He uses a resource manager to run his application and he will gain access only to a set of nodes. In this case getting the Scotch architecture of the complete machine is not relevant. Fortunately, Netloc is also able to build a Scotch sub-architecture that will contain only the available nodes. For this operation the user needs to run a specific program, netlocget\_resources, that will record in a file, the lists of available nodes and available cores by using MPI and hwloc. From this file, the function netlocscotch\_build\_subarch will build the Scotch sub-architecture.

# 19.3.3 Mapping of processes

A main goal in having all these data about the network topology, especially in Scotch structures, is to help the process placement. For that, we use the mapping of a process graph to the architecture provided by Scotch. As we have seen previously, Netloc is able to detect the structure of the topology and will build the adapted Scotch architecture that will be more efficient than a random structure.

In case, the network topology is not a tree, netlocscotch converts the complete topology into a generic graph. The drawback in that is the Scotch graph algorithms are less efficient. To overcome that, netlocscotch does two steps of mapping: first it maps the processes to the nodes, and then for each node maps the processes to the cores. We have to conduct tests to check if the method gives better results than using a generic graph directly.

The other input needed in Scotch is the process graph. Since we want to optimize the placement to decrease the communication time, a good metric for building the application graph is the amount of communications between all pairs of processes. Studies still have to be done to choose, in the most efficient way, what we take into account to define the amount of communications between the number of messages, the size of messages... This information will be transformed into a process graph.

Once we have a good mapping computed by Scotch, we can give it to the user, or Netloc can even generate the corresponding rank file useful to MPI.

# **Module Index**

# 20.1 Modules

Here is a list of all modules
-------------------------------

API version
Object Sets (hwloc_cpuset_t and hwloc_nodeset_t) 99
Object Types
Object Structure and Attributes
Topology Creation and Destruction
Object levels, depths and types
Converting between Object Types and Attributes, and Strings
Consulting and Adding Key-Value Info Attributes
CPU binding
Memory binding
Changing the Source of Topology Discovery
Topology Detection Configuration and Query
Modifying a loaded Topology
Finding Objects inside a CPU set
Finding Objects covering at least CPU set
Looking at Ancestor and Child Objects
Kinds of object Type
Looking at Cache Objects
Finding objects, miscellaneous helpers
Distributing items over a topology
CPU and node sets of entire topologies
Converting between CPU sets and node sets
Finding I/O objects
The bitmap API
Exporting Topologies to XML
Exporting Topologies to Synthetic
Retrieve distances between objects
Helpers for consulting distance matrices
Add or remove distances between objects

Linux-specific helpers
Interoperability with Linux libnuma unsigned long masks
Interoperability with Linux libnuma bitmask
Interoperability with glibc sched affinity
Interoperability with OpenCL
Interoperability with the CUDA Driver API
Interoperability with the CUDA Runtime API
Interoperability with the NVIDIA Management Library
Interoperability with OpenGL displays
Interoperability with OpenFabrics
Topology differences
Sharing topologies between processes
Components and Plugins: Discovery components
Components and Plugins: Discovery backends
Components and Plugins: Generic components
Components and Plugins: Core functions to be used by components 227
Components and Plugins: Filtering objects
Components and Plugins: helpers for PCI discovery
Components and Plugins: finding PCI objects during other discoveries 235
Notice API

# **Data Structure Index**

# 21.1 Data Structures

Here are the data structures with brief descriptions:

hwloc_backend
Discovery backend structure
hwloc_obj_attr_u::hwloc_bridge_attr_s
Bridge specific Object Attribues
hwloc_obj_attr_u::hwloc_cache_attr_s
Cache-specific Object Attributes
hwloc_cl_device_topology_amd
hwloc_component
Generic component structure
hwloc_disc_component
Discovery component structure
hwloc_disc_status
Discovery status structure
hwloc_distances_s
Matrix of distances between a set of objects
hwloc_obj_attr_u::hwloc_group_attr_s
Group-specific Object Attributes
hwloc_info_s
Object info
hwloc_obj_attr_u::hwloc_numanode_attr_s::hwloc_memory_page_type_s
Array of local memory page types, NULL if no local memory and
page_types <b>is 0</b>
hwloc_obj_attr_u::hwloc_numanode_attr_s
NUMA node-specific Object Attributes
hwloc_obj
Structure of a topology object
hwloc_obj_attr_u
Object type-specific Attributes

hwloc_obj_attr_u::hwloc_osdev_attr_s	
OS Device specific Object Attributes	8
hwloc_obj_attr_u::hwloc_pcidev_attr_s	
PCI Device specific Object Attributes	8
hwloc_topology_cpubind_support	
Flags describing actual PU binding support for this topology 25	9
hwloc_topology_diff_u::hwloc_topology_diff_generic_s	1
hwloc_topology_diff_obj_attr_u::hwloc_topology_diff_obj_attr_generic_s 26	1
hwloc_topology_diff_u::hwloc_topology_diff_obj_attr_s	2
hwloc_topology_diff_obj_attr_u::hwloc_topology_diff_obj_attr_string_s	
String attribute modification with an optional name	3
hwloc_topology_diff_obj_attr_u	
One object attribute difference	3
hwloc_topology_diff_obj_attr_u::hwloc_topology_diff_obj_attr_uint64_s	
Integer attribute modification with an optional index	4
hwloc_topology_diff_u::hwloc_topology_diff_too_complex_s	5
hwloc_topology_diff_u	
One element of a difference list between two topologies 26	6
hwloc_topology_discovery_support	
Flags describing actual discovery support for this topology 26	7
hwloc_topology_membind_support	
Flags describing actual memory binding support for this topology 26	8
hwloc_topology_support	
Set of flags describing actual support for this topology 27	0

# **Module Documentation**

# 22.1 API version

# **Defines**

- #define HWLOC\_API\_VERSION 0x00020100
- #define HWLOC COMPONENT ABI 6

### **Functions**

• unsigned hwloc\_get\_api\_version (void)

# 22.1.1 Define Documentation

#### 22.1.1.1 #define HWLOC API VERSION 0x00020100

Indicate at build time which hwloc API version is being used.

This number is updated to (X << 16)+(Y << 8)+Z when a new release X.Y.Z actually modifies the API.

Users may check for available features at build time using this number (see How do I handle API changes?).

# Note

This should not be confused with HWLOC\_VERSION, the library version. Two stable releases of the same series usually have the same HWLOC\_API\_VERSION even if their HWLOC\_VERSION are different.

# 22.1.1.2 #define HWLOC\_COMPONENT\_ABI 6

Current component and plugin ABI version (see hwloc/plugins.h)

# 22.1.2 Function Documentation

22.1.2.1 unsigned hwloc\_get\_api\_version (void)

Indicate at runtime which hwloc API version was used at build time.

Should be HWLOC\_API\_VERSION if running on the same version.

# 22.2 Object Sets (hwloc\_cpuset\_t and hwloc\_nodeset\_t)

### **Typedefs**

- · typedef hwloc bitmap t hwloc cpuset t
- typedef hwloc\_const\_bitmap\_t hwloc\_const\_cpuset\_t
- typedef hwloc\_bitmap\_t hwloc\_nodeset\_t
- typedef hwloc\_const\_bitmap\_t hwloc\_const\_nodeset\_t

# 22.2.1 Detailed Description

Hwloc uses bitmaps to represent two distinct kinds of object sets: CPU sets (hwloc\_cpuset\_t) and NUMA node sets (hwloc\_nodeset\_t). These types are both typedefs to a common back end type (hwloc\_bitmap\_t), and therefore all the hwloc bitmap functions are applicable to both hwloc\_cpuset\_t and hwloc\_nodeset\_t (see The bitmap API).

The rationale for having two different types is that even though the actions one wants to perform on these types are the same (e.g., enable and disable individual items in the set/mask), they're used in very different contexts: one for specifying which processors to use and one for specifying which NUMA nodes to use. Hence, the name difference is really just to reflect the intent of where the type is used.

#### 22.2.2 Typedef Documentation

22.2.2.1 typedef hwloc\_const\_bitmap\_t hwloc\_const\_cpuset\_t

A non-modifiable hwloc cpuset t.

22.2.2.2 typedef hwloc const bitmap thwloc const nodeset t

A non-modifiable hwloc\_nodeset\_t.

22.2.2.3 typedef hwloc\_bitmap\_t hwloc\_cpuset\_t

A CPU set is a bitmap whose bits are set according to CPU physical OS indexes.

It may be consulted and modified with the bitmap API as any hwloc\_bitmap\_t (see hwloc/bitmap.h).

Each bit may be converted into a PU object using hwloc get pu obj by os index().

22.2.2.4 typedef hwloc\_bitmap\_t hwloc\_nodeset\_t

A node set is a bitmap whose bits are set according to NUMA memory node physical OS indexes.

It may be consulted and modified with the bitmap API as any hwloc\_bitmap\_t (see hwloc/bitmap.h). Each bit may be converted into a NUMA node object using hwloc\_get\_numanode\_obj\_by\_os\_index().

When binding memory on a system without any NUMA node, the single main memory bank is considered as NUMA node #0.

See also Converting between CPU sets and node sets.

# 22.3 Object Types

#### **Defines**

#define HWLOC\_TYPE\_UNORDERED

# **Typedefs**

- typedef enum hwloc\_obj\_cache\_type\_e hwloc\_obj\_cache\_type\_t
- typedef enum hwloc\_obj\_bridge\_type\_e hwloc\_obj\_bridge\_type\_t
- typedef enum hwloc\_obj\_osdev\_type\_e hwloc\_obj\_osdev\_type\_t

#### **Enumerations**

- enum hwloc\_obj\_type\_t { HWLOC\_OBJ\_MACHINE, HWLOC\_OBJ\_PACKAGE, HWLOC\_OBJ\_CORE, HWLOC\_OBJ\_PU, HWLOC\_OBJ\_L1CACHE, HWLOC\_OBJ\_L2CACHE, HWLOC\_OBJ\_L3CACHE, HWLOC\_OBJ\_L4CACHE, HWLOC\_OBJ\_L5CACHE, HWLOC\_OBJ\_L1ICACHE, HWLOC\_OBJ\_L2ICACHE, HWLOC\_OBJ\_L3ICACHE, HWLOC\_OBJ\_GROUP, HWLOC\_OBJ\_NUMANODE, HWLOC\_OBJ\_BRIDGE, HWLOC\_OBJ\_PCI\_DEVICE, HWLOC\_OBJ\_OS\_DEVICE, HWLOC\_OBJ\_MISC, HWLOC\_OBJ\_MEMCACHE, HWLOC\_OBJ\_DIE, HWLOC\_OBJ\_TYPE\_MAX}
- enum hwloc\_obj\_cache\_type\_e { HWLOC\_OBJ\_CACHE\_UNIFIED, HWLOC\_O-BJ\_CACHE\_DATA, HWLOC\_OBJ\_CACHE\_INSTRUCTION }
- enum hwloc\_obj\_bridge\_type\_e { HWLOC\_OBJ\_BRIDGE\_HOST, HWLOC\_OB-J\_BRIDGE\_PCI }
- enum hwloc\_obj\_osdev\_type\_e { HWLOC\_OBJ\_OSDEV\_BLOCK, HWLOC\_OBJ\_OSDEV\_NETWORK, HWLOC\_OBJ\_OSDEV\_OPENFABRICS, HWLOC\_OBJ\_OSDEV\_DMA, HWLOC\_OBJ\_OSDEV\_COPROC }

# **Functions**

• int hwloc compare types (hwloc obj type t type1, hwloc obj type t type2)

#### 22.3.1 Define Documentation

#### 22.3.1.1 #define HWLOC\_TYPE\_UNORDERED

Value returned by hwloc\_compare\_types() when types can not be compared.

#### 22.3.2 Typedef Documentation

22.3.2.1 typedef enum hwloc\_obj\_bridge\_type\_e hwloc\_obj\_bridge\_type\_t

Type of one side (upstream or downstream) of an I/O bridge.

22.3.2.2 typedef enum hwloc\_obj\_cache\_type\_e hwloc\_obj\_cache\_type\_t

Cache type.

22.3.2.3 typedef enum hwloc\_obj\_osdev\_type\_e hwloc\_obj\_osdev\_type\_t

Type of a OS device.

# 22.3.3 Enumeration Type Documentation

22.3.3.1 enum hwloc\_obj\_bridge\_type\_e

Type of one side (upstream or downstream) of an I/O bridge.

#### **Enumerator:**

HWLOC\_OBJ\_BRIDGE\_HOST Host-side of a bridge, only possible upstream.HWLOC\_OBJ\_BRIDGE\_PCI PCI-side of a bridge.

22.3.3.2 enum hwloc\_obj\_cache\_type\_e

Cache type.

### **Enumerator:**

HWLOC\_OBJ\_CACHE\_UNIFIED Unified cache.

HWLOC\_OBJ\_CACHE\_DATA Data cache.

**HWLOC\_OBJ\_CACHE\_INSTRUCTION** Instruction cache (filtered out by default).

22.3.3.3 enum hwloc\_obj\_osdev\_type\_e

Type of a OS device.

### **Enumerator:**

**HWLOC\_OBJ\_OSDEV\_BLOCK** Operating system block device, or non-volatile memory device. For instance "sda" or "dax2.0" on Linux.

HWLOC\_OBJ\_OSDEV\_GPU Operating system GPU device. For instance ":0.0" for a GL display, "card0" for a Linux DRM device.

- **HWLOC\_OBJ\_OSDEV\_NETWORK** Operating system network device. For instance the "eth0" interface on Linux.
- **HWLOC\_OBJ\_OSDEV\_OPENFABRICS** Operating system openfabrics device. For instance the "mlx4\_0" InfiniBand HCA, or "hfi1\_0" Omni-Path interface on Linux.
- HWLOC\_OBJ\_OSDEV\_DMA Operating system dma engine device. For instance the "dma0chan0" DMA channel on Linux.
- HWLOC\_OBJ\_OSDEV\_COPROC Operating system co-processor device. For instance "mic0" for a Xeon Phi (MIC) on Linux, "opencl0d0" for a OpenCL device, "cuda0" for a CUDA device.

22.3.3.4 enum hwloc\_obj\_type\_t

Type of topology object.

#### Note

#### **Enumerator:**

- **HWLOC\_OBJ\_MACHINE** Machine. A set of processors and memory with cache coherency. This type is always used for the root object of a topology, and never used anywhere else. Hence its parent is always NULL.
- **HWLOC\_OBJ\_PACKAGE** Physical package. The physical package that usually gets inserted into a socket on the motherboard. A processor package usually contains multiple cores, and possibly some dies.
- **HWLOC\_OBJ\_CORE** Core. A computation unit (may be shared by several logical processors).
- HWLOC\_OBJ\_PU Processing Unit, or (Logical) Processor. An execution unit (may share a core with some other logical processors, e.g. in the case of an SMT core). This is the smallest object representing CPU resources, it cannot have any child except Misc objects.

Objects of this kind are always reported and can thus be used as fallback when others are not.

HWLOC\_OBJ\_L1CACHE Level 1 Data (or Unified) Cache.

HWLOC\_OBJ\_L2CACHE Level 2 Data (or Unified) Cache.

HWLOC\_OBJ\_L3CACHE Level 3 Data (or Unified) Cache.

HWLOC\_OBJ\_L4CACHE Level 4 Data (or Unified) Cache.

HWLOC\_OBJ\_L5CACHE Level 5 Data (or Unified) Cache.

HWLOC\_OBJ\_L1ICACHE Level 1 instruction Cache (filtered out by default).

HWLOC\_OBJ\_L2ICACHE Level 2 instruction Cache (filtered out by default).

HWLOC\_OBJ\_L3ICACHE Level 3 instruction Cache (filtered out by default).

- HWLOC\_OBJ\_GROUP Group objects. Objects which do not fit in the above but are detected by hwloc and are useful to take into account for affinity. For instance, some operating systems expose their arbitrary processors aggregation this way. And hwloc may insert such objects to group NUMA nodes according to their distances. See also What are these Group objects in my topology?. These objects are removed when they do not bring any structure (see HWLOC TYPE FILTER KEEP STRUCTURE).
- HWLOC\_OBJ\_NUMANODE NUMA node. An object that contains memory that is directly and byte-accessible to the host processors. It is usually close to some cores (the corresponding objects are descendants of the NUMA node object in the hwloc tree). This is the smallest object representing Memory resources, it cannot have any child except Misc objects. However it may have Memory-side cache parents.

There is always at least one such object in the topology even if the machine is not NUMA.

Memory objects are not listed in the main children list, but rather in the dedicated Memory children list.

NUMA nodes have a special depth HWLOC\_TYPE\_DEPTH\_NUMANODE instead of a normal depth just like other objects in the main tree.

- HWLOC\_OBJ\_BRIDGE Bridge (filtered out by default). Any bridge (or PC-I switch) that connects the host or an I/O bus, to another I/O bus. They are not added to the topology unless I/O discovery is enabled with hwloc\_topology\_set\_flags(). I/O objects are not listed in the main children list, but rather in the dedicated io children list. I/O objects have NULL CPU and node sets.
- HWLOC\_OBJ\_PCI\_DEVICE PCI device (filtered out by default). They are not added to the topology unless I/O discovery is enabled with hwloc\_topology\_set\_flags(). I/O objects are not listed in the main children list, but rather in the dedicated io children list. I/O objects have NULL CPU and node sets.
- HWLOC\_OBJ\_OS\_DEVICE Operating system device (filtered out by default). -They are not added to the topology unless I/O discovery is enabled with hwloc\_topology\_set\_flags(). I/O objects are not listed in the main children list, but rather in the dedicated io children list. I/O objects have NULL CPU and node sets.
- HWLOC\_OBJ\_MISC Miscellaneous objects (filtered out by default). Objects without particular meaning, that can e.g. be added by the application for its own use, or by hwloc for miscellaneous objects such as MemoryModule (DIMMs). These objects are not listed in the main children list, but rather in the dedicated misc children list. Misc objects may only have Misc objects as children, and those are in the dedicated misc children list as well. Misc objects have NULL CPU and node sets.
- HWLOC\_OBJ\_MEMCACHE Memory-side cache (filtered out by default). A cache in front of a specific NUMA node. This object always has at least one NUMA node as a memory child.

Memory objects are not listed in the main children list, but rather in the dedicated Memory children list.

Memory-side cache have a special depth HWLOC\_TYPE\_DEPTH\_MEMCA-CHE instead of a normal depth just like other objects in the main tree.

**HWLOC\_OBJ\_DIE** Die within a physical package. A subpart of the physical package, that contains multiple cores.

HWLOC OBJ TYPE MAX Sentinel value

#### 22.3.4 Function Documentation

22.3.4.1 int hwloc\_compare\_types ( hwloc\_obj\_type\_t type1, hwloc\_obj\_type\_t type2 )

Compare the depth of two object types.

Types shouldn't be compared as they are, since newer ones may be added in the future. This function returns less than, equal to, or greater than zero respectively if type1 objects usually include type2 objects, are the same as type2 objects, or are included in type2 objects. If the types can not be compared (because neither is usually contained in the other), HWLOC\_TYPE\_UNORDERED is returned. Object types containing CP-Us can always be compared (usually, a system contains machines which contain nodes which contain packages which contain caches, which contain cores, which contain processors).

#### Note

HWLOC\_OBJ\_PU will always be the deepest, while HWLOC\_OBJ\_MACHINE is always the highest.

This does not mean that the actual topology will respect that order: e.g. as of today cores may also contain caches, and packages may also contain nodes. This is thus just to be seen as a fallback comparison method.

# 22.4 Object Structure and Attributes

# **Data Structures**

struct hwloc\_obj

Structure of a topology object.

• union hwloc\_obj\_attr\_u

Object type-specific Attributes.

• struct hwloc\_info\_s

Object info.

# **Typedefs**

• typedef struct hwloc\_obj \* hwloc\_obj\_t

# 22.4.1 Typedef Documentation

22.4.1.1 typedef struct hwloc\_obj\* hwloc\_obj\_t

Convenience typedef; a pointer to a struct hwloc\_obj.

# 22.5 Topology Creation and Destruction

# **Typedefs**

• typedef struct hwloc\_topology \* hwloc\_topology\_t

#### **Functions**

- int hwloc\_topology\_init (hwloc\_topology\_t \*topologyp)
- int hwloc\_topology\_load (hwloc\_topology\_t topology)
- void hwloc\_topology\_destroy (hwloc\_topology\_t topology)
- int hwloc\_topology\_dup (hwloc\_topology\_t \*newtopology, hwloc\_topology\_t old-topology)
- int hwloc\_topology\_abi\_check (hwloc\_topology\_t topology)
- void hwloc\_topology\_check (hwloc\_topology\_t topology)

# 22.5.1 Typedef Documentation

22.5.1.1 typedef struct hwloc\_topology\* hwloc\_topology\_t

Topology context.

To be initialized with hwloc\_topology\_init() and built with hwloc\_topology\_load().

# 22.5.2 Function Documentation

```
22.5.2.1 int hwloc topology abi check ( hwloc topology t topology )
```

Verify that the topology is compatible with the current hwloc library.

This is useful when using the same topology structure (in memory) in different libraries that may use different hwloc installations (for instance if one library embeds a specific version of hwloc, while another library uses a default system-wide hwloc installation).

If all libraries/programs use the same hwloc installation, this function always returns success.

#### Returns

```
0 on success.
```

-1 with errno set to EINVAL if incompatible.

#### Note

If sharing between processes with hwloc\_shmem\_topology\_write(), the relevant check is already performed inside hwloc\_shmem\_topology\_adopt().

22.5.2.2 void hwloc\_topology\_check ( hwloc\_topology\_t topology )

Run internal checks on a topology structure.

The program aborts if an inconsistency is detected in the given topology.

#### **Parameters**

```
topology is the topology to be checked
```

#### Note

This routine is only useful to developers.

The input topology should have been previously loaded with hwloc\_topology\_load().

22.5.2.3 void hwloc\_topology\_destroy ( hwloc\_topology\_t topology )

Terminate and free a topology context.

#### **Parameters**

topology	is the topology to be freed

22.5.2.4 int hwloc\_topology\_dup ( hwloc\_topology\_t \* newtopology, hwloc\_topology\_t oldtopology )

Duplicate a topology.

The entire topology structure as well as its objects are duplicated into a new one.

This is useful for keeping a backup while modifying a topology.

# Note

Object userdata is not duplicated since hwloc does not know what it point to. The objects of both old and new topologies will point to the same userdata.

22.5.2.5 int hwloc\_topology\_init ( hwloc\_topology\_t \* topologyp )

Allocate a topology context.

#### **Parameters**

out	topologyp	is assigned a pointer to the new allocated context.

#### Returns

0 on success, -1 on error.

22.5.2.6 int hwloc\_topology\_load ( hwloc\_topology\_t topology )

Build the actual topology.

Build the actual topology once initialized with hwloc\_topology\_init() and tuned with - Topology Detection Configuration and Query and Changing the Source of Topology Discovery routines. No other routine may be called earlier using this topology context.

#### **Parameters**

topology | is the topology to be loaded with objects.

#### **Returns**

0 on success, -1 on error.

#### Note

On failure, the topology is reinitialized. It should be either destroyed with hwloc\_topology\_destroy() or configured and loaded again.

This function may be called only once per topology.

The binding of the current thread or process may temporarily change during this call but it will be restored before it returns.

# See also

Topology Detection Configuration and Query and Changing the Source of Topology Discovery

# 22.6 Object levels, depths and types

#### **Enumerations**

 enum hwloc\_get\_type\_depth\_e { HWLOC\_TYPE\_DEPTH\_UNKNOWN, HWLO-C\_TYPE\_DEPTH\_MULTIPLE, HWLOC\_TYPE\_DEPTH\_NUMANODE, HWLOC-TYPE\_DEPTH\_BRIDGE, HWLOC\_TYPE\_DEPTH\_PCI\_DEVICE, HWLOC\_-TYPE\_DEPTH\_OS\_DEVICE, HWLOC\_TYPE\_DEPTH\_MISC, HWLOC\_TYPE\_-DEPTH\_MEMCACHE }

#### **Functions**

- int hwloc\_topology\_get\_depth (hwloc\_topology\_t restrict topology)
- int hwloc\_get\_type\_depth (hwloc\_topology\_t topology, hwloc\_obj\_type\_t type)
- int hwloc get memory parents depth (hwloc topology t topology)
- static int hwloc\_get\_type\_or\_below\_depth (hwloc\_topology\_t topology, hwloc\_obj\_type\_t type)
- static int hwloc\_get\_type\_or\_above\_depth (hwloc\_topology\_t topology, hwloc\_obj\_type\_t type)
- hwloc\_obj\_type\_t hwloc\_get\_depth\_type (hwloc\_topology\_t topology, int depth)
- unsigned hwloc\_get\_nbobjs\_by\_depth (hwloc\_topology\_t topology, int depth)
- static int hwloc\_get\_nbobjs\_by\_type (hwloc\_topology\_t topology, hwloc\_obj\_-type t type)
- static hwloc\_obj\_t hwloc\_get\_root\_obj (hwloc\_topology\_t topology)
- hwloc\_obj\_t hwloc\_get\_obj\_by\_depth (hwloc\_topology\_t topology, int depth, unsigned idx)
- static hwloc\_obj\_t hwloc\_get\_obj\_by\_type (hwloc\_topology\_t topology, hwloc\_-obj\_type\_t type, unsigned idx)
- static hwloc\_obj\_t hwloc\_get\_next\_obj\_by\_depth (hwloc\_topology\_t topology, int depth, hwloc\_obj\_t prev)
- static hwloc\_obj\_t hwloc\_get\_next\_obj\_by\_type (hwloc\_topology\_t topology, hwloc\_obj\_type\_t type, hwloc\_obj\_t prev)

### 22.6.1 Detailed Description

Be sure to see the figure in Terms and Definitions that shows a complete topology tree, including depths, child/sibling/cousin relationships, and an example of an asymmetric topology where one package has fewer caches than its peers.

# 22.6.2 Enumeration Type Documentation

22.6.2.1 enum hwloc\_get\_type\_depth\_e

#### **Enumerator:**

**HWLOC\_TYPE\_DEPTH\_UNKNOWN** No object of given type exists in the topology.

**HWLOC\_TYPE\_DEPTH\_MULTIPLE** Objects of given type exist at different depth in the topology (only for Groups).

**HWLOC\_TYPE\_DEPTH\_NUMANODE** Virtual depth for NUMA nodes.

HWLOC\_TYPE\_DEPTH\_BRIDGE Virtual depth for bridge object level.

**HWLOC\_TYPE\_DEPTH\_PCI\_DEVICE** Virtual depth for PCI device object level.

HWLOC\_TYPE\_DEPTH\_OS\_DEVICE Virtual depth for software device object level.

HWLOC\_TYPE\_DEPTH\_MISC Virtual depth for Misc object.

HWLOC\_TYPE\_DEPTH\_MEMCACHE Virtual depth for MemCache object.

#### 22.6.3 Function Documentation

22.6.3.1 hwloc\_obj\_type\_t hwloc\_get\_depth\_type ( hwloc\_topology\_t topology, int depth )

Returns the type of objects at depth depth.

depth should between 0 and hwloc\_topology\_get\_depth()-1, or a virtual depth such as HWLOC\_TYPE\_DEPTH\_NUMANODE.

#### Returns

(hwloc\_obj\_type\_t)-1 if depth depth does not exist.

22.6.3.2 int hwloc\_get\_memory\_parents\_depth ( hwloc\_topology\_t topology )

Return the depth of parents where memory objects are attached.

Memory objects have virtual negative depths because they are not part of the main CP-U-side hierarchy of objects. This depth should not be compared with other level depths.

If all Memory objects are attached to Normal parents at the same depth, this parent depth may be compared to other as usual, for instance for knowing whether NUMA nodes is attached above or below Packages.

# Returns

The depth of Normal parents of all memory children if all these parents have the same depth. For instance the depth of the Package level if all NUMA nodes are attached to Package objects.

HWLOC\_TYPE\_DEPTH\_MULTIPLE if Normal parents of all memory children do not have the same depth. For instance if some NUMA nodes are attached to -Packages while others are attached to Groups.

22.6.3.3 unsigned hwloc\_get\_nbobjs\_by\_depth ( hwloc\_topology\_t topology, int depth )

Returns the width of level at depth depth.

Returns the width of level type type.

If no object for that type exists, 0 is returned. If there are several levels with objects of that type, -1 is returned.

22.6.3.5 static hwloc\_obj\_t hwloc\_get\_next\_obj\_by\_depth ( hwloc\_topology\_t topology, int depth, hwloc\_obj\_t prev ) [inline, static]

Returns the next object at depth depth.

If prev is NULL, return the first object at depth depth.

Returns the next object of type type.

If prev is NULL, return the first object at type type. If there are multiple or no depth for given type, return NULL and let the caller fallback to hwloc\_get\_next\_obj\_by\_depth().

22.6.3.7 hwloc\_obj\_t hwloc\_get\_obj\_by\_depth ( hwloc\_topology\_t topology, int depth, unsigned idx )

Returns the topology object at logical index idx from depth depth.

22.6.3.8 static hwloc\_obj\_t hwloc\_get\_obj\_by\_type( hwloc\_topology\_t topology, hwloc\_obj\_type\_t type, unsigned idx ) [inline, static]

Returns the topology object at logical index idx with type type.

If no object for that type exists, NULL is returned. If there are several levels with objects of that type (HWLOC\_OBJ\_GROUP), NULL is returned and the caller may fallback to  $\texttt{hwloc\_get\_obj\_by\_depth}()$ .

Returns the top-object of the topology-tree.

Its type is HWLOC OBJ MACHINE.

```
22.6.3.10 int hwloc_get_type_depth ( hwloc_topology_t topology, hwloc_obj_type_t type )
```

Returns the depth of objects of type type.

If no object of this type is present on the underlying architecture, or if the OS doesn't provide this kind of information, the function returns HWLOC\_TYPE\_DEPTH\_UNKNOWN.

If type is absent but a similar type is acceptable, see also hwloc\_get\_type\_or\_below\_-depth() and hwloc\_get\_type\_or\_above\_depth().

If HWLOC\_OBJ\_GROUP is given, the function may return HWLOC\_TYPE\_DEPTH\_M-ULTIPLE if multiple levels of Groups exist.

If a NUMA node, I/O or Misc object type is given, the function returns a virtual value because these objects are stored in special levels that are not CPU-related. This virtual depth may be passed to other hwloc functions such as <a href="https://hwloc.get\_obj\_by\_depth">hwloc functions such

#### See also

```
hwloc_get_memory_parents_depth().
hwloc_type_sscanf_as_depth() for returning the depth of objects whose type is given as a string.
```

```
22.6.3.11 static int hwloc_get_type_or_above_depth ( hwloc_topology_t topology, hwloc_obj_type_t type ) [inline, static]
```

Returns the depth of objects of type type or above.

If no object of this type is present on the underlying architecture, the function returns the depth of the first "present" object typically containing type.

May return HWLOC\_TYPE\_DEPTH\_MULTIPLE for HWLOC\_OBJ\_GROUP just like  $hwloc\_get\_type\_depth()$ .

```
22.6.3.12 static int hwloc_get_type_or_below_depth ( hwloc_topology_t topology, hwloc_obj_type_t type ) [inline, static]
```

Returns the depth of objects of type type or below.

If no object of this type is present on the underlying architecture, the function returns the depth of the first "present" object typically found inside type.

This function is only meaningful for normal object types. If a memory, I/O or Misc object type is given, the corresponding virtual depth is always returned (see <a href="https://hww.new.normal.object">hwloc\_get\_type-depth()</a>).

May return HWLOC\_TYPE\_DEPTH\_MULTIPLE for HWLOC\_OBJ\_GROUP just like hwloc\_get\_type\_depth().

22.6.3.13 int hwloc\_topology\_get\_depth ( hwloc\_topology\_t restrict topology )

Get the depth of the hierarchical tree of objects.

This is the depth of HWLOC\_OBJ\_PU objects plus one.

#### Note

NUMA nodes, I/O and Misc objects are ignored when computing the depth of the tree (they are placed on special levels).

# 22.7 Converting between Object Types and Attributes, and Strings

#### **Functions**

- const char \* hwloc\_obj\_type\_string (hwloc\_obj\_type\_t type)
- int hwloc\_obj\_type\_snprintf (char \*restrict string, size\_t size, hwloc\_obj\_t obj, int verbose)
- int hwloc\_obj\_attr\_snprintf (char \*restrict string, size\_t size, hwloc\_obj\_t obj, const char \*restrict separator, int verbose)
- int hwloc\_type\_sscanf (const char \*string, hwloc\_obj\_type\_t \*typep, union hwloc\_obj\_attr\_u \*attrp, size\_t attrsize)
- int hwloc\_type\_sscanf\_as\_depth (const char \*string, hwloc\_obj\_type\_t \*typep, hwloc\_topology\_t topology, int \*depthp)

#### 22.7.1 Function Documentation

22.7.1.1 int hwloc\_obj\_attr\_snprintf ( char \*restrict string, size\_t size, hwloc\_obj\_t obj, const char \*restrict separator, int verbose )

Stringify the attributes of a given topology object into a human-readable form.

Attribute values are separated by separator.

Only the major attributes are printed in non-verbose mode.

If size is 0, string may safely be NULL.

#### Returns

the number of character that were actually written if not truncating, or that would have been written (not including the ending  $\setminus 0$ ).

22.7.1.2 int hwloc\_obj\_type\_snprintf ( char \*restrict string, size\_t size, hwloc\_obj\_t obj, int verbose )

Stringify the type of a given topology object into a human-readable form.

Contrary to <a href="https://hww.nc.gobj\_type\_string">hwloc\_obj\_type\_string</a>(), this function includes object-specific attributes (such as the Group depth, the Bridge type, or OS device type) in the output, and it requires the caller to provide the output buffer.

The output is guaranteed to be the same for all objects of a same topology level.

If verbose is 1, longer type names are used, e.g. L1Cache instead of L1.

The output string may be parsed back by <a href="https://hwloc\_type\_sscanf()">hwloc\_type\_sscanf()</a>.

If size is 0, string may safely be NULL.

#### Returns

the number of character that were actually written if not truncating, or that would have been written (not including the ending  $\setminus 0$ ).

22.7.1.3 const char\* hwloc obj type string ( hwloc obj type t type )

Return a constant stringified object type.

This function is the basic way to convert a generic type into a string. The output string may be parsed back by <a href="https://hww.nc.type\_sscanf">hwwloc\_type\_sscanf</a>().

hwloc\_obj\_type\_snprintf() may return a more precise output for a specific object, but it requires the caller to provide the output buffer.

22.7.1.4 int hwloc\_type\_sscanf ( const char \* string, hwloc\_obj\_type\_t \* typep, union hwloc\_obj\_attr\_u \* attrp, size\_t attrsize )

Return an object type and attributes from a type string.

Convert strings such as "Package" or "L1iCache" into the corresponding types. - Matching is case-insensitive, and only the first letters are actually required to match.

The matched object type is set in typep (which cannot be NULL).

Type-specific attributes, for instance Cache type, Cache depth, Group depth, Bridge type or OS Device type may be returned in attrp. Attributes that are not specified in the string (for instance "Group" without a depth, or "L2Cache" without a cache type) are set to -1.

 $\verb|attrp| is only filled if not NULL and if its size specified in \verb|attrsize| is large enough. \\ It should be at least as large as union hwloc_obj_attr_u.$ 

#### Returns

0 if a type was correctly identified, otherwise -1.

# Note

This function is guaranteed to match any string returned by hwloc\_obj\_type\_string() or hwloc\_obj\_type\_snprintf().

This is an extended version of the now deprecated hwloc\_obj\_type\_sscanf().

22.7.1.5 int hwloc\_type\_sscanf\_as\_depth ( const char \* string, hwloc\_obj\_type\_t \* typep, hwloc\_topology\_t topology, int \* depthp )

Return an object type and its level depth from a type string.

Convert strings such as "Package" or "L1iCache" into the corresponding types and return in depthp the depth of the corresponding level in the topology topology.

If no object of this type is present on the underlying architecture, HWLOC\_TYPE\_DEP-TH\_UNKNOWN is returned.

If multiple such levels exist (for instance if giving Group without any depth), the function may return HWLOC\_TYPE\_DEPTH\_MULTIPLE instead.

The matched object type is set in typep if typep is non typep if typep is non typep is non typep if typep if typep if typep is non typep if typep if typep if typep is non typep if typep if typep is non typep if typep if typep is non typep if typep if typep if typep if typep is non typep if t

or hwloc\_obj\_type\_snprintf().

## Note

This function is similar to hwloc\_type\_sscanf() followed by hwloc\_get\_type\_depth() but it also automatically disambiguates multiple group levels etc.

This function is guaranteed to match any string returned by hwloc\_obj\_type\_string()

# 22.8 Consulting and Adding Key-Value Info Attributes

## **Functions**

- static const char \* hwloc\_obj\_get\_info\_by\_name (hwloc\_obj\_t obj, const char \*name)
- int hwloc\_obj\_add\_info (hwloc\_obj\_t obj, const char \*name, const char \*value)

#### 22.8.1 Function Documentation

22.8.1.1 int hwloc\_obj\_add\_info ( hwloc\_obj\_t obj, const char \* name, const char \* value )

Add the given info name and value pair to the given object.

The info is appended to the existing info array even if another key with the same name already exists.

The input strings are copied before being added in the object infos.

#### Returns

0 on success, -1 on error.

# Note

This function may be used to enforce object colors in the Istopo graphical output by using "IstopoStyle" as a name and "Background=#rrggbb" as a value. See CUST-OM COLORS in the Istopo(1) manpage for details.

If value contains some non-printable characters, they will be dropped when exporting to XML, see <a href="https://www.hwloc\_topology\_export\_xml">hwloc/export.h</a>.

```
22.8.1.2 static const char* hwloc_obj_get_info_by_name ( hwloc_obj_t obj, const char* name ) [inline, static]
```

Search the given key name in object infos and return the corresponding value.

If multiple keys match the given name, only the first one is returned.

## Returns

NULL if no such key exists.

22.9 CPU binding 119

# 22.9 CPU binding

#### **Enumerations**

enum hwloc\_cpubind\_flags\_t { HWLOC\_CPUBIND\_PROCESS, HWLOC\_CPUBIND\_THREAD, HWLOC\_CPUBIND\_STRICT, HWLOC\_CPUBIND\_NOMEMBIND }

#### **Functions**

- int hwloc\_set\_cpubind (hwloc\_topology\_t topology, hwloc\_const\_cpuset\_t set, int flags)
- int hwloc\_get\_cpubind (hwloc\_topology\_t topology, hwloc\_cpuset\_t set, int flags)
- int hwloc\_set\_proc\_cpubind (hwloc\_topology\_t topology, hwloc\_pid\_t pid, hwloc\_const\_cpuset\_t set, int flags)
- int hwloc\_get\_proc\_cpubind (hwloc\_topology\_t topology, hwloc\_pid\_t pid, hwloc\_cpuset\_t set, int flags)
- int hwloc\_set\_thread\_cpubind (hwloc\_topology\_t topology, hwloc\_thread\_t thread, hwloc\_const\_cpuset\_t set, int flags)
- int hwloc\_get\_thread\_cpubind (hwloc\_topology\_t topology, hwloc\_thread\_t thread, hwloc\_cpuset\_t set, int flags)
- int hwloc\_get\_last\_cpu\_location (hwloc\_topology\_t topology, hwloc\_cpuset\_t set, int flags)
- int hwloc\_get\_proc\_last\_cpu\_location (hwloc\_topology\_t topology, hwloc\_pid\_t pid, hwloc\_cpuset\_t set, int flags)

# 22.9.1 Detailed Description

Some operating systems only support binding threads or processes to a single PU. Others allow binding to larger sets such as entire Cores or Packages or even random sets of invididual PUs. In such operating system, the scheduler is free to run the task on one of these PU, then migrate it to another PU, etc. It is often useful to call hwloc\_bitmap\_singlify() on the target CPU set before passing it to the binding function to avoid these expensive migrations. See the documentation of hwloc\_bitmap\_singlify() for details.

Some operating systems do not provide all hwloc-supported mechanisms to bind processes, threads, etc. hwloc\_topology\_get\_support() may be used to query about the actual CPU binding support in the currently used operating system.

When the requested binding operation is not available and the HWLOC\_CPUBIND\_ST-RICT flag was passed, the function returns -1. errno is set to ENOSYS when it is not possible to bind the requested kind of object processes/threads. errno is set to EXDEV when the requested cpuset can not be enforced (e.g. some systems only allow one CPU, and some other systems only allow one NUMA node).

If HWLOC\_CPUBIND\_STRICT was not passed, the function may fail as well, or the operating system may use a slightly different operation (with side-effects, smaller binding set, etc.) when the requested operation is not exactly supported.

The most portable version that should be preferred over the others, whenever possible, is the following one which just binds the current program, assuming it is single-threaded:

```
hwloc_set_cpubind(topology, set, 0),
```

If the program may be multithreaded, the following one should be preferred to only bind the current thread:

```
hwloc_set_cpubind(topology, set, HWLOC_CPUBIND_THREAD),
```

#### See also

Some example codes are available under doc/examples/ in the source tree.

#### Note

To unbind, just call the binding function with either a full cpuset or a cpuset equal to the system cpuset.

On some operating systems, CPU binding may have effects on memory binding, see  $\mbox{HWLOC\_CPUBIND\_NOMEMBIND}$ 

Running Istopo \--top or hwloc-ps can be a very convenient tool to check how binding actually happened.

# 22.9.2 Enumeration Type Documentation

22.9.2.1 enum hwloc\_cpubind\_flags\_t

Process/Thread binding flags.

These bit flags can be used to refine the binding policy.

The default (0) is to bind the current process, assumed to be single-threaded, in a non-strict way. This is the most portable way to bind as all operating systems usually provide it.

### Note

Not all systems support all kinds of binding. See the "Detailed Description" section of CPU binding for a description of errors that can occur.

## **Enumerator:**

**HWLOC\_CPUBIND\_PROCESS** Bind all threads of the current (possibly) multi-threaded process.

**HWLOC\_CPUBIND\_THREAD** Bind current thread of current process.

HWLOC\_CPUBIND\_STRICT Request for strict binding from the OS. By default, when the designated CPUs are all busy while other CPUs are idle, operating systems may execute the thread/process on those other CPUs instead of the designated CPUs, to let them progress anyway. Strict binding means that the thread/process will \_never\_ execute on other cpus than the designated CPUs, even when those are busy with other tasks and other CPUs are idle.

Note

Depending on the operating system, strict binding may not be possible (e.g., the OS does not implement it) or not allowed (e.g., for an administrative reasons), and the function will fail in that case.

When retrieving the binding of a process, this flag checks whether all its threads actually have the same binding. If the flag is not given, the binding of each thread will be accumulated.

Note

This flag is meaningless when retrieving the binding of a thread.

HWLOC\_CPUBIND\_NOMEMBIND Avoid any effect on memory binding. On some operating systems, some CPU binding function would also bind the memory on the corresponding NUMA node. It is often not a problem for the application, but if it is, setting this flag will make hwloc avoid using OS functions that would also bind memory. This will however reduce the support of CPU bindings, i.e. potentially return -1 with errno set to ENOSYS in some cases.

This flag is only meaningful when used with functions that set the CPU binding. It is ignored when used with functions that get CPU binding information.

#### 22.9.3 Function Documentation

22.9.3.1 int hwloc\_get\_cpubind ( hwloc\_topology\_t topology, hwloc\_cpuset\_t set, int flags )

Get current process or thread binding.

Writes into set the physical cpuset which the process or thread (according to *flags*) was last bound to.

```
22.9.3.2 int hwloc_get_last_cpu_location ( hwloc_topology_t topology, hwloc_cpuset_t set, int flags )
```

Get the last physical CPU where the current process or thread ran.

The operating system may move some tasks from one processor to another at any time according to their binding, so this function may return something that is already outdated.

flags can include either HWLOC\_CPUBIND\_PROCESS or HWLOC\_CPUBIND\_TH-READ to specify whether the query should be for the whole process (union of all CPUs on which all threads are running), or only the current thread. If the process is single-threaded, flags can be set to zero to let hwloc use whichever method is available on the underlying OS.

22.9.3.3 int hwloc\_get\_proc\_cpubind ( hwloc\_topology\_t topology, hwloc\_pid\_t pid, hwloc\_cpuset\_t set, int flags )

Get the current physical binding of process pid.

#### Note

 $hwloc\_pid\_t$  is  $pid\_t$  on Unix platforms, and HANDLE on native Windows platforms.

As a special case on Linux, if a tid (thread ID) is supplied instead of a pid (process I-D) and HWLOC\_CPUBIND\_THREAD is passed in flags, the binding for that specific thread is returned.

On non-Linux systems, HWLOC\_CPUBIND\_THREAD can not be used in flags.

22.9.3.4 int hwloc\_get\_proc\_last\_cpu\_location ( hwloc\_topology\_t topology, hwloc\_pid\_t pid, hwloc\_cpuset\_t set, int flags )

Get the last physical CPU where a process ran.

The operating system may move some tasks from one processor to another at any time according to their binding, so this function may return something that is already outdated.

#### Note

hwloc\_pid\_t is pid\_t on Unix platforms, and HANDLE on native Windows platforms.

As a special case on Linux, if a tid (thread ID) is supplied instead of a pid (process ID) and HWLOC\_CPUBIND\_THREAD is passed in flags, the last CPU location of that specific thread is returned.

On non-Linux systems, HWLOC\_CPUBIND\_THREAD can not be used in flags.

22.9.3.5 int hwloc\_get\_thread\_cpubind ( hwloc\_topology\_t topology, hwloc\_thread\_t thread, hwloc\_cpuset\_t set, int flags )

Get the current physical binding of thread tid.

## Note

 $\label{lem:hwloc_thread_t} \mbox{hwloc\_thread\_t is } \mbox{pthread\_t on Unix platforms, and } \mbox{HANDLE on native Windows platforms.}$ 

HWLOC\_CPUBIND\_PROCESS can not be used in flags.

```
22.9.3.6 int hwloc_set_cpubind ( hwloc_topology_t topology, hwloc_const_cpuset_t set, int flags )
```

Bind current process or thread on cpus given in physical bitmap set.

### Returns

- -1 with errno set to ENOSYS if the action is not supported
- -1 with errno set to EXDEV if the binding cannot be enforced

22.9 CPU binding 123

22.9.3.7 int hwloc\_set\_proc\_cpubind ( hwloc\_topology\_t topology, hwloc\_pid\_t pid, hwloc\_const\_cpuset\_t set, int flags )

Bind a process pid on cpus given in physical bitmap set.

Note

 $\verb|hwloc_pid_t| is \verb|pid_t| on Unix platforms, and \verb|HANDLE| on native Windows platforms.$ 

As a special case on Linux, if a tid (thread ID) is supplied instead of a pid (process ID) and HWLOC\_CPUBIND\_THREAD is passed in flags, the binding is applied to that specific thread.

On non-Linux systems, HWLOC\_CPUBIND\_THREAD can not be used in flags.

22.9.3.8 int hwloc\_set\_thread\_cpubind ( hwloc\_topology\_t topology, hwloc\_thread\_t thread, hwloc\_const\_cpuset\_t set, int flags )

Bind a thread thread on cpus given in physical bitmap set.

Note

 $\verb|hwloc_thread_t| is pthread_t| on \ Unix \ platforms, \ and \ \verb|HANDLE| on \ native| \\ Windows \ platforms.$ 

HWLOC\_CPUBIND\_PROCESS can not be used in flags.

# 22.10 Memory binding

#### **Enumerations**

- enum hwloc\_membind\_policy\_t { HWLOC\_MEMBIND\_DEFAULT, HWLOC\_MEMBIND\_FIRSTTOUCH, HWLOC\_MEMBIND\_BIND, HWLOC\_MEMBIND\_INT-ERLEAVE, HWLOC\_MEMBIND\_NEXTTOUCH, HWLOC\_MEMBIND\_MIXED }
- enum hwloc\_membind\_flags\_t { HWLOC\_MEMBIND\_PROCESS, HWLOC\_MEMBIND\_THREAD, HWLOC\_MEMBIND\_STRICT, HWLOC\_MEMBIND\_MIGRATE, HWLOC\_MEMBIND\_NOCPUBIND, HWLOC\_MEMBIND\_BYNODESET }

## **Functions**

- int hwloc\_set\_membind (hwloc\_topology\_t topology, hwloc\_const\_bitmap\_t set, hwloc\_membind\_policy\_t policy, int flags)
- int hwloc\_get\_membind (hwloc\_topology\_t topology, hwloc\_bitmap\_t set, hwloc\_membind\_policy\_t \*policy, int flags)
- int hwloc\_set\_proc\_membind (hwloc\_topology\_t topology, hwloc\_pid\_t pid, hwloc\_const\_bitmap\_t set, hwloc\_membind\_policy\_t policy, int flags)
- int hwloc\_get\_proc\_membind (hwloc\_topology\_t topology, hwloc\_pid\_t pid, hwloc\_bitmap\_t set, hwloc\_membind\_policy\_t \*policy, int flags)
- int hwloc\_set\_area\_membind (hwloc\_topology\_t topology, const void \*addr, size\_t len, hwloc\_const\_bitmap\_t set, hwloc\_membind\_policy\_t policy, int flags)
- int hwloc\_get\_area\_membind (hwloc\_topology\_t topology, const void \*addr, size\_t len, hwloc\_bitmap\_t set, hwloc\_membind\_policy\_t \*policy, int flags)
- int hwloc\_get\_area\_memlocation (hwloc\_topology\_t topology, const void \*addr, size\_t len, hwloc\_bitmap\_t set, int flags)
- void \* hwloc\_alloc (hwloc\_topology\_t topology, size\_t len)
- void \* hwloc\_alloc\_membind (hwloc\_topology\_t topology, size\_t len, hwloc\_-const\_bitmap\_t set, hwloc\_membind\_policy\_t policy, int flags)
- static void \* hwloc\_alloc\_membind\_policy (hwloc\_topology\_t topology, size\_t len, hwloc\_const\_bitmap\_t set, hwloc\_membind\_policy\_t policy, int flags)
- int hwloc\_free (hwloc\_topology\_t topology, void \*addr, size\_t len)

## 22.10.1 Detailed Description

Memory binding can be done three ways:

- explicit memory allocation thanks to <a href="https://hww.nembind">hwloc\_alloc\_membind</a>() and friends: the binding will have effect on the memory allocated by these functions.
- implicit memory binding through binding policy: <a href="https://hwloc\_set\_membind">hwloc\_set\_membind</a>() and friends only define the current policy of the process, which will be applied to the subsequent calls to malloc() and friends.
- migration of existing memory ranges, thanks to hwloc\_set\_area\_membind() and friends, which move already-allocated data.

Not all operating systems support all three ways. <a href="https://hww.c.topology\_get\_support">hwloc\_topology\_get\_support</a>() may be used to query about the actual memory binding support in the currently used operating system.

When the requested binding operation is not available and the HWLOC\_MEMBIND\_STRICT flag was passed, the function returns -1. errno will be set to ENOSYS when the system does support the specified action or policy (e.g., some systems only allow binding memory on a per-thread basis, whereas other systems only allow binding memory for all threads in a process). errno will be set to EXDEV when the requested set can not be enforced (e.g., some systems only allow binding memory to a single NUMA node).

If HWLOC\_MEMBIND\_STRICT was not passed, the function may fail as well, or the operating system may use a slightly different operation (with side-effects, smaller binding set, etc.) when the requested operation is not exactly supported.

The most portable form that should be preferred over the others whenever possible is as follows. It allocates some memory hopefully bound to the specified set. To do so, hwloc will possibly have to change the current memory binding policy in order to actually get the memory bound, if the OS does not provide any other way to simply allocate bound memory without changing the policy for all allocations. That is the difference with hwlocalloc membind(), which will never change the current memory binding policy.

Each hwloc memory binding function takes a bitmap argument that is a CPU set by default, or a NUMA memory node set if the flag HWLOC\_MEMBIND\_BYNODESET is specified. See Object Sets (hwloc\_cpuset\_t and hwloc\_nodeset\_t) and The bitmap A-PI for a discussion of CPU sets and NUMA memory node sets. It is also possible to convert between CPU set and node set using hwloc\_cpuset\_to\_nodeset() or hwloc\_cpuset\_from\_nodeset().

Memory binding by CPU set cannot work for CPU-less NUMA memory nodes. Binding by nodeset should therefore be preferred whenever possible.

#### See also

Some example codes are available under doc/examples/ in the source tree.

#### Note

On some operating systems, memory binding affects the CPU binding; see HWL-OC MEMBIND NOCPUBIND

# 22.10.2 Enumeration Type Documentation

22.10.2.1 enum hwloc membind flags t

Memory binding flags.

These flags can be used to refine the binding policy. All flags can be logically OR'ed together with the exception of HWLOC\_MEMBIND\_PROCESS and HWLOC\_MEMBIND\_THREAD; these two flags are mutually exclusive.

Not all systems support all kinds of binding. <a href="https://www.new.google.g

#### **Enumerator:**

- **HWLOC\_MEMBIND\_PROCESS** Set policy for all threads of the specified (possibly multithreaded) process. This flag is mutually exclusive with HWLOC\_MEMBIND\_THREAD.
- **HWLOC\_MEMBIND\_THREAD** Set policy for a specific thread of the current process. This flag is mutually exclusive with HWLOC\_MEMBIND\_PROCESS.
- **HWLOC\_MEMBIND\_STRICT** Request strict binding from the OS. The function will fail if the binding can not be guaranteed / completely enforced.
  - This flag has slightly different meanings depending on which function it is used with.
- **HWLOC\_MEMBIND\_MIGRATE** Migrate existing allocated memory. If the memory cannot be migrated and the HWLOC\_MEMBIND\_STRICT flag is passed, an error will be returned.
- HWLOC\_MEMBIND\_NOCPUBIND Avoid any effect on CPU binding. On some operating systems, some underlying memory binding functions also bind the application to the corresponding CPU(s). Using this flag will cause hwloc to avoid using OS functions that could potentially affect CPU bindings. Note, however, that using NOCPUBIND may reduce hwloc's overall memory binding support. Specifically: some of hwloc's memory binding functions may fail with errno set to ENOSYS when used with NOCPUBIND.
- **HWLOC\_MEMBIND\_BYNODESET** Consider the bitmap argument as a nodeset. The bitmap argument is considered a nodeset if this flag is given, or a cpuset otherwise by default.

Memory binding by CPU set cannot work for CPU-less NUMA memory nodes. Binding by nodeset should therefore be preferred whenever possible.

22.10.2.2 enum hwloc membind policy t

Memory binding policy.

These constants can be used to choose the binding policy. Only one policy can be used at a time (i.e., the values cannot be OR'ed together).

Not all systems support all kinds of binding. <a href="https://www.nwoc\_topology\_get\_support">hwloc\_topology\_get\_support</a>() may be used to query about the actual memory binding policy support in the currently used operating system. See the "Detailed Description" section of <a href="https://www.memory.nwoc.new.new.nwoc.new.

**Enumerator:** 

- HWLOC\_MEMBIND\_DEFAULT Reset the memory allocation policy to the system default. Depending on the operating system, this may correspond to HWLOC\_MEMBIND\_FIRSTTOUCH (Linux, FreeBSD), or HWLOC\_MEMBIND\_BIND (AIX, HP-UX, Solaris, Windows). This policy is never returned by get membind functions. The nodeset argument is ignored.
- HWLOC\_MEMBIND\_FIRSTTOUCH Allocate each memory page individually on the local NUMA node of the thread that touches it. The given nodeset should usually be hwloc\_topology\_get\_topology\_nodeset() so that the touching thread may run and allocate on any node in the system.
  - On AIX, if the nodeset is smaller, pages are allocated locally (if the local node is in the nodeset) or from a random non-local node (otherwise).
- **HWLOC\_MEMBIND\_BIND** Allocate memory on the specified nodes.
- HWLOC\_MEMBIND\_INTERLEAVE Allocate memory on the given nodes in an interleaved / round-robin manner. The precise layout of the memory across multiple NUMA nodes is OS/system specific. Interleaving can be useful when threads distributed across the specified NUMA nodes will all be accessing the whole memory range concurrently, since the interleave will then balance the memory references.
- HWLOC\_MEMBIND\_NEXTTOUCH For each page bound with this policy, by next time it is touched (and next time only), it is moved from its current location to the local NUMA node of the thread where the memory reference occurred (if it needs to be moved at all).
- HWLOC\_MEMBIND\_MIXED Returned by get\_membind() functions when multiple threads or parts of a memory area have differing memory binding policies. Also returned when binding is unknown because binding hooks are empty when the topology is loaded from XML without HWLOC\_THISSYSTEM=1, etc.
- 22.10.3 Function Documentation
- 22.10.3.1 void\* hwloc\_alloc ( hwloc\_topology\_t topology, size\_t len )

Allocate some memory.

This is equivalent to malloc(), except that it tries to allocate page-aligned memory from the OS.

Note

The allocated memory should be freed with <a href="https://hww.nee.gov

22.10.3.2 void\* hwloc\_alloc\_membind ( hwloc\_topology\_t topology, size\_t len, hwloc\_const\_bitmap\_t set, hwloc\_membind\_policy\_t policy, int flags )

Allocate some memory on NUMA memory nodes specified by set.

#### Returns

NULL with errno set to ENOSYS if the action is not supported and HWLOC\_MEM-BIND STRICT is given

NULL with errno set to EXDEV if the binding cannot be enforced and HWLOC\_M-EMBIND STRICT is given

NULL with errno set to ENOMEM if the memory allocation failed even before trying to bind.

If HWLOC\_MEMBIND\_BYNODESET is specified, set is considered a nodeset. - Otherwise it's a cpuset.

#### Note

The allocated memory should be freed with hwloc free().

```
22.10.3.3 static void* hwloc_alloc_membind_policy ( hwloc_topology_t topology, size_t len, hwloc_const_bitmap_t set, hwloc_membind_policy_t policy, int flags ) [inline, static]
```

Allocate some memory on NUMA memory nodes specified by set.

This is similar to hwloc\_alloc\_membind\_nodeset() except that it is allowed to change the current memory binding policy, thus providing more binding support, at the expense of changing the current state.

If HWLOC\_MEMBIND\_BYNODESET is specified, set is considered a nodeset. - Otherwise it's a cpuset.

```
22.10.3.4 int hwloc_free ( hwloc_topology_t topology, void * addr, size_t len )
```

Free memory that was previously allocated by hwloc alloc() or hwloc alloc membind().

```
22.10.3.5 int hwloc_get_area_membind ( hwloc_topology_t topology, const void * addr, size_t len, hwloc_bitmap_t set, hwloc_membind_policy_t * policy, int flags )
```

Query the CPUs near the physical NUMA node(s) and binding policy of the memory identified by (addr, len).

This function has two output parameters: set and policy. The values returned in these parameters depend on both the flags passed in and the memory binding policies and nodesets of the pages in the address range.

If HWLOC\_MEMBIND\_STRICT is specified, the target pages are first checked to see if they all have the same memory binding policy and nodeset. If they do not, -1 is returned and errno is set to EXDEV. If they are identical across all pages, the set and policy are returned in set and policy, respectively.

If HWLOC\_MEMBIND\_STRICT is not specified, the union of all NUMA node(s) containing pages in the address range is calculated. If all pages in the target have the same

policy, it is returned in policy. Otherwise, policy is set to HWLOC\_MEMBIND\_M-IXED.

If HWLOC\_MEMBIND\_BYNODESET is specified, set is considered a nodeset. - Otherwise it's a cpuset.

If any other flags are specified, -1 is returned and errno is set to EINVAL.

If len is 0, -1 is returned and errno is set to EINVAL.

22.10.3.6 int hwloc\_get\_area\_memlocation ( hwloc\_topology\_t topology, const void \* addr, size\_t len, hwloc\_bitmap\_t set, int flags )

Get the NUMA nodes where memory identified by (addr, len) is physically allocated.

Fills set according to the NUMA nodes where the memory area pages are physically allocated. If no page is actually allocated yet, set may be empty.

If pages spread to multiple nodes, it is not specified whether they spread equitably, or whether most of them are on a single node, etc.

The operating system may move memory pages from one processor to another at any time according to their binding, so this function may return something that is already outdated.

If HWLOC\_MEMBIND\_BYNODESET is specified in flags, set is considered a node-set. Otherwise it's a cpuset.

If len is 0, set is emptied.

22.10.3.7 int hwloc\_get\_membind ( hwloc\_topology\_t topology, hwloc\_bitmap\_t set, hwloc\_membind\_policy\_t \* policy, int flags )

Query the default memory binding policy and physical locality of the current process or thread.

This function has two output parameters: set and policy. The values returned in these parameters depend on both the flags passed in and the current memory binding policies and nodesets in the queried target.

Passing the HWLOC\_MEMBIND\_PROCESS flag specifies that the query target is the current policies and nodesets for all the threads in the current process. Passing HWLO-C\_MEMBIND\_THREAD specifies that the query target is the current policy and nodeset for only the thread invoking this function.

If neither of these flags are passed (which is the most portable method), the process is assumed to be single threaded. This allows hwloc to use either process-based OS functions or thread-based OS functions, depending on which are available.

HWLOC\_MEMBIND\_STRICT is only meaningful when HWLOC\_MEMBIND\_PROCESS is also specified. In this case, hwloc will check the default memory policies and nodesets for all threads in the process. If they are not identical, -1 is returned and errno is set to EXDEV. If they are identical, the values are returned in set and policy.

Otherwise, if HWLOC MEMBIND PROCESS is specified (and HWLOC MEMBIND -

STRICT is *not* specified), the default set from each thread is logically OR'ed together. If all threads' default policies are the same, policy is set to that policy. If they are different, policy is set to HWLOC\_MEMBIND\_MIXED.

In the HWLOC\_MEMBIND\_THREAD case (or when neither HWLOC\_MEMBIND\_PROCESS or HWLOC\_MEMBIND\_THREAD is specified), there is only one set and policy; they are returned in set and policy, respectively.

If HWLOC\_MEMBIND\_BYNODESET is specified, set is considered a nodeset. - Otherwise it's a cpuset.

If any other flags are specified, -1 is returned and errno is set to EINVAL.

22.10.3.8 int hwloc\_get\_proc\_membind ( hwloc\_topology\_t topology, hwloc\_pid\_t pid, hwloc\_bitmap\_t set, hwloc\_membind\_policy\_t \* policy, int flags )

Query the default memory binding policy and physical locality of the specified process.

This function has two output parameters: set and policy. The values returned in these parameters depend on both the flags passed in and the current memory binding policies and nodesets in the queried target.

Passing the HWLOC\_MEMBIND\_PROCESS flag specifies that the query target is the current policies and nodesets for all the threads in the specified process. If HWLOC\_M-EMBIND\_PROCESS is not specified (which is the most portable method), the process is assumed to be single threaded. This allows hwloc to use either process-based OS functions or thread-based OS functions, depending on which are available.

Note that it does not make sense to pass HWLOC\_MEMBIND\_THREAD to this function.

If HWLOC\_MEMBIND\_STRICT is specified, hwloc will check the default memory policies and nodesets for all threads in the specified process. If they are not identical, -1 is returned and errno is set to EXDEV. If they are identical, the values are returned in set and policy.

Otherwise, set is set to the logical OR of all threads' default set. If all threads' default policies are the same, policy is set to that policy. If they are different, policy is set to HWLOC\_MEMBIND\_MIXED.

If HWLOC\_MEMBIND\_BYNODESET is specified, set is considered a nodeset. - Otherwise it's a cpuset.

If any other flags are specified, -1 is returned and errno is set to EINVAL.

#### Note

hwloc\_pid\_t is pid\_t on Unix platforms, and HANDLE on native Windows platforms.

22.10.3.9 int hwloc\_set\_area\_membind ( hwloc\_topology\_t topology, const void \* addr, size\_t len, hwloc\_const\_bitmap\_t set, hwloc\_membind\_policy\_t policy, int flags )

Bind the already-allocated memory identified by (addr, len) to the NUMA node(s) specified by set.

If HWLOC\_MEMBIND\_BYNODESET is specified, set is considered a nodeset. - Otherwise it's a cpuset.

#### Returns

0 if len is 0.

- -1 with errno set to ENOSYS if the action is not supported
- -1 with errno set to EXDEV if the binding cannot be enforced

```
22.10.3.10 int hwloc_set_membind ( hwloc_topology_t topology, hwloc_const_bitmap_t set, hwloc_membind_policy_t policy, int flags )
```

Set the default memory binding policy of the current process or thread to prefer the NUMA node(s) specified by set.

If neither HWLOC\_MEMBIND\_PROCESS nor HWLOC\_MEMBIND\_THREAD is specified, the current process is assumed to be single-threaded. This is the most portable form as it permits hwloc to use either process-based OS functions or thread-based OS functions, depending on which are available.

If HWLOC\_MEMBIND\_BYNODESET is specified, set is considered a nodeset. - Otherwise it's a cpuset.

#### Returns

- -1 with errno set to ENOSYS if the action is not supported
- -1 with errno set to EXDEV if the binding cannot be enforced

```
22.10.3.11 int hwloc_set_proc_membind ( hwloc_topology_t topology, hwloc_pid_t pid, hwloc_const_bitmap_t set, hwloc_membind_policy_t policy, int flags )
```

Set the default memory binding policy of the specified process to prefer the NUMA node(s) specified by set.

If HWLOC\_MEMBIND\_BYNODESET is specified, set is considered a nodeset. - Otherwise it's a cpuset.

# Returns

- -1 with errno set to ENOSYS if the action is not supported
- -1 with errno set to EXDEV if the binding cannot be enforced

## Note

 $\verb|hwloc_pid_t| is pid_t| on Unix platforms, and \verb|HANDLE| on native Windows| platforms.$ 

# 22.11 Changing the Source of Topology Discovery

## **Enumerations**

 enum hwloc\_topology\_components\_flag\_e { HWLOC\_TOPOLOGY\_COMPON-ENTS\_FLAG\_BLACKLIST }

## **Functions**

- int hwloc\_topology\_set\_pid (hwloc\_topology\_t restrict topology, hwloc\_pid\_t pid)
- int hwloc\_topology\_set\_synthetic (hwloc\_topology\_t restrict topology, const char \*restrict description)
- int hwloc\_topology\_set\_xml (hwloc\_topology\_t restrict topology, const char \*restrict xmlpath)
- int hwloc\_topology\_set\_xmlbuffer (hwloc\_topology\_t restrict topology, const char \*restrict buffer, int size)
- int hwloc\_topology\_set\_components (hwloc\_topology\_t restrict topology, unsigned long flags, const char \*restrict name)

# 22.11.1 Detailed Description

If none of the functions below is called, the default is to detect all the objects of the machine that the caller is allowed to access.

This default behavior may also be modified through environment variables if the application did not modify it already. Setting HWLOC\_XMLFILE in the environment enforces the discovery from a XML file as if hwloc\_topology\_set\_xml() had been called. Setting HWLOC\_SYNTHETIC enforces a synthetic topology as if hwloc\_topology\_set\_synthetic() had been called.

Finally, HWLOC\_THISSYSTEM enforces the return value of hwloc\_topology\_is\_thissystem().

## 22.11.2 Enumeration Type Documentation

22.11.2.1 enum hwloc\_topology\_components\_flag\_e

Flags to be passed to hwloc\_topology\_set\_components()

#### Enumerator:

**HWLOC\_TOPOLOGY\_COMPONENTS\_FLAG\_BLACKLIST** Blacklist the target component from being used.

# 22.11.3 Function Documentation

22.11.3.1 int hwloc\_topology\_set\_components ( hwloc\_topology\_t restrict topology, unsigned long flags, const char \*restrict name )

Prevent a discovery component from being used for a topology.

name is the name of the discovery component that should not be used when loading topology topology. The name is a string such as "cuda".

For components with multiple phases, it may also be suffixed with the name of a phase, for instance "linux:io".

flags should be HWLOC\_TOPOLOGY\_COMPONENTS\_FLAG\_BLACKLIST.

This may be used to avoid expensive parts of the discovery process. For instance, - CUDA-specific discovery may be expensive and unneeded while generic I/O discovery could still be useful.

22.11.3.2 int hwloc\_topology\_set\_pid ( hwloc\_topology\_t restrict topology, hwloc\_pid\_t pid )

Change which process the topology is viewed from.

On some systems, processes may have different views of the machine, for instance the set of allowed CPUs. By default, hwloc exposes the view from the current process. Calling <a href="hwloc\_topology\_set\_pid">hwloc\_topology\_set\_pid</a>() permits to make it expose the topology of the machine from the point of view of another process.

Note

 $\verb|hwloc_pid_t| is pid_t| on Unix platforms, and \verb|HANDLE| on native Windows| platforms.$ 

-1 is returned and errno is set to ENOSYS on platforms that do not support this feature.

22.11.3.3 int hwloc\_topology\_set\_synthetic ( hwloc\_topology\_t restrict topology, const char \*restrict description )

Enable synthetic topology.

Gather topology information from the given description, a space-separated string of <type:number> describing the object type and arity at each level. All types may be omitted (space-separated string of numbers) so that hwloc chooses all types according to usual topologies. See also the Synthetic topologies.

Setting the environment variable HWLOC\_SYNTHETIC may also result in this behavior.

If description was properly parsed and describes a valid topology configuration, this function returns 0. Otherwise -1 is returned and errno is set to EINVAL.

Note that this function does not actually load topology information; it just tells hwloc where to load it from. You'll still need to invoke <a href="hwloc\_topology\_load">hwloc\_topology\_load</a>() to actually load the topology information.

#### Note

For convenience, this backend provides empty binding hooks which just return success.

On success, the synthetic component replaces the previously enabled component (if any), but the topology is not actually modified until hwloc topology load().

22.11.3.4 int hwloc\_topology\_set\_xml ( hwloc\_topology\_t restrict topology, const char \*restrict xmlpath )

Enable XML-file based topology.

Gather topology information from the XML file given at xmlpath. Setting the environment variable HWLOC\_XMLFILE may also result in this behavior. This file may have been generated earlier with hwloc\_topology\_export\_xml() in hwloc/export.h, or Istopo file.xml.

Note that this function does not actually load topology information; it just tells hwloc where to load it from. You'll still need to invoke <a href="hwloc\_topology\_load">hwloc\_topology\_load</a>() to actually load the topology information.

#### Returns

-1 with errno set to EINVAL on failure to read the XML file.

#### Note

See also hwloc\_topology\_set\_userdata\_import\_callback() for importing application-specific object userdata.

For convenience, this backend provides empty binding hooks which just return success. To have hwloc still actually call OS-specific hooks, the HWLOC\_TOPOLOGY\_FLAG\_IS\_THISSYSTEM has to be set to assert that the loaded file is really the underlying system.

On success, the XML component replaces the previously enabled component (if any), but the topology is not actually modified until <a href="https://hww.nobleguene.com/hwloc\_topology\_load">hwloc\_topology\_load</a>().

22.11.3.5 int hwloc\_topology\_set\_xmlbuffer ( hwloc\_topology\_t restrict topology, const char \*restrict buffer, int size )

Enable XML based topology using a memory buffer (instead of a file, as with hwloc\_topology\_set\_xml()).

Gather topology information from the XML memory buffer given at buffer and of length size. This buffer may have been filled earlier with hwloc\_topology\_export\_xmlbuffer() in hwloc/export.h.

Note that this function does not actually load topology information; it just tells hwloc where to load it from. You'll still need to invoke <a href="hwloc\_topology\_load">hwloc\_topology\_load</a>() to actually load the topology information.

# Returns

-1 with errno set to EINVAL on failure to read the XML buffer.

## Note

See also  $hwloc\_topology\_set\_userdata\_import\_callback()$  for importing application-specific object userdata.

For convenience, this backend provides empty binding hooks which just return success. To have hwloc still actually call OS-specific hooks, the HWLOC\_TOPOLOGY\_FLAG\_IS\_THISSYSTEM has to be set to assert that the loaded file is really the underlying system.

# 22.12 Topology Detection Configuration and Query

## **Data Structures**

struct hwloc\_topology\_discovery\_support

Flags describing actual discovery support for this topology.

struct hwloc topology cpubind support

Flags describing actual PU binding support for this topology.

• struct hwloc\_topology\_membind\_support

Flags describing actual memory binding support for this topology.

struct hwloc\_topology\_support

Set of flags describing actual support for this topology.

#### **Enumerations**

- enum hwloc\_topology\_flags\_e { HWLOC\_TOPOLOGY\_FLAG\_INCLUDE\_DISA-LLOWED, HWLOC\_TOPOLOGY\_FLAG\_IS\_THISSYSTEM, HWLOC\_TOPOLO-GY\_FLAG\_THISSYSTEM\_ALLOWED\_RESOURCES }
- enum hwloc\_type\_filter\_e { HWLOC\_TYPE\_FILTER\_KEEP\_ALL, HWLOC\_TYPE\_FILTER\_KEEP\_NONE, HWLOC\_TYPE\_FILTER\_KEEP\_STRUCTURE, HWLOC\_TYPE\_FILTER\_KEEP\_IMPORTANT }

# **Functions**

- int hwloc\_topology\_set\_flags (hwloc\_topology\_t topology, unsigned long flags)
- unsigned long hwloc\_topology\_get\_flags (hwloc\_topology\_t topology)
- int hwloc\_topology\_is\_thissystem (hwloc\_topology\_t restrict topology)
- struct hwloc\_topology\_support \* hwloc\_topology\_get\_support (hwloc\_topologyt restrict topology)
- int hwloc\_topology\_set\_type\_filter (hwloc\_topology\_t topology, hwloc\_obj\_type\_t type, enum hwloc\_type\_filter\_e filter)
- int hwloc\_topology\_get\_type\_filter (hwloc\_topology\_t topology, hwloc\_obj\_type\_t type, enum hwloc\_type\_filter\_e \*filter)
- int hwloc\_topology\_set\_all\_types\_filter (hwloc\_topology\_t topology, enum hwloc-\_type\_filter\_e filter)
- int hwloc\_topology\_set\_cache\_types\_filter (hwloc\_topology\_t topology, enum hwloc type filter e filter)
- int hwloc\_topology\_set\_icache\_types\_filter (hwloc\_topology\_t topology, enum hwloc\_type\_filter\_e filter)
- int hwloc\_topology\_set\_io\_types\_filter (hwloc\_topology\_t topology, enum hwloctype\_filter\_e filter)
- void hwloc\_topology\_set\_userdata (hwloc\_topology\_t topology, const void \*userdata)
- void \* hwloc\_topology\_get\_userdata (hwloc\_topology\_t topology)

# 22.12.1 Detailed Description

Several functions can optionally be called between hwloc\_topology\_init() and hwloc\_topology\_load() to configure how the detection should be performed, e.g. to ignore some objects types, define a synthetic topology, etc.

# 22.12.2 Enumeration Type Documentation

22.12.2.1 enum hwloc\_topology\_flags\_e

Flags to be set onto a topology context before load.

Flags should be given to hwloc\_topology\_set\_flags(). They may also be returned by hwloc topology get flags().

#### **Enumerator:**

HWLOC\_TOPOLOGY\_FLAG\_INCLUDE\_DISALLOWED Detect the whole system, ignore reservations, include disallowed objects. Gather all resources, even if some were disabled by the administrator. For instance, ignore Linux Cgroup/Cpusets and gather all processors and memory nodes.

When this flag is not set, PUs and NUMA nodes that are disallowed are not added to the topology. Parent objects (package, core, cache, etc.) are added only if some of their children are allowed. All existing PUs and NUMA nodes in the topology are allowed. hwloc\_topology\_get\_allowed\_cpuset() and hwloc\_topology\_get\_allowed\_nodeset() are equal to the root object cpuset and nodeset.

When this flag is set, the actual sets of allowed PUs and NUMA nodes are given by hwloc\_topology\_get\_allowed\_cpuset() and hwloc\_topology\_get\_allowed\_nodeset(). They may be smaller than the root object cpuset and nodeset.

If the current topology is exported to XML and reimported later, this flag should be set again in the reimported topology so that disallowed resources are reimported as well.

HWLOC\_TOPOLOGY\_FLAG\_IS\_THISSYSTEM Assume that the selected backend provides the topology for the system on which we are running. This forces hwloc\_topology\_is\_thissystem() to return 1, i.e. makes hwloc assume that the selected backend provides the topology for the system on which we are running, even if it is not the OS-specific backend but the XML backend for instance. This means making the binding functions actually call the OS-specific system calls and really do binding, while the XML backend would otherwise provide empty hooks just returning success.

Setting the environment variable HWLOC\_THISSYSTEM may also result in the same behavior.

This can be used for efficiency reasons to first detect the topology once, save it to an XML file, and quickly reload it later through the XML backend, but still having binding functions actually do bind.

HWLOC\_TOPOLOGY\_FLAG\_THISSYSTEM\_ALLOWED\_RESOURCES Get the set of allowed resources from the local operating system even if the topology was loaded from XML or synthetic description. If the topology was loaded from XML or from a synthetic string, restrict it by applying the current process restrictions such as Linux Cgroup/Cpuset.

This is useful when the topology is not loaded directly from the local machine (e.g. for performance reason) and it comes with all resources, while the running process is restricted to only parts of the machine.

This flag is ignored unless HWLOC\_TOPOLOGY\_FLAG\_IS\_THISSYSTEM is also set since the loaded topology must match the underlying machine where restrictions will be gathered from.

Setting the environment variable HWLOC\_THISSYSTEM\_ALLOWED\_RES-OURCES would result in the same behavior.

22.12.2.2 enum hwloc\_type\_filter\_e

Type filtering flags.

By default, most objects are kept (HWLOC\_TYPE\_FILTER\_KEEP\_ALL). Instruction caches, I/O and Misc objects are ignored by default (HWLOC\_TYPE\_FILTER\_KEE-P\_NONE). Die and Group levels are ignored unless they bring structure (HWLOC\_TY-PE\_FILTER\_KEEP\_STRUCTURE).

Note that group objects are also ignored individually (without the entire level) when they do not bring structure.

#### **Enumerator:**

- HWLOC\_TYPE\_FILTER\_KEEP\_ALL Keep all objects of this type. Cannot be set for HWLOC\_OBJ\_GROUP (groups are designed only to add more structure to the topology).
- **HWLOC\_TYPE\_FILTER\_KEEP\_NONE** Ignore all objects of this type. The bottom-level type HWLOC\_OBJ\_PU, the HWLOC\_OBJ\_NUMANODE type, and the top-level type HWLOC\_OBJ\_MACHINE may not be ignored.
- HWLOC\_TYPE\_FILTER\_KEEP\_STRUCTURE Only ignore objects if their entire level does not bring any structure. Keep the entire level of objects if at least one of these objects adds structure to the topology. An object brings structure when it has multiple children and it is not the only child of its parent.

If all objects in the level are the only child of their parent, and if none of them has multiple children, the entire level is removed.

Cannot be set for I/O and Misc objects since the topology structure does not matter there.

HWLOC\_TYPE\_FILTER\_KEEP\_IMPORTANT Only keep likely-important objects of the given type. It is only useful for I/O object types. For HWLOC\_OBJ\_PCI\_DEVICE and HWLOC\_OBJ\_OS\_DEVICE, it means that only objects of major/common kinds are kept (storage, network, OpenFabrics, Intel MICs, C-UDA, OpenCL, NVML, and displays). Also, only OS devices directly attached on PCI (e.g. no USB) are reported. For HWLOC\_OBJ\_BRIDGE, it means that bridges are kept only if they have children.

This flag equivalent to HWLOC\_TYPE\_FILTER\_KEEP\_ALL for Normal, - Memory and Misc types since they are likely important.

#### 22.12.3 Function Documentation

22.12.3.1 unsigned long hwloc\_topology\_get\_flags ( hwloc\_topology\_t topology )

Get OR'ed flags of a topology.

Get the OR'ed set of hwloc\_topology\_flags\_e of a topology.

#### Returns

the flags previously set with hwloc topology set flags().

Retrieve the topology support.

Each flag indicates whether a feature is supported. If set to 0, the feature is not supported. If set to 1, the feature is supported, but the corresponding call may still fail in some corner cases.

These features are also listed by hwloc-info \--support

```
22.12.3.3 int hwloc_topology_get_type_filter ( hwloc_topology_t topology, hwloc_obj_type_t type, enum hwloc_type_filter_e * filter )
```

Get the current filtering for the given object type.

```
22.12.3.4 void* hwloc topology get userdata ( hwloc topology t topology )
```

Retrieve the topology-specific userdata pointer.

```
22.12.3.5 int hwloc_topology_is_thissystem ( hwloc_topology_t restrict topology )
```

Does the topology context come from this system?

# Returns

1 if this topology context was built using the system running this program.

0 instead (for instance if using another file-system root, a XML topology file, or a synthetic topology).

22.12.3.6 int hwloc\_topology\_set\_all\_types\_filter ( hwloc\_topology\_t topology, enum hwloc\_type\_filter\_e filter )

Set the filtering for all object types.

If some types do not support this filtering, they are silently ignored.

22.12.3.7 int hwloc\_topology\_set\_cache\_types\_filter ( hwloc\_topology\_t topology, enum hwloc\_type\_filter\_e filter )

Set the filtering for all CPU cache object types.

Memory-side caches are not involved since they are not CPU caches.

22.12.3.8 int hwloc\_topology\_set\_flags ( hwloc\_topology\_t topology, unsigned long flags )

Set OR'ed flags to non-yet-loaded topology.

Set a OR'ed set of hwloc\_topology\_flags\_e onto a topology that was not yet loaded.

If this function is called multiple times, the last invokation will erase and replace the set of flags that was previously set.

The flags set in a topology may be retrieved with <a href="https://www.topology\_get\_flags">https://www.topology\_get\_flags</a>()

22.12.3.9 int hwloc\_topology\_set\_icache\_types\_filter ( hwloc\_topology\_t topology, enum hwloc\_type\_filter\_e filter )

Set the filtering for all CPU instruction cache object types.

Memory-side caches are not involved since they are not CPU caches.

22.12.3.10 int hwloc\_topology\_set\_io\_types\_filter ( hwloc\_topology\_t topology, enum hwloc\_type\_filter\_e filter )

Set the filtering for all I/O object types.

22.12.3.11 int hwloc\_topology\_set\_type\_filter ( hwloc\_topology\_t topology, hwloc\_obj\_type\_t type, enum hwloc\_type\_filter\_e filter )

Set the filtering for the given object type.

22.12.3.12 void hwloc\_topology\_set\_userdata ( hwloc\_topology\_t topology, const void \* userdata )

Set the topology-specific userdata pointer.

Each topology may store one application-given private data pointer. It is initialized to  $\mathtt{NULL}$ . hwloc will never modify it.

Use it as you wish, after <a href="hwloc\_topology\_init">hwloc\_topolog\_destroy()</a>.

This pointer is not exported to XML.

# 22.13 Modifying a loaded Topology

#### **Enumerations**

- enum hwloc\_restrict\_flags\_e { HWLOC\_RESTRICT\_FLAG\_REMOVE\_CPULE-SS, HWLOC\_RESTRICT\_FLAG\_BYNODESET = (1UL<<3), HWLOC\_REST-RICT\_FLAG\_REMOVE\_MEMLESS, HWLOC\_RESTRICT\_FLAG\_ADAPT\_MIS-C, HWLOC\_RESTRICT\_FLAG\_ADAPT\_IO }
- enum hwloc\_allow\_flags\_e { HWLOC\_ALLOW\_FLAG\_ALL, HWLOC\_ALLOW\_-FLAG\_LOCAL\_RESTRICTIONS, HWLOC\_ALLOW\_FLAG\_CUSTOM }

## **Functions**

- int hwloc\_topology\_restrict (hwloc\_topology\_t restrict topology, hwloc\_const\_-bitmap t set, unsigned long flags)
- int hwloc\_topology\_allow (hwloc\_topology\_t restrict topology, hwloc\_const\_-cpuset\_t cpuset, hwloc\_const\_nodeset\_t nodeset, unsigned long flags)
- hwloc\_obj\_t hwloc\_topology\_insert\_misc\_object (hwloc\_topology\_t topology, hwloc\_obj\_t parent, const char \*name)
- hwloc\_obj\_t hwloc\_topology\_alloc\_group\_object (hwloc\_topology\_t topology)
- hwloc\_obj\_t hwloc\_topology\_insert\_group\_object (hwloc\_topology\_t topology, hwloc\_obj\_t group)
- int hwloc\_obj\_add\_other\_obj\_sets (hwloc\_obj\_t dst, hwloc\_obj\_t src)

# 22.13.1 Enumeration Type Documentation

22.13.1.1 enum hwloc\_allow\_flags\_e

Flags to be given to hwloc topology allow().

# Enumerator:

- **HWLOC\_ALLOW\_FLAG\_ALL** Mark all objects as allowed in the topology. cpuset and nodeset given to hwloc\_topology\_allow() must be NULL.
- HWLOC\_ALLOW\_FLAG\_LOCAL\_RESTRICTIONS Only allow objects that are available to the current process. The topology must have HWLOC\_TOPO-LOGY\_FLAG\_IS\_THISSYSTEM so that the set of available resources can actually be retrieved from the operating system.

cpuset and nodeset given to hwloc\_topology\_allow() must be NULL.

HWLOC\_ALLOW\_FLAG\_CUSTOM Allow a custom set of objects, given to hwloc\_topology\_allow() as cpuset and/or nodeset parameters. 22.13.1.2 enum hwloc\_restrict\_flags\_e

Flags to be given to hwloc\_topology\_restrict().

#### **Enumerator:**

- HWLOC\_RESTRICT\_FLAG\_REMOVE\_CPULESS Remove all objects that became CPU-less. By default, only objects that contain no PU and no memory are removed. This flag may not be used with HWLOC\_RESTRICT\_FLAG\_B-YNODESET.
- HWLOC\_RESTRICT\_FLAG\_BYNODESET Restrict by nodeset instead of CPU set. Only keep objects whose nodeset is included or partially included in the given set. This flag may not be used with HWLOC\_RESTRICT\_FLAG\_REMOVE\_CPULESS.
- HWLOC\_RESTRICT\_FLAG\_REMOVE\_MEMLESS Remove all objects that became Memory-less. By default, only objects that contain no PU and no memory are removed. This flag may only be used with HWLOC\_RESTRICT\_FLAGE BYNODESET.
- HWLOC\_RESTRICT\_FLAG\_ADAPT\_MISC Move Misc objects to ancestors if their parents are removed during restriction. If this flag is not set, Misc objects are removed when their parents are removed.
- **HWLOC\_RESTRICT\_FLAG\_ADAPT\_IO** Move I/O objects to ancestors if their parents are removed during restriction. If this flag is not set, I/O devices and bridges are removed when their parents are removed.

## 22.13.2 Function Documentation

22.13.2.1 int hwloc obj add other obj sets ( hwloc obj t dst, hwloc obj t src )

Setup object cpusets/nodesets by OR'ing another object's sets.

For each defined cpuset or nodeset in src, allocate the corresponding set in dst and add src to it by OR'ing sets.

This function is convenient between hwloc\_topology\_alloc\_group\_object() and hwloc\_topology\_insert\_group\_object(). It builds the sets of the new Group that will be inserted as a new intermediate parent of several objects.

22.13.2.2 hwloc\_obj\_t hwloc\_topology\_alloc\_group\_object ( hwloc\_topology\_t topology )

Allocate a Group object to insert later with hwloc\_topology\_insert\_group\_object().

This function returns a new Group object. The caller should (at least) initialize its sets before inserting the object. See <a href="https://hww.new.group.object">hwloc\_topology\_insert\_group\_object()</a>.

The subtype object attribute may be set to display something else than "Group" as the type name for this object in Istopo. Custom name/value info pairs may be added with hwloc\_obj\_add\_info() after insertion.

The kind group attribute should be 0. The subkind group attribute may be set to identify multiple Groups of the same level.

It is recommended not to set any other object attribute before insertion, since the Group may get discarded during insertion.

The object will be destroyed if passed to <a href="https://hwloc\_topology\_insert\_group\_object">hwloc\_topology\_insert\_group\_object</a>() without any set defined.

22.13.2.3 int hwloc\_topology\_allow ( hwloc\_topology\_t restrict *topology,* hwloc\_const\_cpuset\_t *cpuset,* hwloc\_const\_nodeset\_t *nodeset,* unsigned long *flags* )

Change the sets of allowed PUs and NUMA nodes in the topology.

This function only works if the HWLOC\_TOPOLOGY\_FLAG\_INCLUDE\_DISALLOWED was set on the topology. It does not modify any object, it only changes the sets returned by hwloc\_topology\_get\_allowed\_cpuset() and hwloc\_topology\_get\_allowed\_nodeset().

It is notably useful when importing a topology from another process running in a different Linux Cgroup.

flags must be set to one flag among hwloc allow flags e.

#### Note

Removing objects from a topology should rather be performed with hwloc\_topology\_restrict().

22.13.2.4 hwloc\_obj\_t hwloc\_topology\_insert\_group\_object ( hwloc\_topology\_t topology, hwloc\_obj\_t group )

Add more structure to the topology by adding an intermediate Group.

The caller should first allocate a new Group object with <a href="https://hww.ncbject">hwloc\_topology\_alloc\_group\_object</a>(). Then it must setup at least one of its CPU or node sets to specify the final location of the Group in the topology. Then the object can be passed to this function for actual insertion in the topology.

The group dont\_merge attribute may be set to prevent the core from ever merging this object with another object hierarchically-identical.

Either the cpuset or nodeset field (or both, if compatible) must be set to a non-empty bitmap. The complete\_cpuset or complete\_nodeset may be set instead if inserting with respect to the complete topology (including disallowed, offline or unknown objects).

It grouping several objects, hwloc\_obj\_add\_other\_obj\_sets() is an easy way to build the Group sets iteratively.

These sets cannot be larger than the current topology, or they would get restricted silently.

The core will setup the other sets after actual insertion.

#### Returns

The inserted object if it was properly inserted.

An existing object if the Group was discarded because the topology already contained an object at the same location (the Group did not add any locality information). Any name/info key pair set before inserting is appended to the existing object. NULL if the insertion failed because of conflicting sets in topology tree.

NULL if Group objects are filtered-out of the topology (HWLOC\_TYPE\_FILTER\_K-EEP\_NONE).

 $\mathtt{NULL}$  if the object was discarded because no set was initialized in the Group before insert, or all of them were empty.

```
22.13.2.5 hwloc_obj_t hwloc_topology_insert_misc_object ( hwloc_topology_t topology, hwloc_obj_t parent, const char * name )
```

Add a MISC object as a leaf of the topology.

A new MISC object will be created and inserted into the topology at the position given by parent. It is appended to the list of existing Misc children, without ever adding any intermediate hierarchy level. This is useful for annotating the topology without actually changing the hierarchy.

name is supposed to be unique across all Misc objects in the topology. It will be duplicated to setup the new object attributes.

The new leaf object will not have any cpuset.

#### Returns

```
the newly-created object {\tt NULL} on error. {\tt NULL} if Misc objects are filtered-out of the topology (HWLOC_TYPE_FILTER_KE-EP_NONE).
```

## Note

If name contains some non-printable characters, they will be dropped when exporting to XML, see hwloc\_topology\_export\_xml() in hwloc/export.h.

```
22.13.2.6 int hwloc_topology_restrict ( hwloc_topology_t restrict topology, hwloc_const_bitmap_t set, unsigned long flags )
```

Restrict the topology to the given CPU set or nodeset.

Topology topology is modified so as to remove all objects that are not included (or partially included) in the CPU set set. All objects CPU and node sets are restricted accordingly.

If HWLOC\_RESTRICT\_FLAG\_BYNODESET is passed in flags, set is considered a nodeset instead of a CPU set.

flags is a OR'ed set of hwloc\_restrict\_flags\_e.

# Note

This call may not be reverted by restricting back to a larger set. Once dropped during restriction, objects may not be brought back, except by loading another topology with <a href="https://www.ncept.org/back">hwloc\_topology\_load()</a>.

#### Returns

0 on success.

- -1 with errno set to EINVAL if the input set is invalid. The topology is not modified in this case.
- -1 with errno set to ENOMEM on failure to allocate internal data. The topology is reinitialized in this case. It should be either destroyed with <a href="https://hww.nc.topology\_destroy">hwloc\_topology\_destroy</a>() or configured and loaded again.

# 22.14 Finding Objects inside a CPU set

# **Functions**

- static hwloc\_obj\_t hwloc\_get\_first\_largest\_obj\_inside\_cpuset (hwloc\_topology\_t topology, hwloc\_const\_cpuset\_t set)
- int hwloc\_get\_largest\_objs\_inside\_cpuset (hwloc\_topology\_t topology, hwloc\_const\_cpuset\_t set, hwloc\_obj\_t \*restrict objs, int max)
- static hwloc\_obj\_t hwloc\_get\_next\_obj\_inside\_cpuset\_by\_depth (hwloc\_-topology\_t topology, hwloc\_const\_cpuset\_t set, int depth, hwloc\_obj\_t prev)
- static hwloc\_obj\_t hwloc\_get\_next\_obj\_inside\_cpuset\_by\_type (hwloc\_topology\_topology, hwloc\_const\_cpuset\_t set, hwloc\_obj\_type\_t type, hwloc\_obj\_t prev)
- static hwloc\_obj\_t hwloc\_get\_obj\_inside\_cpuset\_by\_depth (hwloc\_topology\_t topology, hwloc\_const\_cpuset\_t set, int depth, unsigned idx)
- static hwloc\_obj\_t hwloc\_get\_obj\_inside\_cpuset\_by\_type (hwloc\_topology\_t topology, hwloc\_const\_cpuset\_t set, hwloc\_obj\_type\_t type, unsigned idx)
- static unsigned hwloc\_get\_nbobjs\_inside\_cpuset\_by\_depth (hwloc\_topology\_-t topology, hwloc\_const\_cpuset\_t set, int depth)
- static int hwloc\_get\_nbobjs\_inside\_cpuset\_by\_type (hwloc\_topology\_t topology, hwloc\_const\_cpuset\_t set, hwloc\_obj\_type\_t type)
- static int hwloc\_get\_obj\_index\_inside\_cpuset (hwloc\_topology\_t topology, hwloc-\_const\_cpuset\_t set, hwloc\_obj\_t obj)

# 22.14.1 Function Documentation

Get the first largest object included in the given cpuset set.

#### Returns

the first object that is included in set and whose parent is not.

This is convenient for iterating over all largest objects within a CPU set by doing a loop getting the first largest object and clearing its CPU set from the remaining CPU set.

```
22.14.1.2 int hwloc_get_largest_objs_inside_cpuset ( hwloc_topology_t topology, hwloc_const_cpuset_t set, hwloc_obj_t *restrict objs, int max )
```

Get the set of largest objects covering exactly a given cpuset set.

### **Returns**

the number of objects returned in objs.

Return the number of objects at depth depth included in CPU set set.

#### Note

Objects with empty CPU sets are ignored (otherwise they would be considered included in any given set).

This function cannot work if objects at the given depth do not have CPU sets (I/O or Misc objects).

```
22.14.1.4 static int hwloc_get_nbobjs_inside_cpuset_by_type ( hwloc_topology_t topology, hwloc_const_cpuset_t set, hwloc_obj_type_t type )
[inline, static]
```

Return the number of objects of type type included in CPU set set.

If no object for that type exists inside CPU set set, 0 is returned. If there are several levels with objects of that type inside CPU set set, -1 is returned.

# Note

Objects with empty CPU sets are ignored (otherwise they would be considered included in any given set).

This function cannot work if objects of the given type do not have CPU sets (I/O objects).

```
22.14.1.5 static hwloc_obj_t hwloc_get_next_obj_inside_cpuset_by_depth ( hwloc_topology_t topology, hwloc_const_cpuset_t set, int depth, hwloc_obj_t prev ) [inline, static]
```

Return the next object at depth depth included in CPU set set.

If prev is NULL, return the first object at depth depth included in set. The next invokation should pass the previous return value in prev so as to obtain the next object in set.

#### Note

Objects with empty CPU sets are ignored (otherwise they would be considered included in any given set).

This function cannot work if objects at the given depth do not have CPU sets (I/O or Misc objects).

Return the next object of type type included in CPU set set.

If there are multiple or no depth for given type, return  $\mathtt{NULL}$  and let the caller fallback to  $\mathtt{hwloc\_get\_next\_obj\_inside\_cpuset\_by\_depth}()$ .

#### Note

Objects with empty CPU sets are ignored (otherwise they would be considered included in any given set).

This function cannot work if objects of the given type do not have CPU sets (I/O or Misc objects).

Return the logical index among the objects included in CPU set set.

Consult all objects in the same level as obj and inside CPU set set in the logical order, and return the index of obj within them. If set covers the entire topology, this is the logical index of obj. Otherwise, this is similar to a logical index within the part of the topology defined by CPU set set.

## Note

Objects with empty CPU sets are ignored (otherwise they would be considered included in any given set).

This function cannot work if obj does not have CPU sets (I/O objects).

Return the (logically) idx -th object at depth depth included in CPU set set.

#### Note

Objects with empty CPU sets are ignored (otherwise they would be considered included in any given set).

This function cannot work if objects at the given depth do not have CPU sets (I/O or Misc objects).

22.14.1.9 static hwloc\_obj\_t hwloc\_get\_obj\_inside\_cpuset\_by\_type (
 hwloc\_topology\_t topology, hwloc\_const\_cpuset\_t set, hwloc\_obj\_type\_t
 type, unsigned idx ) [inline, static]

Return the idx -th object of type type included in CPU set set.

If there are multiple or no depth for given type, return  $\mathtt{NULL}$  and let the caller fallback to  $\mathtt{hwloc\_get\_obj\_inside\_cpuset\_by\_depth}().$ 

# Note

Objects with empty CPU sets are ignored (otherwise they would be considered included in any given set).

This function cannot work if objects of the given type do not have CPU sets (I/O or Misc objects).

# 22.15 Finding Objects covering at least CPU set

#### **Functions**

- static hwloc\_obj\_t hwloc\_get\_child\_covering\_cpuset (hwloc\_topology\_t topology, hwloc\_const\_cpuset\_t set, hwloc\_obj\_t parent)
- static hwloc\_obj\_t hwloc\_get\_obj\_covering\_cpuset (hwloc\_topology\_t topology, hwloc\_const\_cpuset\_t set)
- static hwloc\_obj\_t hwloc\_get\_next\_obj\_covering\_cpuset\_by\_depth (hwloc\_-topology\_t topology, hwloc\_const\_cpuset\_t set, int depth, hwloc\_obj\_t prev)
- static hwloc\_obj\_t hwloc\_get\_next\_obj\_covering\_cpuset\_by\_type (hwloc\_topology\_t topology, hwloc\_const\_cpuset\_t set, hwloc\_obj\_type\_t type, hwloc\_obj\_t prev)

#### 22.15.1 Function Documentation

Get the child covering at least CPU set set.

## Returns

 ${\tt NULL}$  if no child matches or if set is empty.

### Note

This function cannot work if parent does not have a CPU set (I/O or Misc objects).

Iterate through same-depth objects covering at least CPU set set.

If object prev is NULL, return the first object at depth depth covering at least part of CPU set set. The next invokation should pass the previous return value in prev so as to obtain the next object covering at least another part of set.

# Note

This function cannot work if objects at the given depth do not have CPU sets (I/O or Misc objects).

22.15.1.3 static hwloc\_obj\_t hwloc\_get\_next\_obj\_covering\_cpuset\_by\_type (
 hwloc\_topology\_t topology, hwloc\_const\_cpuset\_t set, hwloc\_obj\_type\_t
 type, hwloc\_obj\_t prev ) [inline, static]

Iterate through same-type objects covering at least CPU set set.

If object <code>prev</code> is <code>NULL</code>, return the first object of type <code>type</code> covering at least part of CPU set <code>set</code>. The next invokation should pass the previous return value in <code>prev</code> so as to obtain the next object of type <code>type</code> covering at least another part of <code>set</code>.

If there are no or multiple depths for type type, NULL is returned. The caller may fallback to  $hwloc\_get\_next\_obj\_covering\_cpuset\_by\_depth()$  for each depth.

## Note

This function cannot work if objects of the given type do not have CPU sets (I/O or Misc objects).

22.15.1.4 static hwloc\_obj\_t hwloc\_get\_obj\_covering\_cpuset( hwloc\_topology\_t topology, hwloc\_const\_cpuset\_t set ) [inline, static]

Get the lowest object covering at least CPU set set.

## Returns

NULL if no object matches or if set is empty.

# 22.16 Looking at Ancestor and Child Objects

## **Functions**

- static hwloc\_obj\_t hwloc\_get\_ancestor\_obj\_by\_depth (hwloc\_topology\_t topology, int depth, hwloc obj t obj)
- static hwloc\_obj\_t hwloc\_get\_ancestor\_obj\_by\_type (hwloc\_topology\_t topology, hwloc\_obj\_type\_t type, hwloc\_obj\_t obj)
- static hwloc\_obj\_t hwloc\_get\_common\_ancestor\_obj (hwloc\_topology\_t topology, hwloc\_obj\_t obj1, hwloc\_obj\_t obj2)
- static int hwloc\_obj\_is\_in\_subtree (hwloc\_topology\_t topology, hwloc\_obj\_t obj, hwloc\_obj\_t subtree\_root)
- static hwloc\_obj\_t hwloc\_get\_next\_child (hwloc\_topology\_t topology, hwloc\_obj\_t parent, hwloc\_obj\_t prev)

## 22.16.1 Detailed Description

Be sure to see the figure in Terms and Definitions that shows a complete topology tree, including depths, child/sibling/cousin relationships, and an example of an asymmetric topology where one package has fewer caches than its peers.

## 22.16.2 Function Documentation

Returns the ancestor object of obj at depth depth.

## Note

 ${\tt depth} \ should \ not \ be \ the \ depth \ of \ PU \ or \ NUMA \ objects \ since \ they \ are \ ancestors \ of \ no \ objects \ (except \ Misc \ or \ I/O). \ This \ function \ rather \ expects \ an \ intermediate \ level \ depth, \ such \ as \ the \ depth \ of \ Packages, \ Cores, \ or \ Caches.$ 

Returns the ancestor object of obj with type type.

#### Note

type should not be HWLOC\_OBJ\_PU or HWLOC\_OBJ\_NUMANODE since these objects are ancestors of no objects (except Misc or I/O). This function rather expects an intermediate object type, such as HWLOC\_OBJ\_PACKAGE, HWLOC\_OBJ\_CORE, etc.

```
22.16.2.3 static hwloc_obj_t hwloc_get_common_ancestor_obj (
          hwloc_topology_t topology, hwloc_obj_t obj1, hwloc_obj_t obj2)
          [inline, static]
```

Returns the common parent object to objects obj1 and obj2.

```
22.16.2.4 static hwloc_obj_t hwloc_get_next_child ( hwloc_topology_t topology, hwloc_obj_t parent, hwloc_obj_t prev ) [inline, static]
```

Return the next child.

Return the next child among the normal children list, then among the memory children list, then among the I/O children list, then among the Misc children list.

If  ${\tt prev}$  is  ${\tt NULL},$  return the first child.

Return NULL when there is no next child.

```
22.16.2.5 static int hwloc_obj_is_in_subtree ( hwloc_topology_t topology, hwloc_obj_t obj, hwloc_obj_t subtree_root ) [inline, static]
```

Returns true if obj is inside the subtree beginning with ancestor object subtree\_root.

## Note

This function cannot work if obj and subtree\_root objects do not have CPU sets (I/O or Misc objects).

## 22.17 Kinds of object Type

## **Functions**

- int hwloc\_obj\_type\_is\_normal (hwloc\_obj\_type\_t type)
- int hwloc obj type is io (hwloc obj type t type)
- int hwloc\_obj\_type\_is\_memory (hwloc\_obj\_type\_t type)
- int hwloc\_obj\_type\_is\_cache (hwloc\_obj\_type\_t type)
- int hwloc\_obj\_type\_is\_dcache (hwloc\_obj\_type\_t type)
- int hwloc\_obj\_type\_is\_icache (hwloc\_obj\_type\_t type)

## 22.17.1 Detailed Description

Each object type is either Normal (i.e. hwloc\_obj\_type\_is\_normal() returns 1), or -Memory (i.e. hwloc\_obj\_type\_is\_memory() returns 1) or I/O (i.e. hwloc\_obj\_type\_is\_io() returns 1) or Misc (i.e. equal to HWLOC\_OBJ\_MISC). It cannot be of more than one of these kinds.

#### 22.17.2 Function Documentation

```
22.17.2.1 int hwloc_obj_type_is_cache ( hwloc_obj_type_t type )
```

Check whether an object type is a CPU Cache (Data, Unified or Instruction).

Memory-side caches are not CPU caches.

## Returns

1 if an object of type type is a Cache, 0 otherwise.

```
22.17.2.2 int hwloc_obj_type_is_dcache ( hwloc_obj_type_t type )
```

Check whether an object type is a CPU Data or Unified Cache.

Memory-side caches are not CPU caches.

#### Returns

1 if an object of type type is a CPU Data or Unified Cache, 0 otherwise.

```
22.17.2.3 int hwloc_obj_type_is_icache ( hwloc_obj_type_t type )
```

Check whether an object type is a CPU Instruction Cache,.

Memory-side caches are not CPU caches.

#### Returns

1 if an object of type type is a CPU Instruction Cache, 0 otherwise.

```
22.17.2.4 int hwloc_obj_type_is_io ( hwloc_obj_type_t type )
```

Check whether an object type is I/O.

I/O objects are objects attached to their parents in the I/O children list. This current includes Bridges, PCI and OS devices.

## Returns

1 if an object of type type is a I/O object, 0 otherwise.

```
22.17.2.5 int hwloc_obj_type_is_memory ( hwloc_obj_type_t type )
```

Check whether an object type is Memory.

Memory objects are objects attached to their parents in the Memory children list. This current includes NUMA nodes and Memory-side caches.

#### Returns

1 if an object of type type is a Memory object, 0 otherwise.

```
22.17.2.6 int hwloc_obj_type_is_normal( hwloc_obj_type_t type )
```

Check whether an object type is Normal.

Normal objects are objects of the main CPU hierarchy (Machine, Package, Core, PU, CPU caches, etc.), but they are not NUMA nodes, I/O devices or Misc objects.

They are attached to parent as Normal children, not as Memory, I/O or Misc children.

## Returns

1 if an object of type type is a Normal object, 0 otherwise.

## 22.18 Looking at Cache Objects

#### **Functions**

- static int hwloc\_get\_cache\_type\_depth (hwloc\_topology\_t topology, unsigned cachelevel, hwloc\_obj\_cache\_type\_t cachetype)
- static hwloc\_obj\_t hwloc\_get\_cache\_covering\_cpuset (hwloc\_topology\_t topology, hwloc\_const\_cpuset\_t set)
- static hwloc\_obj\_t hwloc\_get\_shared\_cache\_covering\_obj (hwloc\_topology\_t topology, hwloc\_obj\_t obj)

#### 22.18.1 Function Documentation

Get the first data (or unified) cache covering a cpuset set.

#### Returns

NULL if no cache matches.

Find the depth of cache objects matching cache level and type.

Return the depth of the topology level that contains cache objects whose attributes match cachelevel and cachetype.

This function is identical to calling hwloc\_get\_type\_depth() with the corresponding type such as HWLOC\_OBJ\_L1ICACHE, except that it may also return a Unified cache when looking for an instruction cache.

If no cache level matches, HWLOC\_TYPE\_DEPTH\_UNKNOWN is returned.

If cachetype is  $HWLOC\_OBJ\_CACHE\_UNIFIED$ , the depth of the unique matching unified cache level is returned.

If cachetype is HWLOC\_OBJ\_CACHE\_DATA or HWLOC\_OBJ\_CACHE\_INSTRUCTION, either a matching cache, or a unified cache is returned.

If cachetype is -1, it is ignored and multiple levels may match. The function returns either the depth of a uniquely matching level or HWLOC\_TYPE\_DEPTH\_MULTIPLE.

Get the first data (or unified) cache shared between an object and somebody else.

## Returns

 $\mathtt{NULL}$  if no cache matches or if an invalid object is given.

# 22.19 Finding objects, miscellaneous helpers

## **Functions**

- int hwloc\_bitmap\_singlify\_per\_core (hwloc\_topology\_t topology, hwloc\_bitmap\_t cpuset, unsigned which)
- static hwloc\_obj\_t hwloc\_get\_pu\_obj\_by\_os\_index (hwloc\_topology\_t topology, unsigned os index)
- static hwloc\_obj\_t hwloc\_get\_numanode\_obj\_by\_os\_index (hwloc\_topology\_t topology, unsigned os\_index)
- unsigned hwloc\_get\_closest\_objs (hwloc\_topology\_t topology, hwloc\_obj\_t src, hwloc\_obj\_t \*restrict objs, unsigned max)
- static hwloc\_obj\_t hwloc\_get\_obj\_below\_by\_type (hwloc\_topology\_t topology, hwloc\_obj\_type\_t type1, unsigned idx1, hwloc\_obj\_type\_t type2, unsigned idx2)
- static hwloc\_obj\_t hwloc\_get\_obj\_below\_array\_by\_type (hwloc\_topology\_t topology, int nr, hwloc\_obj\_type\_t \*typev, unsigned \*idxv)

## 22.19.1 Detailed Description

Be sure to see the figure in Terms and Definitions that shows a complete topology tree, including depths, child/sibling/cousin relationships, and an example of an asymmetric topology where one package has fewer caches than its peers.

## 22.19.2 Function Documentation

22.19.2.1 int hwloc\_bitmap\_singlify\_per\_core ( hwloc\_topology\_t topology, hwloc\_bitmap\_t cpuset, unsigned which )

Remove simultaneous multithreading PUs from a CPU set.

For each core in topology, if cpuset contains some PUs of that core, modify cpuset to only keep a single PU for that core.

which specifies which PU will be kept. PU are considered in physical index order. If 0, for each core, the function keeps the first PU that was originally set in cpuset.

If  $\mbox{which}$  is larger than the number of PUs in a core there were originally set in  $\mbox{cpuset}$ , no PU is kept for that core.

#### Note

PUs that are not below a Core object are ignored (for instance if the topology does not contain any Core object). None of them is removed from cpuset.

22.19.2.2 unsigned hwloc\_get\_closest\_objs ( hwloc\_topology\_t topology, hwloc\_obj\_t src, hwloc\_obj\_t \*restrict objs, unsigned max )

Do a depth-first traversal of the topology to find and sort.

all objects that are at the same depth than src. Report in objs up to max physically closest ones to src.

#### Returns

```
the number of objects returned in objs. 0 if src is an I/O object.
```

#### Note

This function requires the src object to have a CPU set.

Returns the object of type HWLOC\_OBJ\_NUMANODE with os\_index.

This function is useful for converting a nodeset into the NUMA node objects it contains. When retrieving the current binding (e.g. with <a href="https://www.nume.com/hwloc\_get\_membind">hwloc\_get\_membind</a>() with <a href="https://www.hwloc\_get\_membind">hwloc\_get\_membind</a>() with <a href="https://www.hwloc\_get\_membind</a>() with <a href="http

```
22.19.2.4 static hwloc_obj_t hwloc_get_obj_below_array_by_type (
    hwloc_topology_t topology, int nr, hwloc_obj_type_t * typev, unsigned * idxv
) [inline, static]
```

Find an object below a chain of objects specified by types and indexes.

This is a generalized version of <a href="https://hww.by\_type">hwloc\_get\_obj\_below\_by\_type</a>().

Arrays typev and idxv must contain nr types and indexes.

Start from the top system object and walk the arrays typev and idxv. For each type and logical index couple in the arrays, look under the previously found object to find the index-th object of the given type. Indexes are specified within the parent, not withing the entire system.

For instance, if nr is 3, typev contains NODE, PACKAGE and CORE, and idxv contains 0, 1 and 2, return the third core object below the second package below the first NUMA node.

#### Note

This function requires all these objects and the root object to have a CPU set.

Find an object below another object, both specified by types and indexes.

Start from the top system object and find object of type type1 and logical index idx1. Then look below this object and find another object of type type2 and logical index idx2. Indexes are specified within the parent, not withing the entire system.

For instance, if type1 is PACKAGE, idx1 is 2, type2 is CORE and idx2 is 3, return the fourth core object below the third package.

#### Note

This function requires these objects to have a CPU set.

22.19.2.6 static hwloc\_obj\_t hwloc\_get\_pu\_obj\_by\_os\_index ( hwloc\_topology\_t topology, unsigned os\_index ) [inline, static]

Returns the object of type HWLOC\_OBJ\_PU with os\_index.

This function is useful for converting a CPU set into the PU objects it contains. When retrieving the current binding (e.g. with <a href="https://hwloc\_get\_cpubind">hwloc\_get\_cpubind</a>()), one may iterate over the bits of the resulting CPU set with <a href="hwloc\_bitmap\_foreach\_begin">hwloc\_bitmap\_foreach\_begin</a>(), and find the corresponding PUs with this function.

## 22.20 Distributing items over a topology

#### **Enumerations**

enum hwloc distrib flags e { HWLOC DISTRIB FLAG REVERSE }

## **Functions**

 static int hwloc\_distrib (hwloc\_topology\_t topology, hwloc\_obj\_t \*roots, unsigned n\_roots, hwloc\_cpuset\_t \*set, unsigned n, int until, unsigned long flags)

## 22.20.1 Enumeration Type Documentation

22.20.1.1 enum hwloc distrib flags e

Flags to be given to hwloc\_distrib().

#### **Enumerator:**

**HWLOC\_DISTRIB\_FLAG\_REVERSE** Distrib in reverse order, starting from the last objects.

## 22.20.2 Function Documentation

22.20.2.1 static int hwloc\_distrib ( hwloc\_topology\_t topology, hwloc\_obj\_t \* roots, unsigned n\_roots, hwloc\_cpuset\_t \* set, unsigned n, int until, unsigned long flags ) [inline, static]

Distribute n items over the topology under  ${\tt roots}$ .

Array set will be filled with n cpusets recursively distributed linearly over the topology under objects roots, down to depth until (which can be INT\_MAX to distribute down to the finest level).

 $n\_roots$  is usually 1 and roots only contains the topology root object so as to distribute over the entire topology.

This is typically useful when an application wants to distribute n threads over a machine, giving each of them as much private cache as possible and keeping them locally in number order.

The caller may typically want to also call <a href="https://hwloc\_bitmap\_singlify">hwloc\_bitmap\_singlify</a>() before binding a thread so that it does not move at all.

flags should be 0 or a OR'ed set of hwloc\_distrib\_flags\_e.

## Note

This function requires the roots objects to have a CPU set.

This function replaces the now deprecated hwloc\_distribute() and hwloc\_distributev() functions.

## 22.21 CPU and node sets of entire topologies

## **Functions**

- hwloc\_const\_cpuset\_t hwloc\_topology\_get\_complete\_cpuset (hwloc\_topology\_t topology)
- hwloc\_const\_cpuset\_t hwloc\_topology\_get\_topology\_cpuset (hwloc\_topology\_t topology)
- hwloc\_const\_cpuset\_t hwloc\_topology\_get\_allowed\_cpuset (hwloc\_topology\_t topology)
- hwloc\_const\_nodeset\_t hwloc\_topology\_get\_complete\_nodeset (hwloc\_-topology\_t topology)
- hwloc\_const\_nodeset\_t hwloc\_topology\_get\_topology\_nodeset (hwloc\_-topology\_t topology)
- hwloc\_const\_nodeset\_t hwloc\_topology\_get\_allowed\_nodeset (hwloc\_topologyt topology)

#### 22.21.1 Function Documentation

22.21.1.1 hwloc\_const\_cpuset\_t hwloc\_topology\_get\_allowed\_cpuset ( hwloc topology t topology )

Get allowed CPU set.

## Returns

the CPU set of allowed logical processors of the system.

### Note

If the topology flag HWLOC\_TOPOLOGY\_FLAG\_INCLUDE\_DISALLOWED was not set, this is identical to hwloc\_topology\_get\_topology\_cpuset(), which means all PUs are allowed.

If HWLOC\_TOPOLOGY\_FLAG\_INCLUDE\_DISALLOWED was set, applying hwloc\_bitmap\_intersects() on the result of this function and on an object cpuset checks whether there are allowed PUs inside that object. Applying hwloc\_bitmap\_and() returns the list of these allowed PUs.

The returned cpuset is not newly allocated and should thus not be changed or freed, hwloc\_bitmap\_dup() must be used to obtain a local copy.

```
22.21.1.2 hwloc_const_nodeset_t hwloc_topology_get_allowed_nodeset ( hwloc_topology_t topology )
```

Get allowed node set.

#### Returns

the node set of allowed memory of the system.

#### Note

If the topology flag HWLOC\_TOPOLOGY\_FLAG\_INCLUDE\_DISALLOWED was not set, this is identical to hwloc\_topology\_get\_topology\_nodeset(), which means all NUMA nodes are allowed.

If HWLOC\_TOPOLOGY\_FLAG\_INCLUDE\_DISALLOWED was set, applying hwloc\_bitmap\_intersects() on the result of this function and on an object node-set checks whether there are allowed NUMA nodes inside that object. Applying hwloc\_bitmap\_and() returns the list of these allowed NUMA nodes.

The returned nodeset is not newly allocated and should thus not be changed or freed, hwloc\_bitmap\_dup() must be used to obtain a local copy.

```
22.21.1.3 hwloc_const_cpuset_t hwloc_topology_get_complete_cpuset ( hwloc_topology_t topology )
```

Get complete CPU set.

#### Returns

the complete CPU set of logical processors of the system.

#### Note

The returned cpuset is not newly allocated and should thus not be changed or freed; hwloc\_bitmap\_dup() must be used to obtain a local copy.

This is equivalent to retrieving the root object complete CPU-set.

```
22.21.1.4 hwloc_const_nodeset_t hwloc_topology_get_complete_nodeset ( hwloc_topology_t topology )
```

Get complete node set.

### Returns

the complete node set of memory of the system.

## Note

The returned nodeset is not newly allocated and should thus not be changed or freed; hwloc\_bitmap\_dup() must be used to obtain a local copy.

This is equivalent to retrieving the root object complete nodeset.

22.21.1.5 hwloc\_const\_cpuset\_t hwloc\_topology\_get\_topology\_cpuset ( hwloc\_topology\_t topology )

Get topology CPU set.

#### Returns

the CPU set of logical processors of the system for which hwloc provides topology information. This is equivalent to the cpuset of the system object.

## Note

The returned cpuset is not newly allocated and should thus not be changed or freed; hwloc\_bitmap\_dup() must be used to obtain a local copy.

This is equivalent to retrieving the root object CPU-set.

22.21.1.6 hwloc\_const\_nodeset\_t hwloc\_topology\_get\_topology\_nodeset ( hwloc\_topology\_t topology )

Get topology node set.

## Returns

the node set of memory of the system for which hwloc provides topology information. This is equivalent to the nodeset of the system object.

## Note

The returned nodeset is not newly allocated and should thus not be changed or freed; hwloc\_bitmap\_dup() must be used to obtain a local copy.

This is equivalent to retrieving the root object nodeset.

## 22.22 Converting between CPU sets and node sets

## **Functions**

- static int hwloc\_cpuset\_to\_nodeset (hwloc\_topology\_t topology, hwloc\_const\_cpuset\_t\_cpuset, hwloc\_nodeset\_t nodeset)
- static int hwloc\_cpuset\_from\_nodeset (hwloc\_topology\_t topology, hwloc\_cpuset\_t\_cpuset, hwloc\_const\_nodeset\_t nodeset)

#### 22.22.1 Function Documentation

Convert a NUMA node set into a CPU set.

For each NUMA node included in the input nodeset, set the corresponding local PUs in the output \_cpuset.

If some CPUs have no local NUMA nodes, this function never sets their indexes in the output CPU set, even if a full node set is given in input.

Hence the entire topology node set is converted into the set of all CPUs that have some local NUMA nodes.

Convert a CPU set into a NUMA node set.

For each PU included in the input  $\_\texttt{cpuset}$ , set the corresponding local NUMA node(s) in the output nodeset.

If some NUMA nodes have no CPUs at all, this function never sets their indexes in the output node set, even if a full CPU set is given in input.

Hence the entire topology CPU set is converted into the set of all nodes that have some local CPUs.

## 22.23 Finding I/O objects

## **Functions**

- static hwloc\_obj\_t hwloc\_get\_non\_io\_ancestor\_obj (hwloc\_topology\_t topology, hwloc\_obj\_t ioobj)
- static hwloc\_obj\_t hwloc\_get\_next\_pcidev (hwloc\_topology\_t topology, hwloc\_obj t prev)
- static hwloc\_obj\_t hwloc\_get\_pcidev\_by\_busid (hwloc\_topology\_t topology, unsigned domain, unsigned bus, unsigned dev, unsigned func)
- static hwloc\_obj\_t hwloc\_get\_pcidev\_by\_busidstring (hwloc\_topology\_t topology, const char \*busid)
- static hwloc\_obj\_t hwloc\_get\_next\_osdev (hwloc\_topology\_t topology, hwloc\_obj\_t prev)
- static hwloc\_obj\_t hwloc\_get\_next\_bridge (hwloc\_topology\_t topology, hwloc\_obj\_t prev)
- static int hwloc\_bridge\_covers\_pcibus (hwloc\_obj\_t bridge, unsigned domain, unsigned bus)

## 22.23.1 Function Documentation

- 22.23.1.2 static hwloc\_obj\_t hwloc\_get\_next\_bridge( hwloc\_topology\_t topology, hwloc\_obj\_t prev ) [inline, static]

Get the next bridge in the system.

### Returns

the first bridge if prev is NULL.

Get the next OS device in the system.

#### Returns

the first OS device if prev is NULL.

Get the next PCI device in the system.

#### Returns

the first PCI device if prev is NULL.

Get the first non-I/O ancestor object.

Given the I/O object ioobj, find the smallest non-I/O ancestor object. This object (normal or memory) may then be used for binding because it has non-NULL CPU and node sets and because its locality is the same as ioobj.

#### Note

The resulting object is usually a normal object but it could also be a memory object (e.g. NUMA node) in future platforms if I/O objects ever get attached to memory instead of CPUs.

```
22.23.1.6 static hwloc_obj_t hwloc_get_pcidev_by_busid ( hwloc_topology_t topology, unsigned domain, unsigned bus, unsigned dev, unsigned func )
[inline, static]
```

Find the PCI device object matching the PCI bus id given domain, bus device and function PCI bus id.

Find the PCI device object matching the PCI bus id given as a string xxxx:yy:zz.t or yy:zz.t.

## 22.24 The bitmap API

#### **Defines**

- #define hwloc bitmap foreach begin(id, bitmap)
- #define hwloc\_bitmap\_foreach\_end()

## **Typedefs**

- typedef struct hwloc bitmap s \* hwloc bitmap t
- typedef struct hwloc\_bitmap\_s \* hwloc\_const\_bitmap\_t

### **Functions**

- hwloc bitmap\_t hwloc\_bitmap\_alloc (void)
- · hwloc bitmap t hwloc bitmap alloc full (void)
- void hwloc\_bitmap\_free (hwloc\_bitmap\_t bitmap)
- hwloc\_bitmap\_t hwloc\_bitmap\_dup (hwloc\_const\_bitmap\_t bitmap)
- int hwloc\_bitmap\_copy (hwloc\_bitmap\_t dst, hwloc\_const\_bitmap\_t src)
- int hwloc\_bitmap\_snprintf (char \*restrict buf, size\_t buflen, hwloc\_const\_bitmap\_t bitmap)
- int hwloc bitmap asprintf (char \*\*strp, hwloc const bitmap t bitmap)
- int hwloc\_bitmap\_sscanf (hwloc\_bitmap\_t bitmap, const char \*restrict string)
- int hwloc\_bitmap\_list\_snprintf (char \*restrict buf, size\_t buflen, hwloc\_const\_-bitmap\_t bitmap)
- int hwloc\_bitmap\_list\_asprintf (char \*\*strp, hwloc\_const\_bitmap\_t bitmap)
- int hwloc\_bitmap\_list\_sscanf (hwloc\_bitmap\_t bitmap, const char \*restrict string)
- int hwloc\_bitmap\_taskset\_snprintf (char \*restrict buf, size\_t buflen, hwloc\_constbitmap t bitmap)
- int hwloc\_bitmap\_taskset\_asprintf (char \*\*strp, hwloc\_const\_bitmap\_t bitmap)
- int hwloc\_bitmap\_taskset\_sscanf (hwloc\_bitmap\_t bitmap, const char \*restrict string)
- void hwloc bitmap zero (hwloc bitmap t bitmap)
- void hwloc bitmap fill (hwloc bitmap t bitmap)
- int hwloc\_bitmap\_only (hwloc\_bitmap\_t bitmap, unsigned id)
- int hwloc\_bitmap\_allbut (hwloc\_bitmap\_t bitmap, unsigned id)
- int hwloc\_bitmap\_from\_ulong (hwloc\_bitmap\_t bitmap, unsigned long mask)
- int hwloc\_bitmap\_from\_ith\_ulong (hwloc\_bitmap\_t bitmap, unsigned i, unsigned long mask)
- int hwloc\_bitmap\_from\_ulongs (hwloc\_bitmap\_t bitmap, unsigned nr, const unsigned long \*masks)
- int hwloc\_bitmap\_set (hwloc\_bitmap\_t bitmap, unsigned id)
- int hwloc\_bitmap\_set\_range (hwloc\_bitmap\_t bitmap, unsigned begin, int end)
- int hwloc\_bitmap\_set\_ith\_ulong (hwloc\_bitmap\_t bitmap, unsigned i, unsigned long mask)
- int hwloc bitmap clr (hwloc bitmap t bitmap, unsigned id)

- int hwloc bitmap clr range (hwloc bitmap t bitmap, unsigned begin, int end)
- · int hwloc bitmap singlify (hwloc bitmap t bitmap)
- unsigned long hwloc\_bitmap\_to\_ulong (hwloc\_const\_bitmap\_t bitmap)
- unsigned long hwloc\_bitmap\_to\_ith\_ulong (hwloc\_const\_bitmap\_t bitmap, unsigned i)
- int hwloc\_bitmap\_to\_ulongs (hwloc\_const\_bitmap\_t bitmap, unsigned nr, unsigned long \*masks)
- int hwloc\_bitmap\_nr\_ulongs (hwloc\_const\_bitmap\_t bitmap)
- int hwloc\_bitmap\_isset (hwloc\_const\_bitmap\_t bitmap, unsigned id)
- int hwloc bitmap iszero (hwloc const bitmap t bitmap)
- int hwloc bitmap isfull (hwloc const bitmap t bitmap)
- int hwloc bitmap first (hwloc const bitmap t bitmap)
- int hwloc\_bitmap\_next (hwloc\_const\_bitmap\_t bitmap, int prev)
- int hwloc\_bitmap\_last (hwloc\_const\_bitmap\_t bitmap)
- int hwloc\_bitmap\_weight (hwloc\_const\_bitmap\_t bitmap)
- int hwloc\_bitmap\_first\_unset (hwloc\_const\_bitmap\_t bitmap)
- int hwloc bitmap next unset (hwloc const bitmap t bitmap, int prev)
- int hwloc\_bitmap\_last\_unset (hwloc\_const\_bitmap\_t bitmap)
- int hwloc\_bitmap\_or (hwloc\_bitmap\_t res, hwloc\_const\_bitmap\_t bitmap1, hwloc-const\_bitmap t bitmap2)
- int hwloc\_bitmap\_and (hwloc\_bitmap\_t res, hwloc\_const\_bitmap\_t bitmap1, hwloc const\_bitmap\_t bitmap2)
- int hwloc\_bitmap\_andnot (hwloc\_bitmap\_t res, hwloc\_const\_bitmap\_t bitmap1, hwloc\_const\_bitmap\_t bitmap2)
- int hwloc\_bitmap\_xor (hwloc\_bitmap\_t res, hwloc\_const\_bitmap\_t bitmap1, hwloc\_const\_bitmap\_t bitmap2)
- int hwloc\_bitmap\_not (hwloc\_bitmap\_t res, hwloc\_const\_bitmap\_t bitmap)
- int hwloc\_bitmap\_intersects (hwloc\_const\_bitmap\_t bitmap1, hwloc\_const\_-bitmap2)
- int hwloc\_bitmap\_isincluded (hwloc\_const\_bitmap\_t sub\_bitmap, hwloc\_const\_-bitmap t super bitmap)
- int hwloc\_bitmap\_isequal (hwloc\_const\_bitmap\_t bitmap1, hwloc\_const\_bitmap-t bitmap2)
- int hwloc\_bitmap\_compare\_first (hwloc\_const\_bitmap\_t bitmap1, hwloc\_const\_-bitmap2)
- int hwloc\_bitmap\_compare (hwloc\_const\_bitmap\_t bitmap1, hwloc\_const\_-bitmap2)

## 22.24.1 Detailed Description

The <a href="hwloc\_bitmap\_">hwloc\_bitmap\_</a>t type represents a set of integers (positive or null). A bitmap may be of infinite size (all bits are set after some point). A bitmap may even be full if all bits are set.

Bitmaps are used by hwloc for sets of OS processors (which may actually be hardware threads) as by hwloc\_cpuset\_t (a typedef for hwloc\_bitmap\_t), or sets of NUMA memory nodes as hwloc\_nodeset\_t (also a typedef for hwloc\_bitmap\_t). Those are used for

cpuset and nodeset fields in the hwloc\_obj structure, see Object Sets (hwloc\_cpuset\_t and hwloc\_nodeset\_t).

Both CPU and node sets are always indexed by OS physical number. However users should usually not build CPU and node sets manually (e.g. with <a href="https://hww.number.com/hwloc\_bitmap\_set()">hwloc\_bitmap\_set()</a>). One should rather use existing object sets and combine them with <a href="hwloc\_bitmap\_or()">hwloc\_bitmap\_or()</a>, etc. For instance, binding the current thread on a pair of cores may be performed with:

```
hwloc_obj_t core1 = ..., core2 = ...;
hwloc_bitmap_t set = hwloc_bitmap_alloc();
hwloc_bitmap_or(set, core1->cpuset, core2->cpuset);
hwloc_set_cpubind(topology, set, HWLOC_CPUBIND_THREAD);
hwloc_bitmap_free(set);
```

### Note

Most functions below return an int that may be negative in case of error. The usual error case would be an internal failure to realloc/extend the storage of the bitmap (errno would be set to ENOMEM).

Several examples of using the bitmap API are available under the doc/examples/directory in the source tree. Regression tests such as tests/hwloc/hwloc\_bitmap\*.c also make intensive use of this API.

### 22.24.2 Define Documentation

```
22.24.2.1 #define hwloc_bitmap_foreach_begin( id, bitmap )
```

Loop macro iterating on bitmap bitmap.

The loop must start with hwloc\_bitmap\_foreach\_begin() and end with hwloc\_bitmap\_foreach\_end() followed by a terminating ';'.

index is the loop variable; it should be an unsigned int. The first iteration will set index to the lowest index in the bitmap. Successive iterations will iterate through, in order, all remaining indexes set in the bitmap. To be specific: each iteration will return a value for index such that hwloc bitmap isset(bitmap, index) is true.

The assert prevents the loop from being infinite if the bitmap is infinitely set.

```
22.24.2.2 #define hwloc bitmap foreach end( )
```

End of loop macro iterating on a bitmap.

Needs a terminating ';'.

See also

hwloc\_bitmap\_foreach\_begin()

## 22.24.3 Typedef Documentation

22.24.3.1 typedef struct hwloc\_bitmap\_s\* hwloc\_bitmap\_t

Set of bits represented as an opaque pointer to an internal bitmap.

22.24.3.2 typedef struct hwloc\_bitmap\_s\* hwloc\_const\_bitmap\_t

a non-modifiable hwloc\_bitmap\_t

#### 22.24.4 Function Documentation

22.24.4.1 int hwloc\_bitmap\_allbut ( hwloc\_bitmap\_t bitmap, unsigned id )

Fill the bitmap and clear the index id.

22.24.4.2 hwloc\_bitmap\_t hwloc\_bitmap\_alloc (void )

Allocate a new empty bitmap.

Returns

A valid bitmap or NULL.

The bitmap should be freed by a corresponding call to hwloc bitmap free().

22.24.4.3 hwloc\_bitmap\_t hwloc\_bitmap\_alloc\_full (void )

Allocate a new full bitmap.

22.24.4.4 int hwloc\_bitmap\_and ( hwloc\_bitmap\_t res, hwloc\_const\_bitmap\_t bitmap1, hwloc\_const\_bitmap\_t bitmap2 )

And bitmaps bitmap1 and bitmap2 and store the result in bitmap res.

res can be the same as bitmap1 or bitmap2

22.24.4.5 int hwloc\_bitmap\_andnot ( hwloc\_bitmap\_t res, hwloc\_const\_bitmap\_t bitmap1, hwloc\_const\_bitmap2 )

And bitmap bitmap1 and the negation of bitmap2 and store the result in bitmap res.

res can be the same as bitmap1 or bitmap2

22.24.4.6 int hwloc\_bitmap\_asprintf ( char \*\* strp, hwloc\_const\_bitmap\_t bitmap )

Stringify a bitmap into a newly allocated string.

#### Returns

-1 on error.

22.24.4.7 int hwloc\_bitmap\_clr ( hwloc\_bitmap\_t bitmap, unsigned id )

Remove index id from bitmap bitmap.

22.24.4.8 int hwloc\_bitmap\_clr\_range ( hwloc\_bitmap\_t bitmap, unsigned begin, int end )

Remove indexes from begin to end in bitmap bitmap.

If end is -1, the range is infinite.

22.24.4.9 int hwloc\_bitmap\_compare ( hwloc\_const\_bitmap\_t bitmap1, hwloc\_const\_bitmap t bitmap2 )

Compare bitmaps bitmap1 and bitmap2 in lexicographic order.

Lexicographic comparison of bitmaps, starting for their highest indexes. Compare last indexes first, then second, etc. The empty bitmap is considered lower than anything.

#### Returns

```
-1 if bitmap1 is considered smaller than bitmap2.
```

- 1 if bitmap1 is considered larger than bitmap2.
- 0 if bitmaps are equal (contrary to hwloc\_bitmap\_compare\_first()).

For instance comparing binary bitmaps 0011 and 0110 returns -1 (hence 0011 is considered smaller than 0110). Comparing 00101 and 01010 returns -1 too.

Note

This is different from the non-existing hwloc\_bitmap\_compare\_last() which would only compare the highest index of each bitmap.

22.24.4.10 int hwloc\_bitmap\_compare\_first ( hwloc\_const\_bitmap\_t bitmap1, hwloc\_const\_bitmap\_t bitmap2 )

Compare bitmaps bitmap1 and bitmap2 using their lowest index.

A bitmap is considered smaller if its least significant bit is smaller. The empty bitmap is considered higher than anything (because its least significant bit does not exist).

#### Returns

- -1 if bitmap1 is considered smaller than bitmap2.
- 1 if bitmap1 is considered larger than bitmap2.

For instance comparing binary bitmaps 0011 and 0110 returns -1 (hence 0011 is considered smaller than 0110) because least significant bit of 0011 (0001) is smaller than least significant bit of 0110 (0010). Comparing 01001 and 00110 would also return -1 for the same reason.

#### Returns

0 if bitmaps are considered equal, even if they are not strictly equal. They just need to have the same least significant bit. For instance, comparing binary bitmaps 0010 and 0110 returns 0 because they have the same least significant bit.

22.24.4.11 int hwloc\_bitmap\_copy ( hwloc\_bitmap\_t *dst*, hwloc\_const\_bitmap\_t *src* )

Copy the contents of bitmap src into the already allocated bitmap dst.

22.24.4.12 hwloc bitmap t hwloc bitmap dup ( hwloc const bitmap t bitmap )

Duplicate bitmap bitmap by allocating a new bitmap and copying bitmap contents. If bitmap is NULL, NULL is returned.

22.24.4.13 void hwloc\_bitmap\_fill ( hwloc\_bitmap\_t bitmap )

Fill bitmap bitmap with all possible indexes (even if those objects don't exist or are otherwise unavailable)

22.24.4.14 int hwloc bitmap first ( hwloc const bitmap t bitmap )

Compute the first index (least significant bit) in bitmap bitmap.

## Returns

-1 if no index is set in bitmap.

22.24.4.15 int hwloc bitmap first unset ( hwloc const bitmap t bitmap )

Compute the first unset index (least significant bit) in bitmap bitmap.

## Returns

-1 if no index is unset in bitmap.

22.24.4.16 void hwloc\_bitmap\_free ( hwloc\_bitmap\_t bitmap )

Free bitmap bitmap.

If bitmap is NULL, no operation is performed.

22.24.4.17 int hwloc\_bitmap\_from\_ith\_ulong ( hwloc\_bitmap\_t bitmap, unsigned i, unsigned long mask )

Setup bitmap bitmap from unsigned long  ${\tt mask}$  used as i -th subset.

22.24.4.18 int hwloc\_bitmap\_from\_ulong ( hwloc\_bitmap\_t bitmap, unsigned long mask )

Setup bitmap bitmap from unsigned long mask.

22.24.4.19 int hwloc\_bitmap\_from\_ulongs ( hwloc\_bitmap\_t bitmap, unsigned nr, const unsigned long \* masks )

Setup bitmap from unsigned longs masks used as first nr subsets.

22.24.4.20 int hwloc\_bitmap\_intersects ( hwloc\_const\_bitmap\_t bitmap1, hwloc const bitmap t bitmap2 )

Test whether bitmaps bitmap1 and bitmap2 intersects.

Returns

1 if bitmaps intersect, 0 otherwise.

22.24.4.21 int hwloc\_bitmap\_isequal ( hwloc\_const\_bitmap\_t bitmap1, hwloc\_const\_bitmap\_t bitmap2 )

Test whether bitmap bitmap1 is equal to bitmap bitmap2.

Returns

1 if bitmaps are equal, 0 otherwise.

22.24.4.22 int hwloc\_bitmap\_isfull ( hwloc\_const\_bitmap\_t bitmap )

Test whether bitmap bitmap is completely full.

## Returns

1 if bitmap is full, 0 otherwise.

#### Note

A full bitmap is always infinitely set.

22.24.4.23 int hwloc\_bitmap\_isincluded ( hwloc\_const\_bitmap\_t sub\_bitmap, hwloc\_const\_bitmap\_t super\_bitmap )

Test whether bitmap sub\_bitmap is part of bitmap super\_bitmap.

#### Returns

1 if sub\_bitmap is included in super\_bitmap, 0 otherwise.

#### Note

The empty bitmap is considered included in any other bitmap.

22.24.4.24 int hwloc\_bitmap\_isset ( hwloc\_const\_bitmap\_t bitmap, unsigned id )

Test whether index id is part of bitmap bitmap.

## Returns

1 if the bit at index id is set in bitmap bitmap, 0 otherwise.

22.24.4.25 int hwloc\_bitmap\_iszero ( hwloc\_const\_bitmap\_t bitmap )

Test whether bitmap bitmap is empty.

## Returns

1 if bitmap is empty, 0 otherwise.

22.24.4.26 int hwloc\_bitmap\_last ( hwloc\_const\_bitmap\_t bitmap )

Compute the last index (most significant bit) in bitmap bitmap.

### Returns

-1 if no index is set in bitmap, or if bitmap is infinitely set.

22.24.4.27 int hwloc\_bitmap\_last\_unset ( hwloc\_const\_bitmap\_t bitmap )

Compute the last unset index (most significant bit) in bitmap bitmap.

#### Returns

-1 if no index is unset in bitmap, or if bitmap is infinitely set.

22.24.4.28 int hwloc\_bitmap\_list\_asprintf ( char \*\* strp, hwloc\_const\_bitmap\_t bitmap )

Stringify a bitmap into a newly allocated list string.

## Returns

-1 on error.

22.24.4.29 int hwloc\_bitmap\_list\_snprintf ( char \*restrict buf, size\_t buflen, hwloc\_const\_bitmap\_t bitmap )

Stringify a bitmap in the list format.

Lists are comma-separated indexes or ranges. Ranges are dash separated indexes. The last range may not have an ending indexes if the bitmap is infinitely set.

Up to buflen characters may be written in buffer buf.

If buflen is 0, buf may safely be NULL.

## Returns

the number of character that were actually written if not truncating, or that would have been written (not including the ending  $\setminus 0$ ).

22.24.4.30 int hwloc\_bitmap\_list\_sscanf ( hwloc\_bitmap\_t bitmap, const char \*restrict string )

Parse a list string and stores it in bitmap bitmap.

22.24.4.31 int hwloc\_bitmap\_next ( hwloc\_const\_bitmap\_t bitmap, int prev )

Compute the next index in bitmap bitmap which is after index prev.

If prev is -1, the first index is returned.

#### Returns

-1 if no index with higher index is set in bitmap.

22.24.4.32 int hwloc bitmap next unset ( hwloc const bitmap t bitmap, int prev )

Compute the next unset index in bitmap bitmap which is after index prev.

If prev is -1, the first unset index is returned.

#### Returns

-1 if no index with higher index is unset in bitmap.

22.24.4.33 int hwloc\_bitmap\_not ( hwloc\_bitmap\_t res, hwloc\_const\_bitmap\_t bitmap )

Negate bitmap bitmap and store the result in bitmap res.

res can be the same as bitmap

22.24.4.34 int hwloc\_bitmap\_nr\_ulongs ( hwloc\_const\_bitmap\_t bitmap )

Return the number of unsigned longs required for storing bitmap bitmap entirely.

This is the number of contiguous unsigned longs from the very first bit of the bitmap (even if unset) up to the last set bit. This is useful for knowing the nr parameter to pass to hwloc\_bitmap\_to\_ulongs() (or which calls to hwloc\_bitmap\_to\_ith\_ulong() are needed) to entirely convert a bitmap into multiple unsigned longs.

When called on the output of hwloc\_topology\_get\_topology\_cpuset(), the returned number is large enough for all cpusets of the topology.

## Returns

-1 if bitmap is infinite.

22.24.4.35 int hwloc\_bitmap\_only ( hwloc\_bitmap\_t bitmap, unsigned id )

Empty the bitmap bitmap and add bit id.

22.24.4.36 int hwloc\_bitmap\_or ( hwloc\_bitmap\_t res, hwloc\_const\_bitmap\_t bitmap1, hwloc\_const\_bitmap\_t bitmap2 )

Or bitmaps bitmap1 and bitmap2 and store the result in bitmap res.

 $\hbox{res {\it can be the same as} bitmap1 {\it or} bitmap2}\\$ 

22.24.4.37 int hwloc\_bitmap\_set ( hwloc\_bitmap\_t bitmap, unsigned id )

Add index id in bitmap bitmap.

22.24.4.38 int hwloc\_bitmap\_set\_ith\_ulong ( hwloc\_bitmap\_t bitmap, unsigned i, unsigned long mask )

Replace i -th subset of bitmap bitmap with unsigned long mask.

22.24.4.39 int hwloc\_bitmap\_set\_range ( hwloc\_bitmap\_t bitmap, unsigned begin, int end )

Add indexes from begin to end in bitmap bitmap.

If end is -1, the range is infinite.

22.24.4.40 int hwloc\_bitmap\_singlify ( hwloc\_bitmap\_t bitmap )

Keep a single index among those set in bitmap bitmap.

May be useful before binding so that the process does not have a chance of migrating between multiple logical CPUs in the original mask. Instead of running the task on any PU inside the given CPU set, the operating system scheduler will be forced to run it on a single of these PUs. It avoids a migration overhead and cache-line ping-pongs between PUs.

#### Note

This function is NOT meant to distribute multiple processes within a single CPU set. It always return the same single bit when called multiple times on the same input set. <a href="https://hww.nultiple.com/hwloc\_distrib">hwloc\_distrib()</a>) may be used for generating CPU sets to distribute multiple tasks below a single multi-PU object.

This function cannot be applied to an object set directly. It should be applied to a copy (which may be obtained with hwloc\_bitmap\_dup()).

22.24.4.41 int hwloc\_bitmap\_snprintf ( char \*restrict buf, size\_t buflen, hwloc\_const\_bitmap\_t bitmap )

## Stringify a bitmap.

Up to buflen characters may be written in buffer buf.

If buflen is 0, buf may safely be NULL.

## Returns

the number of character that were actually written if not truncating, or that would have been written (not including the ending  $\setminus 0$ ).

22.24.4.42 int hwloc\_bitmap\_sscanf ( hwloc\_bitmap\_t bitmap, const char \*restrict string )

Parse a bitmap string and stores it in bitmap bitmap.

22.24.4.43 int hwloc\_bitmap\_taskset\_asprintf ( char \*\* strp, hwloc\_const\_bitmap\_t bitmap )

Stringify a bitmap into a newly allocated taskset-specific string.

#### Returns

-1 on error.

22.24.4.44 int hwloc\_bitmap\_taskset\_snprintf ( char \*restrict buf, size\_t buflen, hwloc\_const\_bitmap\_t bitmap )

Stringify a bitmap in the taskset-specific format.

The taskset command manipulates bitmap strings that contain a single (possible very long) hexadecimal number starting with 0x.

Up to buflen characters may be written in buffer buf.

If buflen is 0, buf may safely be NULL.

#### Returns

the number of character that were actually written if not truncating, or that would have been written (not including the ending  $\setminus 0$ ).

22.24.4.45 int hwloc\_bitmap\_taskset\_sscanf ( hwloc\_bitmap\_t bitmap, const char \*restrict string )

Parse a taskset-specific bitmap string and stores it in bitmap bitmap.

22.24.4.46 unsigned long hwloc\_bitmap\_to\_ith\_ulong ( hwloc\_const\_bitmap\_t bitmap, unsigned i )

Convert the i -th subset of bitmap bitmap into unsigned long mask.

22.24.4.47 unsigned long hwloc\_bitmap\_to\_ulong ( hwloc\_const\_bitmap\_t bitmap )

Convert the beginning part of bitmap bitmap into unsigned long mask.

22.24.4.48 int hwloc\_bitmap\_to\_ulongs ( hwloc\_const\_bitmap\_t bitmap, unsigned nr, unsigned long \* masks )

Convert the first nr subsets of bitmap bitmap into the array of nr unsigned long masks.

nr may be determined earlier with hwloc bitmap nr ulongs().

```
Returns
```

0

22.24.4.49 int hwloc\_bitmap\_weight ( hwloc\_const\_bitmap\_t bitmap )

Compute the "weight" of bitmap bitmap (i.e., number of indexes that are in the bitmap).

#### **Returns**

the number of indexes that are in the bitmap.

-1 if bitmap is infinitely set.

22.24.4.50 int hwloc\_bitmap\_xor ( hwloc\_bitmap\_t res, hwloc\_const\_bitmap\_t bitmap1, hwloc\_const\_bitmap2 )

Xor bitmaps bitmap1 and bitmap2 and store the result in bitmap res.

res can be the same as bitmap1 or bitmap2

22.24.4.51 void hwloc\_bitmap\_zero ( hwloc\_bitmap\_t bitmap )

Empty the bitmap bitmap.

# 22.25 Exporting Topologies to XML

#### **Enumerations**

enum hwloc\_topology\_export\_xml\_flags\_e { HWLOC\_TOPOLOGY\_EXPORT\_-XML\_FLAG\_V1 }

#### **Functions**

- int hwloc\_topology\_export\_xml (hwloc\_topology\_t topology, const char \*xmlpath, unsigned long flags)
- int hwloc\_topology\_export\_xmlbuffer (hwloc\_topology\_t topology, char \*\*xmlbuffer, int \*buflen, unsigned long flags)
- void hwloc\_free\_xmlbuffer (hwloc\_topology\_t topology, char \*xmlbuffer)
- void hwloc\_topology\_set\_userdata\_export\_callback (hwloc\_topology\_t topology, void(\*export\_cb)(void \*reserved, hwloc\_topology\_t topology, hwloc\_obj\_t obj))
- int hwloc\_export\_obj\_userdata (void \*reserved, hwloc\_topology\_t topology, hwloc\_obj\_t obj, const char \*name, const void \*buffer, size\_t length)
- int hwloc\_export\_obj\_userdata\_base64 (void \*reserved, hwloc\_topology\_t topology, hwloc\_obj\_t obj, const char \*name, const void \*buffer, size\_t length)
- void hwloc\_topology\_set\_userdata\_import\_callback (hwloc\_topology\_t topology, void(\*import\_cb)(hwloc\_topology\_t topology, hwloc\_obj\_t obj, const char \*name, const void \*buffer, size\_t length))

## 22.25.1 Enumeration Type Documentation

22.25.1.1 enum hwloc\_topology\_export\_xml\_flags\_e

Flags for exporting XML topologies.

Flags to be given as a OR'ed set to hwloc\_topology\_export\_xml().

## **Enumerator:**

**HWLOC\_TOPOLOGY\_EXPORT\_XML\_FLAG\_V1** Export XML that is loadable by hwloc v1.x. However, the export may miss some details about the topology.

### 22.25.2 Function Documentation

22.25.2.1 int hwloc\_export\_obj\_userdata ( void \* reserved, hwloc\_topology\_t topology, hwloc\_obj\_t obj, const char \* name, const void \* buffer, size\_t length )

Export some object userdata to XML.

This function may only be called from within the export() callback passed to hwloc\_topology\_set\_userdata\_export\_callback(). It may be invoked one of multiple times to export some userdata to XML. The buffer content of length length is stored with optional name name.

When importing this XML file, the import() callback (if set) will be called exactly as many times as <a href="https://www.numer.nume

reserved, topology and obj must be the first three parameters that were given to the export callback.

Only printable characters may be exported to XML string attributes. If a non-printable character is passed in name or buffer, the function returns -1 with errno set to EIN-VAL.

```
22.25.2.2 int hwloc_export_obj_userdata_base64 ( void * reserved, hwloc_topology_t topology, hwloc_obj_t obj, const char * name, const void * buffer, size_t length )
```

Encode and export some object userdata to XML.

This function is similar to <a href="https://www.numer.com/huller-similar-numer-similar-similar-nume

This function may only be called from within the export() callback passed to hwloc\_topology\_set\_userdata\_export\_callback().

The function does not take care of portability issues if the export may be reimported on a different architecture.

```
22.25.2.3 void hwloc_free_xmlbuffer ( hwloc_topology_t topology, char * xmlbuffer )
```

Free a buffer allocated by hwloc topology export xmlbuffer()

22.25.2.4 int hwloc\_topology\_export\_xml ( hwloc\_topology\_t topology, const char \* xmlpath, unsigned long flags )

Export the topology into an XML file.

This file may be loaded later through hwloc\_topology\_set\_xml().

By default, the latest export format is used, which means older hwloc releases (e.g. v1.-x) will not be able to import it. Exporting to v1.x specific XML format is possible using flag HWLOC\_TOPOLOGY\_EXPORT\_XML\_FLAG\_V1 but it may miss some details about the topology. If there is any chance that the exported file may ever be imported back by a process using hwloc 1.x, one should consider detecting it at runtime and using the corresponding export format.

flags is a OR'ed set of hwloc\_topology\_export\_xml\_flags\_e.

#### Returns

-1 if a failure occured.

#### Note

See also hwloc\_topology\_set\_userdata\_export\_callback() for exporting application-specific object userdata.

The topology-specific userdata pointer is ignored when exporting to XML.

Only printable characters may be exported to XML string attributes. Any other character, especially any non-ASCII character, will be silently dropped.

If name is "-", the XML output is sent to the standard output.

22.25.2.5 int hwloc\_topology\_export\_xmlbuffer ( hwloc\_topology\_t topology, char \*\* xmlbuffer, int \* buflen, unsigned long flags )

Export the topology into a newly-allocated XML memory buffer.

xmlbuffer is allocated by the callee and should be freed with hwloc\_free\_xmlbuffer() later in the caller.

This memory buffer may be loaded later through hwloc topology set xmlbuffer().

By default, the latest export format is used, which means older hwloc releases (e.g. v1.-x) will not be able to import it. Exporting to v1.x specific XML format is possible using flag HWLOC\_TOPOLOGY\_EXPORT\_XML\_FLAG\_V1 but it may miss some details about the topology. If there is any chance that the exported buffer may ever be imported back by a process using hwloc 1.x, one should consider detecting it at runtime and using the corresponding export format.

The returned buffer ends with a  $\setminus 0$  that is included in the returned length.

flags is a OR'ed set of hwloc topology export xml flags e.

#### Returns

-1 if a failure occured.

## Note

See also hwloc\_topology\_set\_userdata\_export\_callback() for exporting application-specific object userdata.

The topology-specific userdata pointer is ignored when exporting to XML.

Only printable characters may be exported to XML string attributes. Any other character, especially any non-ASCII character, will be silently dropped.

22.25.2.6 void hwloc\_topology\_set\_userdata\_export\_callback ( hwloc\_topology\_t topology, void(\*)(void \*reserved, hwloc\_topology\_t topology, hwloc\_obj\_t obj) export\_cb )

Set the application-specific callback for exporting object userdata.

The object userdata pointer is not exported to XML by default because hwloc does not know what it contains.

This function lets applications set  $export\_cb$  to a callback function that converts this opaque userdata into an exportable string.

export\_cb is invoked during XML export for each object whose userdata pointer is not NULL. The callback should use hwloc\_export\_obj\_userdata() or hwloc\_export\_obj\_userdata() or hwloc\_export\_obj\_userdata() to actually export something to XML (possibly multiple times per object).

export\_cb may be set to NULL if userdata should not be exported to XML.

#### Note

The topology-specific userdata pointer is ignored when exporting to XML.

22.25.2.7 void hwloc\_topology\_set\_userdata\_import\_callback ( hwloc\_topology\_t topology, void(\*)(hwloc\_topology\_t topology, hwloc\_obj\_t obj, const char \*name, const void \*buffer, size\_t length) import\_cb )

Set the application-specific callback for importing userdata.

On XML import, userdata is ignored by default because hwloc does not know how to store it in memory.

This function lets applications set import\_cb to a callback function that will get the XML-stored userdata and store it in the object as expected by the application.

import\_cb is called during hwloc\_topology\_load() as many times as hwloc\_export\_obj\_userdata() was called during export. The topology is not entirely setup yet. Object attributes are ready to consult, but links between objects are not.

import\_cb may be NULL if userdata should be ignored during import.

## Note

buffer contains length characters followed by a null byte ('\0').

This function should be called before <a href="hwloc\_topology\_load">hwloc\_topology\_load</a>().

The topology-specific userdata pointer is ignored when importing from XML.

## 22.26 Exporting Topologies to Synthetic

#### **Enumerations**

enum hwloc\_topology\_export\_synthetic\_flags\_e { HWLOC\_TOPOLOGY\_EXPORT\_SYNTHETIC\_FLAG\_NO\_EXTENDED\_TYPES, HWLOC\_TOPOLOGY\_E-XPORT\_SYNTHETIC\_FLAG\_NO\_ATTRS, HWLOC\_TOPOLOGY\_EXPORT\_SYNTHETIC\_FLAG\_IGNORE MEMORY }

## **Functions**

• int hwloc\_topology\_export\_synthetic (hwloc\_topology\_t topology, char \*buffer, size t buflen, unsigned long flags)

#### 22.26.1 Enumeration Type Documentation

22.26.1.1 enum hwloc\_topology\_export\_synthetic\_flags\_e

Flags for exporting synthetic topologies.

Flags to be given as a OR'ed set to hwloc\_topology\_export\_synthetic().

#### **Enumerator:**

- **HWLOC\_TOPOLOGY\_EXPORT\_SYNTHETIC\_FLAG\_NO\_EXTENDED\_TYPES**Export extended types such as L2dcache as basic types such as Cache. This is required if loading the synthetic description with hwloc < 1.9.
- HWLOC\_TOPOLOGY\_EXPORT\_SYNTHETIC\_FLAG\_NO\_ATTRS Do not export level attributes. Ignore level attributes such as memory/cache sizes or PU indexes. This is required if loading the synthetic description with hwloc < 1.10.</p>
- HWLOC\_TOPOLOGY\_EXPORT\_SYNTHETIC\_FLAG\_V1 Export the memory hierarchy as expected in hwloc 1.x. Instead of attaching memory children to levels, export single NUMA node child as normal intermediate levels, when possible. This is required if loading the synthetic description with hwloc 1.x. However this may fail if some objects have multiple local NUMA nodes.
- HWLOC\_TOPOLOGY\_EXPORT\_SYNTHETIC\_FLAG\_IGNORE\_MEMORY Do not export memory information. Only export the actual hierarchy of normal CPU-side objects and ignore where memory is attached. This is useful for when the hierarchy of CPUs is what really matters, but it behaves as if there was a single machine-wide NUMA node.

## 22.26.2 Function Documentation

22.26.2.1 int hwloc\_topology\_export\_synthetic ( hwloc\_topology\_t topology, char \* buffer, size\_t buflen, unsigned long flags )

Export the topology as a synthetic string.

At most buflen characters will be written in buffer, including the terminating  $\setminus 0$ .

This exported string may be given back to hwloc\_topology\_set\_synthetic().

flags is a OR'ed set of hwloc\_topology\_export\_synthetic\_flags\_e.

### **Returns**

The number of characters that were written, not including the terminating \0.

-1 if the topology could not be exported, for instance if it is not symmetric.

### Note

I/O and Misc children are ignored, the synthetic string only describes normal children.

A 1024-byte buffer should be large enough for exporting topologies in the vast majority of cases.

# 22.27 Retrieve distances between objects

### **Data Structures**

· struct hwloc distances s

Matrix of distances between a set of objects.

#### **Enumerations**

enum hwloc\_distances\_kind\_e { HWLOC\_DISTANCES\_KIND\_FROM\_OS, HWLOC\_DISTANCES\_KIND\_FROM\_USER, HWLOC\_DISTANCES\_KIND\_MEANS\_LATENCY, HWLOC\_DISTANCES\_KIND\_MEANS\_BANDWIDTH, HWLOC\_DISTANCES\_KIND\_HETEROGENEOUS\_TYPES }

### **Functions**

- int hwloc\_distances\_get (hwloc\_topology\_t topology, unsigned \*nr, struct hwloc-distances\_s \*\*distances, unsigned long kind, unsigned long flags)
- int hwloc\_distances\_get\_by\_depth (hwloc\_topology\_t topology, int depth, unsigned \*nr, struct hwloc\_distances\_s \*\*distances, unsigned long kind, unsigned long flags)
- int hwloc\_distances\_get\_by\_type (hwloc\_topology\_t topology, hwloc\_obj\_type\_t type, unsigned \*nr, struct hwloc\_distances\_s \*\*distances, unsigned long kind, unsigned long flags)
- int hwloc\_distances\_get\_by\_name (hwloc\_topology\_t topology, const char \*name, unsigned \*nr, struct hwloc\_distances\_s \*\*distances, unsigned long flags)
- const char \* hwloc\_distances\_get\_name (hwloc\_topology\_t topology, struct hwloc\_distances\_s \*distances)
- void hwloc\_distances\_release (hwloc\_topology\_t topology, struct hwloc\_distances\_s \*distances)

# 22.27.1 Enumeration Type Documentation

22.27.1.1 enum hwloc distances kind e

Kinds of distance matrices.

The kind attribute of struct hwloc distances s is a OR'ed set of kinds.

A kind of format HWLOC\_DISTANCES\_KIND\_FROM\_\* specifies where the distance information comes from, if known.

A kind of format HWLOC\_DISTANCES\_KIND\_MEANS\_\* specifies whether values are latencies or bandwidths, if applicable.

**Enumerator:** 

- **HWLOC\_DISTANCES\_KIND\_FROM\_OS** These distances were obtained from the operating system or hardware.
- HWLOC\_DISTANCES\_KIND\_FROM\_USER These distances were provided by the user.
- HWLOC\_DISTANCES\_KIND\_MEANS\_LATENCY Distance values are similar to latencies between objects. Values are smaller for closer objects, hence minimal on the diagonal of the matrix (distance between an object and itself). It could also be the number of network hops between objects, etc.
- HWLOC\_DISTANCES\_KIND\_MEANS\_BANDWIDTH Distance values are similar to bandwidths between objects. Values are higher for closer objects, hence maximal on the diagonal of the matrix (distance between an object and itself). Such values are currently ignored for distance-based grouping.
- **HWLOC\_DISTANCES\_KIND\_HETEROGENEOUS\_TYPES** This distances structure covers objects of different types.

#### 22.27.2 Function Documentation

22.27.2.1 int hwloc\_distances\_get ( hwloc\_topology\_t topology, unsigned \* nr, struct hwloc distances s \*\* distances, unsigned long kind, unsigned long flags )

Retrieve distance matrices.

Retrieve distance matrices from the topology into the distances array.

flags is currently unused, should be 0.

kind serves as a filter. If 0, all distance matrices are returned. If it contains some HW-LOC\_DISTANCES\_KIND\_FROM\_\*, only distance matrices whose kind matches one of these are returned. If it contains some HWLOC\_DISTANCES\_KIND\_MEANS\_\*, only distance matrices whose kind matches one of these are returned.

On input, nr points to the number of distance matrices that may be stored in distances. On output, nr points to the number of distance matrices that were actually found, even if some of them couldn't be stored in distances. Distance matrices that couldn't be stored are ignored, but the function still returns success (0). The caller may find out by comparing the value pointed by nr before and after the function call.

Each distance matrix returned in the distances array should be released by the caller using hwloc\_distances\_release().

22.27.2.2 int hwloc\_distances\_get\_by\_depth ( hwloc\_topology\_t topology, int depth, unsigned \* nr, struct hwloc\_distances\_s \*\* distances, unsigned long kind, unsigned long flags )

Retrieve distance matrices for object at a specific depth in the topology.

Identical to hwloc distances get() with the additional depth filter.

22.27.2.3 int hwloc\_distances\_get\_by\_name ( hwloc\_topology\_t topology, const char \* name, unsigned \* nr, struct hwloc\_distances\_s \*\* distances, unsigned long flags )

Retrieve a distance matrix with the given name.

Usually only one distances structure may match a given name.

22.27.2.4 int hwloc\_distances\_get\_by\_type ( hwloc\_topology\_t topology, hwloc\_obj\_type\_t type, unsigned \* nr, struct hwloc\_distances\_s \*\* distances, unsigned long kind, unsigned long flags )

Retrieve distance matrices for object of a specific type.

Identical to hwloc\_distances\_get() with the additional type filter.

22.27.2.5 const char\* hwloc\_distances\_get\_name ( hwloc\_topology\_t topology, struct hwloc\_distances\_s \* distances )

Get a description of what a distances structure contains.

For instance "NUMALatency" for hardware-provided NUMA distances (ACPI SLIT), or NULL if unknown.

22.27.2.6 void hwloc\_distances\_release ( hwloc\_topology\_t topology, struct hwloc\_distances\_s \* distances )

Release a distance matrix structure previously returned by hwloc\_distances\_get().

Note

This function is not required if the structure is removed with <a href="hwloc\_distances\_release">hwloc\_distances\_release</a> remove().

# 22.28 Helpers for consulting distance matrices

### **Functions**

- static int hwloc\_distances\_obj\_index (struct hwloc\_distances\_s \*distances, hwloc\_obj\_t obj)
- static int hwloc\_distances\_obj\_pair\_values (struct hwloc\_distances\_s \*distances, hwloc\_obj\_t obj1, hwloc\_obj\_t obj2, hwloc\_uint64\_t \*value1to2, hwloc\_uint64\_t \*value2to1)

# 22.28.1 Function Documentation

```
22.28.1.1 static int hwloc_distances_obj_index ( struct hwloc_distances_s * distances, hwloc_obj_t obj ) [inline, static]
```

Find the index of an object in a distances structure.

### Returns

-1 if object obj is not involved in structure distances.

```
22.28.1.2 static int hwloc_distances_obj_pair_values ( struct hwloc_distances_s * distances, hwloc_obj_t obj1, hwloc_obj_t obj2, hwloc_uint64_t * value1to2, hwloc_uint64_t * value2to1 ) [inline, static]
```

Find the values between two objects in a distance matrices.

The distance from obj1 to obj2 is stored in the value pointed by value1to2 and reciprocally.

# Returns

-1 if object obj1 or obj2 is not involved in structure distances.

# 22.29 Add or remove distances between objects

#### **Enumerations**

 enum hwloc\_distances\_add\_flag\_e { HWLOC\_DISTANCES\_ADD\_FLAG\_GRO-UP, HWLOC\_DISTANCES\_ADD\_FLAG\_GROUP\_INACCURATE }

### **Functions**

- int hwloc\_distances\_add (hwloc\_topology\_t topology, unsigned nbobjs, hwloc\_obj\_t \*objs, hwloc\_uint64\_t \*values, unsigned long kind, unsigned long flags)
- int hwloc\_distances\_remove (hwloc\_topology\_t topology)
- int hwloc\_distances\_remove\_by\_depth (hwloc\_topology\_t topology, int depth)
- static int hwloc\_distances\_remove\_by\_type (hwloc\_topology\_t topology, hwloc\_obj\_type\_t type)
- int hwloc\_distances\_release\_remove (hwloc\_topology\_t topology, struct hwloc\_distances\_s \*distances)

# 22.29.1 Enumeration Type Documentation

22.29.1.1 enum hwloc\_distances\_add\_flag\_e

Flags for adding a new distances to a topology.

### **Enumerator:**

**HWLOC\_DISTANCES\_ADD\_FLAG\_GROUP** Try to group objects based on the newly provided distance information.

HWLOC\_DISTANCES\_ADD\_FLAG\_GROUP\_INACCURATE If grouping, consider the distance values as inaccurate and relax the comparisons during the grouping algorithms. The actual accuracy may be modified through the HWLOC\_GROUPING\_ACCURACY environment variable (see Environment Variables).

### 22.29.2 Function Documentation

22.29.2.1 int hwloc\_distances\_add ( hwloc\_topology\_t topology, unsigned nbobjs, hwloc\_obj\_t \* objs, hwloc\_uint64\_t \* values, unsigned long kind, unsigned long flags )

Provide a new distance matrix.

Provide the matrix of distances between a set of objects given by nbobjs and the objs array. nbobjs must be at least 2. The distances are stored as a one-dimension array in values. The distance from object i to object j is in slot i\*nbobjs+j.

kind specifies the kind of distance as a OR'ed set of hwloc\_distances\_kind\_e. Kind H-WLOC\_DISTANCES\_KIND\_HETEROGENEOUS\_TYPES will be automatically added if objects of different types are given.

flags configures the behavior of the function using an optional OR'ed set of hwloc\_distances add flag e.

22.29.2.2 int hwloc\_distances\_release\_remove ( hwloc\_topology\_t topology, struct hwloc\_distances s \* distances )

Release and remove the given distance matrice from the topology.

This function includes a call to hwloc\_distances\_release().

22.29.2.3 int hwloc\_distances\_remove ( hwloc\_topology\_t topology )

Remove all distance matrices from a topology.

Remove all distance matrices, either provided by the user or gathered through the OS.

If these distances were used to group objects, these additional Group objects are not removed from the topology.

22.29.2.4 int hwloc\_distances\_remove\_by\_depth ( hwloc\_topology\_t topology, int depth )

Remove distance matrices for objects at a specific depth in the topology.

Identical to hwloc\_distances\_remove() but only applies to one level of the topology.

22.29.2.5 static int hwloc\_distances\_remove\_by\_type( hwloc\_topology\_t topology, hwloc\_obj\_type\_t type) [inline, static]

Remove distance matrices for objects of a specific type in the topology.

Identical to hwloc\_distances\_remove() but only applies to one level of the topology.

# 22.30 Linux-specific helpers

### **Functions**

- int hwloc\_linux\_set\_tid\_cpubind (hwloc\_topology\_t topology, pid\_t tid, hwloc\_-const cpuset t set)
- int hwloc\_linux\_get\_tid\_cpubind (hwloc\_topology\_t topology, pid\_t tid, hwloc\_-cpuset t set)
- int hwloc\_linux\_get\_tid\_last\_cpu\_location (hwloc\_topology\_t topology, pid\_t tid, hwloc\_bitmap\_t set)
- int hwloc\_linux\_read\_path\_as\_cpumask (const char \*path, hwloc\_bitmap\_t set)

### 22.30.1 Detailed Description

This includes helpers for manipulating Linux kernel cpumap files, and hwloc equivalents of the Linux sched\_setaffinity and sched\_getaffinity system calls.

### 22.30.2 Function Documentation

22.30.2.1 int hwloc\_linux\_get\_tid\_cpubind ( hwloc\_topology\_t topology, pid\_t tid, hwloc cpuset t set )

Get the current binding of thread tid.

The behavior is exactly the same as the Linux sched\_getaffinity system call, but uses a hwloc cpuset.

### Note

This is equivalent to calling hwloc\_get\_proc\_cpubind() with HWLOC\_CPUBIND\_T-HREAD as flags.

22.30.2.2 int hwloc\_linux\_get\_tid\_last\_cpu\_location ( hwloc\_topology\_t topology, pid\_t tid, hwloc\_bitmap\_t set )

Get the last physical CPU where thread tid ran.

#### Note

This is equivalent to calling hwloc\_get\_proc\_last\_cpu\_location() with HWLOC\_CP-UBIND\_THREAD as flags.

22.30.2.3 int hwloc\_linux\_read\_path\_as\_cpumask ( const char \* path, hwloc\_bitmap\_t set )

Convert a linux kernel cpumask file path into a hwloc bitmap set.

Might be used when reading CPU set from sysfs attributes such as topology and caches for processors, or local\_cpus for devices.

Note

This function ignores the HWLOC\_FSROOT environment variable.

22.30.2.4 int hwloc\_linux\_set\_tid\_cpubind ( hwloc\_topology\_t topology, pid\_t tid, hwloc\_const\_cpuset\_t set )

Bind a thread tid on cpus given in cpuset set.

The behavior is exactly the same as the Linux sched\_setaffinity system call, but uses a hwloc cpuset.

Note

This is equivalent to calling hwloc\_set\_proc\_cpubind() with HWLOC\_CPUBIND\_T-HREAD as flags.

# 22.31 Interoperability with Linux libnuma unsigned long masks

### **Functions**

- static int hwloc\_cpuset\_to\_linux\_libnuma\_ulongs (hwloc\_topology\_t topology, hwloc\_const\_cpuset\_t cpuset, unsigned long \*mask, unsigned long \*maxnode)
- static int hwloc\_nodeset\_to\_linux\_libnuma\_ulongs (hwloc\_topology\_t topology, hwloc\_const\_nodeset\_t nodeset, unsigned long \*mask, unsigned long \*maxnode)
- static int hwloc\_cpuset\_from\_linux\_libnuma\_ulongs (hwloc\_topology\_t topology, hwloc\_cpuset\_t cpuset, const unsigned long \*mask, unsigned long maxnode)
- static int hwloc\_nodeset\_from\_linux\_libnuma\_ulongs (hwloc\_topology\_t topology, hwloc\_nodeset\_t nodeset, const unsigned long \*mask, unsigned long maxnode)

## 22.31.1 Detailed Description

This interface helps converting between Linux libnuma unsigned long masks and hwloc cpusets and nodesets.

#### Note

Topology topology must match the current machine.

The behavior of libnuma is undefined if the kernel is not NUMA-aware. (when CONFIG\_NUMA is not set in the kernel configuration). This helper and libnuma may thus not be strictly compatible in this case, which may be detected by checking whether numa available() returns -1.

#### 22.31.2 Function Documentation

Convert the array of unsigned long mask into hwloc CPU set.

mask is a array of unsigned long that will be read. maxnode contains the maximal node number that may be read in mask.

This function may be used after calling get\_mempolicy or any other function that takes an array of unsigned long as output parameter (and possibly a maximal node number as input parameter).

22.31.2.2 static int hwloc\_cpuset\_to\_linux\_libnuma\_ulongs ( hwloc\_topology\_t topology, hwloc\_const\_cpuset\_t cpuset, unsigned long \* mask, unsigned long \* maxnode ) [inline, static]

Convert hwloc CPU set cpuset into the array of unsigned long mask.

mask is the array of unsigned long that will be filled. maxnode contains the maximal node number that may be stored in mask. maxnode will be set to the maximal node number that was found, plus one.

This function may be used before calling set\_mempolicy, mbind, migrate\_pages or any other function that takes an array of unsigned long and a maximal node number as input parameter.

Convert the array of unsigned long mask into hwloc NUMA node set.

mask is a array of unsigned long that will be read. maxnode contains the maximal node number that may be read in mask.

This function may be used after calling get\_mempolicy or any other function that takes an array of unsigned long as output parameter (and possibly a maximal node number as input parameter).

```
22.31.2.4 static int hwloc_nodeset_to_linux_libnuma_ulongs ( hwloc_topology_t topology, hwloc_const_nodeset_t nodeset, unsigned long * mask, unsigned long * maxnode ) [inline, static]
```

Convert hwloc NUMA node set nodeset into the array of unsigned long mask.

mask is the array of unsigned long that will be filled. maxnode contains the maximal node number that may be stored in mask. maxnode will be set to the maximal node number that was found, plus one.

This function may be used before calling set\_mempolicy, mbind, migrate\_pages or any other function that takes an array of unsigned long and a maximal node number as input parameter.

# 22.32 Interoperability with Linux libnuma bitmask

### **Functions**

- static struct bitmask \* hwloc\_cpuset\_to\_linux\_libnuma\_bitmask (hwloc\_topology-\_t topology, hwloc\_const\_cpuset\_t cpuset)
- static struct bitmask \* hwloc\_nodeset\_to\_linux\_libnuma\_bitmask (hwloc\_-topology\_t topology, hwloc\_const\_nodeset\_t nodeset)
- static int hwloc\_cpuset\_from\_linux\_libnuma\_bitmask (hwloc\_topology\_t topology, hwloc\_cpuset\_t cpuset, const struct bitmask \*bitmask)
- static int hwloc\_nodeset\_from\_linux\_libnuma\_bitmask (hwloc\_topology\_t topology, hwloc\_nodeset\_t nodeset, const struct bitmask \*bitmask)

### 22.32.1 Detailed Description

This interface helps converting between Linux libnuma bitmasks and hwloc cpusets and nodesets.

#### Note

Topology topology must match the current machine.

The behavior of libnuma is undefined if the kernel is not NUMA-aware. (when CONFIG\_NUMA is not set in the kernel configuration). This helper and libnuma may thus not be strictly compatible in this case, which may be detected by checking whether numa\_available() returns -1.

#### 22.32.2 Function Documentation

Convert libnuma bitmask bitmask into hwloc CPU set cpuset.

This function may be used after calling many numa\_functions that use a struct bitmask as an output parameter.

Convert hwloc CPU set cpuset into the returned libnuma bitmask.

The returned bitmask should later be freed with numa bitmask free.

This function may be used before calling many numa\_ functions that use a struct bit-mask as an input parameter.

### Returns

newly allocated struct bitmask.

Convert libnuma bitmask bitmask into hwloc NUMA node set nodeset.

This function may be used after calling many numa\_functions that use a struct bitmask as an output parameter.

Convert hwloc NUMA node set nodeset into the returned libnuma bitmask.

The returned bitmask should later be freed with numa\_bitmask\_free.

This function may be used before calling many numa\_ functions that use a struct bit-mask as an input parameter.

### Returns

newly allocated struct bitmask.

# 22.33 Interoperability with glibc sched affinity

### **Functions**

- static int hwloc\_cpuset\_to\_glibc\_sched\_affinity (hwloc\_topology\_t topology, hwloc\_const\_cpuset\_t hwlocset, cpu\_set\_t \*schedset, size\_t schedsetsize)
- static int hwloc\_cpuset\_from\_glibc\_sched\_affinity (hwloc\_topology\_t topology, hwloc\_cpuset\_t hwlocset, const cpu\_set\_t \*schedset, size\_t schedsetsize)

# 22.33.1 Detailed Description

This interface offers ways to convert between hwloc cpusets and glibc cpusets such as those manipulated by sched\_getaffinity() or pthread\_attr\_setaffinity\_np().

Note

Topology topology must match the current machine.

#### 22.33.2 Function Documentation

22.33.2.1 static int hwloc\_cpuset\_from\_glibc\_sched\_affinity ( hwloc\_topology\_t topology, hwloc\_cpuset\_t hwlocset, const cpu\_set\_t \* schedset, size\_t schedsetsize ) [inline, static]

Convert glibc sched affinity CPU set schedset into hwloc CPU set.

This function may be used before calling sched\_setaffinity or any other function that takes a cpu set t as input parameter.

 ${\tt schedsetsize} \ \ \textbf{should} \ \ \textbf{be} \ \ \textbf{sizeof(cpu\_set\_t)} \ \ \textbf{unless} \ \ \textbf{schedset} \ \ \textbf{was dynamically allocated} \ \ \textbf{with CPU\_ALLOC}$ 

Convert hwloc CPU set toposet into glibc sched affinity CPU set schedset.

This function may be used before calling sched\_setaffinity or any other function that takes a cpu\_set\_t as input parameter.

 $\verb|schedsetsize| should be size of (cpu\_set\_t) unless \verb|schedset| was dynamically allocated with CPU ALLOC|$ 

# 22.34 Interoperability with OpenCL

#### **Functions**

- static int hwloc\_opencl\_get\_device\_pci\_busid (cl\_device\_id device, unsigned \*domain, unsigned \*bus, unsigned \*dev, unsigned \*func)
- static int hwloc\_opencl\_get\_device\_cpuset (hwloc\_topology\_t topology, cl\_-device\_id device, hwloc\_cpuset\_t set)
- static hwloc\_obj\_t hwloc\_opencl\_get\_device\_osdev\_by\_index (hwloc\_topology\_t topology, unsigned platform\_index, unsigned device\_index)
- static hwloc\_obj\_t hwloc\_opencl\_get\_device\_osdev (hwloc\_topology\_t topology, cl\_device\_id device)

### 22.34.1 Detailed Description

This interface offers ways to retrieve topology information about OpenCL devices.

Only AMD and NVIDIA OpenCL implementations currently offer useful locality information about their devices.

#### 22.34.2 Function Documentation

22.34.2.1 static int hwloc\_opencl\_get\_device\_cpuset ( hwloc\_topology\_t topology, cl\_device\_id device, hwloc\_cpuset\_t set ) [inline, static]

Get the CPU set of logical processors that are physically close to OpenCL device device.

Return the CPU set describing the locality of the OpenCL device device.

Topology topology and device device must match the local machine. I/O devices detection and the OpenCL component are not needed in the topology.

The function only returns the locality of the device. If more information about the device is needed, OS objects should be used instead, see hwloc\_opencl\_get\_device\_osdev() and hwloc\_opencl\_get\_device\_osdev\_by\_index().

This function is currently only implemented in a meaningful way for Linux with the AMD or NVIDIA OpenCL implementation; other systems will simply get a full cpuset.

22.34.2.2 static hwloc\_obj\_t hwloc\_opencl\_get\_device\_osdev ( hwloc\_topology\_t topology, cl\_device\_id device ) [inline, static]

Get the hwloc OS device object corresponding to OpenCL device deviceX.

Use OpenCL device attributes to find the corresponding hwloc OS device object. Return NULL if there is none or if useful attributes are not available.

This function currently only works on AMD and NVIDIA OpenCL devices that support relevant OpenCL extensions. hwloc\_opencl\_get\_device\_osdev\_by\_index() should be preferred whenever possible, i.e. when platform and device index are known.

Topology topology and device device must match the local machine. I/O devices detection and the OpenCL component must be enabled in the topology. If not, the locality of the object may still be found using hwloc\_opencl\_get\_device\_cpuset().

#### Note

This function cannot work if PCI devices are filtered out.

The corresponding hwloc PCI device may be found by looking at the result parent pointer (unless PCI devices are filtered out).

Get the hwloc OS device object corresponding to the OpenCL device for the given indexes.

Return the OS device object describing the OpenCL device whose platform index is  $platform\_index$ , and whose device index within this platform if  $device\_index$ . Return NULL if there is none.

The topology topology does not necessarily have to match the current machine. For instance the topology may be an XML import of a remote host. I/O devices detection and the OpenCL component must be enabled in the topology.

### Note

The corresponding PCI device object can be obtained by looking at the OS device parent object (unless PCI devices are filtered out).

Return the domain, bus and device IDs of the OpenCL device device.

Device device must match the local machine.

# 22.35 Interoperability with the CUDA Driver API

### **Functions**

- static int hwloc\_cuda\_get\_device\_pci\_ids (hwloc\_topology\_t topology, CUdevice cudevice, int \*domain, int \*bus, int \*dev)
- static int hwloc\_cuda\_get\_device\_cpuset (hwloc\_topology\_t topology, CUdevice cudevice, hwloc cpuset t set)
- static hwloc\_obj\_t hwloc\_cuda\_get\_device\_pcidev (hwloc\_topology\_t topology, -CUdevice cudevice)
- static hwloc\_obj\_t hwloc\_cuda\_get\_device\_osdev (hwloc\_topology\_t topology, -CUdevice cudevice)
- static hwloc\_obj\_t hwloc\_cuda\_get\_device\_osdev\_by\_index (hwloc\_topology\_t topology, unsigned idx)

# 22.35.1 Detailed Description

This interface offers ways to retrieve topology information about CUDA devices when using the CUDA Driver API.

#### 22.35.2 Function Documentation

22.35.2.1 static int hwloc\_cuda\_get\_device\_cpuset ( hwloc\_topology\_t topology, CUdevice cudevice, hwloc\_cpuset\_t set ) [inline, static]

Get the CPU set of logical processors that are physically close to device cudevice.

Return the CPU set describing the locality of the CUDA device cudevice.

Topology topology and device <code>cudevice</code> must match the local machine. I/O devices detection and the CUDA component are not needed in the topology.

The function only returns the locality of the device. If more information about the device is needed, OS objects should be used instead, see <a href="https://hww.nuc.edu.get\_device\_osdev">hwloc\_cuda\_get\_device\_osdev</a>() and <a href="https://hww.nuc.edu.get\_device\_osdev">hwloc\_cuda\_get\_device\_osdev</a>().

This function is currently only implemented in a meaningful way for Linux; other systems will simply get a full cpuset.

22.35.2.2 static hwloc\_obj\_t hwloc\_cuda\_get\_device\_osdev( hwloc\_topology\_t topology, CUdevice cudevice ) [inline, static]

Get the hwloc OS device object corresponding to CUDA device cudevice.

Return the hwloc OS device object that describes the given CUDA device <code>cudevice</code>. Return NULL if there is none.

Topology topology and device cudevice must match the local machine. I/O devices detection and the CUDA component must be enabled in the topology. If not, the locality of the object may still be found using hwloc\_cuda\_get\_device\_cpuset().

#### Note

This function cannot work if PCI devices are filtered out.

The corresponding hwloc PCI device may be found by looking at the result parent pointer (unless PCI devices are filtered out).

Get the hwloc OS device object corresponding to the CUDA device whose index is idx.

Return the OS device object describing the CUDA device whose index is idx. Return NULL if there is none.

The topology topology does not necessarily have to match the current machine. For instance the topology may be an XML import of a remote host. I/O devices detection and the CUDA component must be enabled in the topology.

#### Note

The corresponding PCI device object can be obtained by looking at the OS device parent object (unless PCI devices are filtered out).

This function is identical to hwloc\_cudart\_get\_device\_osdev\_by\_index().

```
22.35.2.4 static int hwloc_cuda_get_device_pci_ids ( hwloc_topology_t topology, CUdevice cudevice, int * domain, int * bus, int * dev ) [inline, static]
```

Return the domain, bus and device IDs of the CUDA device cudevice.

Device cudevice must match the local machine.

```
22.35.2.5 static hwloc_obj_t hwloc_cuda_get_device_pcidev ( hwloc_topology_t topology, CUdevice cudevice ) [inline, static]
```

Get the hwloc PCI device object corresponding to the CUDA device cudevice.

Return the PCI device object describing the CUDA device <code>cudevice</code>. Return NULL if there is none.

Topology topology and device cudevice must match the local machine. I/O devices detection must be enabled in topology topology. The CUDA component is not needed in the topology.

# 22.36 Interoperability with the CUDA Runtime API

### **Functions**

- static int hwloc\_cudart\_get\_device\_pci\_ids (hwloc\_topology\_t topology, int idx, int \*domain, int \*bus, int \*dev)
- static int hwloc\_cudart\_get\_device\_cpuset (hwloc\_topology\_t topology, int idx, hwloc\_cpuset\_t set)
- static hwloc\_obj\_t hwloc\_cudart\_get\_device\_pcidev (hwloc\_topology\_t topology, int idx)
- static hwloc\_obj\_t hwloc\_cudart\_get\_device\_osdev\_by\_index (hwloc\_topology\_t topology, unsigned idx)

# 22.36.1 Detailed Description

This interface offers ways to retrieve topology information about CUDA devices when using the CUDA Runtime API.

### 22.36.2 Function Documentation

```
22.36.2.1 static int hwloc_cudart_get_device_cpuset ( hwloc_topology_t topology, int idx, hwloc_cpuset_t set ) [inline, static]
```

Get the CPU set of logical processors that are physically close to device idx.

Return the CPU set describing the locality of the CUDA device whose index is idx.

Topology topology and device idx must match the local machine. I/O devices detection and the CUDA component are not needed in the topology.

The function only returns the locality of the device. If more information about the device is needed, OS objects should be used instead, see <a href="https://hww.nuc.edu.nuc.

This function is currently only implemented in a meaningful way for Linux; other systems will simply get a full cpuset.

Get the hwloc OS device object corresponding to the CUDA device whose index is idx.

Return the OS device object describing the CUDA device whose index is idx. Return NULL if there is none.

The topology topology does not necessarily have to match the current machine. For instance the topology may be an XML import of a remote host. I/O devices detection and the CUDA component must be enabled in the topology. If not, the locality of the object may still be found using hwloc\_cudart\_get\_device\_cpuset().

Note

The corresponding PCI device object can be obtained by looking at the OS device parent object (unless PCI devices are filtered out).

This function is identical to hwloc\_cuda\_get\_device\_osdev\_by\_index().

22.36.2.3 static int hwloc\_cudart\_get\_device\_pci\_ids ( hwloc\_topology\_t topology, int idx, int \* domain, int \* bus, int \* dev ) [inline, static]

Return the domain, bus and device IDs of the CUDA device whose index is idx.

Device index idx must match the local machine.

22.36.2.4 static hwloc\_obj\_t hwloc\_cudart\_get\_device\_pcidev( hwloc\_topology\_t topology, int idx ) [inline, static]

Get the hwloc PCI device object corresponding to the CUDA device whose index is idx.

Return the PCI device object describing the CUDA device whose index is idx. Return NULL if there is none.

Topology topology and device idx must match the local machine. I/O devices detection must be enabled in topology topology. The CUDA component is not needed in the topology.

# 22.37 Interoperability with the NVIDIA Management Library

#### **Functions**

- static int hwloc\_nvml\_get\_device\_cpuset (hwloc\_topology\_t topology, nvml-Device\_t device, hwloc\_cpuset\_t set)
- static hwloc\_obj\_t hwloc\_nvml\_get\_device\_osdev\_by\_index (hwloc\_topology\_t topology, unsigned idx)
- static hwloc\_obj\_t hwloc\_nvml\_get\_device\_osdev (hwloc\_topology\_t topology, nvmlDevice\_t device)

### 22.37.1 Detailed Description

This interface offers ways to retrieve topology information about devices managed by the NVIDIA Management Library (NVML).

#### 22.37.2 Function Documentation

22.37.2.1 static int hwloc\_nvml\_get\_device\_cpuset ( hwloc\_topology\_t topology, nvmlDevice\_t device, hwloc\_cpuset\_t set ) [inline, static]

Get the CPU set of logical processors that are physically close to NVML device device.

Return the CPU set describing the locality of the NVML device device.

Topology topology and device device must match the local machine. I/O devices detection and the NVML component are not needed in the topology.

The function only returns the locality of the device. If more information about the device is needed, OS objects should be used instead, see <a href="https://hww.nvml\_get\_device\_osdev">hwloc\_nvml\_get\_device\_osdev</a>() and <a href="https://hww.nvml\_get\_device\_osdev">hwloc\_nvml\_get\_device\_osdev</a>().

This function is currently only implemented in a meaningful way for Linux; other systems will simply get a full cpuset.

22.37.2.2 static hwloc\_obj\_t hwloc\_nvml\_get\_device\_osdev ( hwloc\_topology\_t topology, nvmlDevice\_t device ) [inline, static]

Get the hwloc OS device object corresponding to NVML device device.

Return the hwloc OS device object that describes the given NVML device device. Return NULL if there is none.

Topology topology and device device must match the local machine. I/O devices detection and the NVML component must be enabled in the topology. If not, the locality of the object may still be found using hwloc\_nvml\_get\_device\_cpuset().

### Note

The corresponding hwloc PCI device may be found by looking at the result parent pointer (unless PCI devices are filtered out).

Get the hwloc OS device object corresponding to the NVML device whose index is idx.

Return the OS device object describing the NVML device whose index is idx. Returns NULL if there is none.

The topology topology does not necessarily have to match the current machine. For instance the topology may be an XML import of a remote host. I/O devices detection and the NVML component must be enabled in the topology.

### Note

The corresponding PCI device object can be obtained by looking at the OS device parent object (unless PCI devices are filtered out).

# 22.38 Interoperability with OpenGL displays

### **Functions**

- static hwloc\_obj\_t hwloc\_gl\_get\_display\_osdev\_by\_port\_device (hwloc\_-topology t topology, unsigned port, unsigned device)
- static hwloc\_obj\_t hwloc\_gl\_get\_display\_osdev\_by\_name (hwloc\_topology\_t topology, const char \*name)
- static int hwloc\_gl\_get\_display\_by\_osdev (hwloc\_topology\_t topology, hwloc\_obj\_t osdev, unsigned \*port, unsigned \*device)

### 22.38.1 Detailed Description

This interface offers ways to retrieve topology information about OpenGL displays.

Only the NVIDIA display locality information is currently available, using the NV-CONT-ROL X11 extension and the NVCtrl library.

#### 22.38.2 Function Documentation

Get the OpenGL display port and device corresponding to the given hwloc OS object.

Return the OpenGL display port (server) in port and device (screen) in screen that correspond to the given hwloc OS device object. Return -1 if there is none.

The topology topology does not necessarily have to match the current machine. For instance the topology may be an XML import of a remote host. I/O devices detection and the GL component must be enabled in the topology.

Get the hwloc OS device object corresponding to the OpenGL display given by name.

Return the OS device object describing the OpenGL display whose name is name, built as ":port.device" such as ":0.0" . Return NULL if there is none.

The topology topology does not necessarily have to match the current machine. For instance the topology may be an XML import of a remote host. I/O devices detection and the GL component must be enabled in the topology.

### Note

The corresponding PCI device object can be obtained by looking at the OS device parent object (unless PCI devices are filtered out).

Get the hwloc OS device object corresponding to the OpenGL display given by port and device index.

Return the OS device object describing the OpenGL display whose port (server) is port and device (screen) is device. Return NULL if there is none.

The topology topology does not necessarily have to match the current machine. For instance the topology may be an XML import of a remote host. I/O devices detection and the GL component must be enabled in the topology.

### Note

The corresponding PCI device object can be obtained by looking at the OS device parent object (unless PCI devices are filtered out).

# 22.39 Interoperability with OpenFabrics

#### **Functions**

- static int hwloc\_ibv\_get\_device\_cpuset (hwloc\_topology\_t topology, struct ibv\_-device \*ibdev, hwloc\_cpuset\_t set)
- static hwloc\_obj\_t hwloc\_ibv\_get\_device\_osdev\_by\_name (hwloc\_topology\_t topology, const char \*ibname)
- static hwloc\_obj\_t hwloc\_ibv\_get\_device\_osdev (hwloc\_topology\_t topology, struct ibv\_device \*ibdev)

### 22.39.1 Detailed Description

This interface offers ways to retrieve topology information about OpenFabrics devices (InfiniBand, Omni-Path, usNIC, etc).

#### 22.39.2 Function Documentation

22.39.2.1 static int hwloc\_ibv\_get\_device\_cpuset ( hwloc\_topology\_t topology, struct ibv\_device \* ibdev, hwloc\_cpuset\_t set ) [inline, static]

Get the CPU set of logical processors that are physically close to device ibdev.

Return the CPU set describing the locality of the OpenFabrics device ibdev (Infini-Band, etc).

Topology topology and device ibdev must match the local machine. I/O devices detection is not needed in the topology.

The function only returns the locality of the device. If more information about the device is needed, OS objects should be used instead, see <a href="https://hww.needed.com/hwloc\_ibv\_get\_device\_osdev">hwloc\_ibv\_get\_device\_osdev</a>() and <a href="https://hwloc.ibv\_get\_device\_osdev">hwloc\_ibv\_get\_device\_osdev</a>() and <a h

This function is currently only implemented in a meaningful way for Linux; other systems will simply get a full cpuset.

```
22.39.2.2 static hwloc_obj_t hwloc_ibv_get_device_osdev ( hwloc_topology_t topology, struct ibv_device * ibdev ) [inline, static]
```

Get the hwloc OS device object corresponding to the OpenFabrics device ibdev.

Return the OS device object describing the OpenFabrics device ibdev (InfiniBand, etc). Returns NULL if there is none.

Topology topology and device ibdev must match the local machine. I/O devices detection must be enabled in the topology. If not, the locality of the object may still be found using hwloc\_ibv\_get\_device\_cpuset().

### Note

The corresponding PCI device object can be obtained by looking at the OS device parent object.

Get the hwloc OS device object corresponding to the OpenFabrics device named ibname.

Return the OS device object describing the OpenFabrics device (InfiniBand, Omni-Path, usNIC, etc) whose name is ibname (mlx5\_0, hfi1\_0, usnic\_0, qib0, etc). Returns NULL if there is none. The name ibname is usually obtained from ibv\_get\_device\_name().

The topology topology does not necessarily have to match the current machine. For instance the topology may be an XML import of a remote host. I/O devices detection must be enabled in the topology.

#### Note

The corresponding PCI device object can be obtained by looking at the OS device parent object.

# 22.40 Topology differences

#### **Data Structures**

- union hwloc\_topology\_diff\_obj\_attr\_u
  - One object attribute difference.
- union hwloc\_topology\_diff\_u

One element of a difference list between two topologies.

### **Typedefs**

- typedef enum hwloc\_topology\_diff\_obj\_attr\_type\_e hwloc\_topology\_diff\_obj\_attr\_type\_t
- typedef enum hwloc\_topology\_diff\_type\_e hwloc\_topology\_diff\_type\_t
- typedef union hwloc\_topology\_diff\_u \* hwloc\_topology\_diff\_t

#### **Enumerations**

- enum hwloc\_topology\_diff\_obj\_attr\_type\_e { HWLOC\_TOPOLOGY\_DIFF\_OBJ\_ATTR\_SIZE, HWLOC\_TOPOLOGY\_DIFF\_OBJ\_ATTR\_NAME, HWLOC\_TOPOLOGY\_DIFF\_OBJ\_ATTR\_NAME, HWLOC\_TOPOLOGY\_DIFF\_OBJ\_ATTR\_INFO }
- enum hwloc\_topology\_diff\_type\_e { HWLOC\_TOPOLOGY\_DIFF\_OBJ\_ATTR, -HWLOC\_TOPOLOGY\_DIFF\_TOO\_COMPLEX }
- enum hwloc\_topology\_diff\_apply\_flags\_e { HWLOC\_TOPOLOGY\_DIFF\_APPL-Y REVERSE }

### **Functions**

- int hwloc\_topology\_diff\_build (hwloc\_topology\_t topology, hwloc\_topology\_t new-topology, unsigned long flags, hwloc\_topology\_diff\_t \*diff)
- int hwloc\_topology\_diff\_apply (hwloc\_topology\_t topology, hwloc\_topology\_diff\_t diff, unsigned long flags)
- int hwloc\_topology\_diff\_destroy (hwloc\_topology\_diff\_t diff)
- int hwloc\_topology\_diff\_load\_xml (const char \*xmlpath, hwloc\_topology\_diff\_t \*diff, char \*\*refname)
- int hwloc\_topology\_diff\_export\_xml (hwloc\_topology\_diff\_t diff, const char \*refname, const char \*xmlpath)
- int hwloc\_topology\_diff\_load\_xmlbuffer (const char \*xmlbuffer, int buflen, hwloctopology\_diff\_t \*diff, char \*\*refname)
- int hwloc\_topology\_diff\_export\_xmlbuffer (hwloc\_topology\_diff\_t diff, const char \*refname, char \*\*xmlbuffer, int \*buflen)

### 22.40.1 Detailed Description

Applications that manipulate many similar topologies, for instance one for each node of a homogeneous cluster, may want to compress topologies to reduce the memory footprint.

This file offers a way to manipulate the difference between topologies and export/import it to/from XML. Compression may therefore be achieved by storing one topology entirely while the others are only described by their differences with the former. The actual topology can be reconstructed when actually needed by applying the precomputed difference to the reference topology.

This interface targets very similar nodes. Only very simple differences between topologies are actually supported, for instance a change in the memory size, the name of the object, or some info attribute. More complex differences such as adding or removing objects cannot be represented in the difference structures and therefore return errors. Differences between object sets or topology-wide allowed sets, cannot be represented either.

It means that there is no need to apply the difference when looking at the tree organization (how many levels, how many objects per level, what kind of objects, CPU and node sets, etc) and when binding to objects. However the difference must be applied when looking at object attributes such as the name, the memory size or info attributes.

### 22.40.2 Typedef Documentation

22.40.2.1 typedef enum hwloc\_topology\_diff\_obj\_attr\_type\_e hwloc\_topology\_diff\_obj\_attr\_type\_t

Type of one object attribute difference.

22.40.2.2 typedef union hwloc\_topology\_diff\_u \* hwloc\_topology\_diff\_t

One element of a difference list between two topologies.

22.40.2.3 typedef enum hwloc\_topology\_diff\_type\_e hwloc\_topology\_diff\_type\_t

Type of one element of a difference list.

### 22.40.3 Enumeration Type Documentation

22.40.3.1 enum hwloc\_topology\_diff\_apply\_flags\_e

Flags to be given to hwloc\_topology\_diff\_apply().

#### **Enumerator:**

HWLOC\_TOPOLOGY\_DIFF\_APPLY\_REVERSE Apply topology diff in reverse direction.

22.40.3.2 enum hwloc\_topology\_diff\_obj\_attr\_type\_e

Type of one object attribute difference.

#### **Enumerator:**

HWLOC\_TOPOLOGY\_DIFF\_OBJ\_ATTR\_SIZE The object local memory is modified. The union is a hwloc\_topology\_diff\_obj\_attr\_u::hwloc\_topology\_diff\_obj\_attr\_uint64\_s (and the index field is ignored).

**HWLOC\_TOPOLOGY\_DIFF\_OBJ\_ATTR\_NAME** The object name is modified. The union is a hwloc\_topology\_diff\_obj\_attr\_u::hwloc\_topology\_diff\_obj\_attr\_string\_s (and the name field is ignored).

HWLOC\_TOPOLOGY\_DIFF\_OBJ\_ATTR\_INFO the value of an info attribute is modified. The union is a hwloc\_topology\_diff\_obj\_attr\_u::hwloc\_topology\_diff\_obj\_attr\_string\_s.

22.40.3.3 enum hwloc\_topology\_diff\_type\_e

Type of one element of a difference list.

#### **Enumerator:**

**HWLOC\_TOPOLOGY\_DIFF\_OBJ\_ATTR** An object attribute was changed. The union is a hwloc\_topology\_diff\_obj\_attr\_u::hwloc\_topology\_diff\_obj\_attr\_s.

HWLOC\_TOPOLOGY\_DIFF\_TOO\_COMPLEX The difference is too complex, it cannot be represented. The difference below this object has not been checked. hwloc\_topology\_diff\_build() will return 1. The union is a hwloc\_topology\_diff\_obj\_attr\_u::hwloc\_topology\_diff\_too\_complex\_s.

### 22.40.4 Function Documentation

22.40.4.1 int hwloc\_topology\_diff\_apply ( hwloc\_topology\_t topology, hwloc\_topology\_diff\_t diff, unsigned long flags )

Apply a topology diff to an existing topology.

flags is an OR'ed set of hwloc topology diff apply flags e.

The new topology is modified in place. <a href="https://hwloc\_topology\_dup">hwloc\_topology\_dup</a>() may be used to duplicate it before patching.

If the difference cannot be applied entirely, all previous applied elements are unapplied before returning.

#### Returns

0 on success.

-N if applying the difference failed while trying to apply the N-th part of the difference. For instance -1 is returned if the very first difference element could not be applied.

```
22.40.4.2 int hwloc_topology_diff_build ( hwloc_topology_t topology, hwloc_topology_t newtopology, unsigned long flags, hwloc_topology_diff_t * diff )
```

Compute the difference between 2 topologies.

The difference is stored as a list of hwloc\_topology\_diff\_t entries starting at diff. It is computed by doing a depth-first traversal of both topology trees simultaneously.

If the difference between 2 objects is too complex to be represented (for instance if some objects have different types, or different numbers of children), a special diff entry of type HWLOC\_TOPOLOGY\_DIFF\_TOO\_COMPLEX is queued. The computation of the diff does not continue below these objects. So each such diff entry means that the difference between two subtrees could not be computed.

#### Returns

0 if the difference can be represented properly.

0 with diff pointing to NULL if there is no difference between the topologies.

1 if the difference is too complex (see above). Some entries in the list will be of type HWLOC\_TOPOLOGY\_DIFF\_TOO\_COMPLEX.

-1 on any other error.

### Note

flags is currently not used. It should be 0.

The output diff has to be freed with hwloc\_topology\_diff\_destroy().

The output diff can only be exported to XML or passed to hwloc\_topology\_diff\_apply() if 0 was returned, i.e. if no entry of type HWLOC\_TOPOLOGY\_DIFF\_TOO\_COMPLEX is listed.

```
22.40.4.3 int hwloc_topology_diff_destroy ( hwloc_topology_diff_t diff )
```

Destroy a list of topology differences.

```
22.40.4.4 int hwloc_topology_diff_export_xml ( hwloc_topology_diff_t diff, const char * refname, const char * xmlpath )
```

Export a list of topology differences to a XML file.

If not NULL, refname defines an identifier string for the reference topology which was used as a base when computing this difference. This identifier is usually the name of the other XML file that contains the reference topology. This attribute is given back when reading the diff from XML.

```
22.40.4.5 int hwloc_topology_diff_export_xmlbuffer ( hwloc_topology_diff_t diff, const char * refname, char ** xmlbuffer, int * buflen )
```

Export a list of topology differences to a XML buffer.

If not NULL, refname defines an identifier string for the reference topology which was used as a base when computing this difference. This identifier is usually the name of the other XML file that contains the reference topology. This attribute is given back when reading the diff from XML.

The returned buffer ends with a \0 that is included in the returned length.

Note

The XML buffer should later be freed with <a href="https://hwloc\_free\_xmlbuffer">hwloc\_free\_xmlbuffer</a>().

```
22.40.4.6 int hwloc_topology_diff_load_xml ( const char * xmlpath, hwloc_topology_diff_t * diff, char ** refname )
```

Load a list of topology differences from a XML file.

If not NULL, refname will be filled with the identifier string of the reference topology for the difference file, if any was specified in the XML file. This identifier is usually the name of the other XML file that contains the reference topology.

Note

the pointer returned in refname should later be freed by the caller.

```
22.40.4.7 int hwloc_topology_diff_load_xmlbuffer ( const char * xmlbuffer, int buflen, hwloc_topology_diff_t * diff, char ** refname )
```

Load a list of topology differences from a XML buffer.

If not NULL, refname will be filled with the identifier string of the reference topology for the difference file, if any was specified in the XML file. This identifier is usually the name of the other XML file that contains the reference topology.

Note

the pointer returned in refname should later be freed by the caller.

# 22.41 Sharing topologies between processes

### **Functions**

- int hwloc\_shmem\_topology\_get\_length (hwloc\_topology\_t topology, size\_t \*lengthp, unsigned long flags)
- int hwloc\_shmem\_topology\_write (hwloc\_topology\_t topology, int fd, hwloc\_uint64\_t fileoffset, void \*mmap\_address, size\_t length, unsigned long flags)
- int hwloc\_shmem\_topology\_adopt (hwloc\_topology\_t \*topologyp, int fd, hwloc\_uint64\_t fileoffset, void \*mmap\_address, size\_t length, unsigned long flags)

### 22.41.1 Detailed Description

These functions are used to share a topology between processes by duplicating it into a file-backed shared-memory buffer.

The master process must first get the required shared-memory size for storing this topology with hwloc shmem topology get length().

Then it must find a virtual memory area of that size that is available in all processes (identical virtual addresses in all processes). On Linux, this can be done by comparing holes found in /proc/<pid>/maps for each process.

Once found, it must open a destination file for storing the buffer, and pass it to hwloc\_shmem\_topology\_write() together with virtual memory address and length obtained above.

Other processes may then adopt this shared topology by opening the same file and passing it to <a href="https://hww.cshmem\_topology\_adopt">hwloc\_shmem\_topology\_adopt</a>() with the exact same virtual memory address and length.

#### 22.41.2 Function Documentation

22.41.2.1 int hwloc\_shmem\_topology\_adopt ( hwloc\_topology\_t \* topologyp, int fd, hwloc\_uint64\_t fileoffset, void \* mmap\_address, size\_t length, unsigned long flags )

Adopt a shared memory topology stored in a file.

Map a file in virtual memory and adopt the topology that was previously stored there with hwloc shmem topology write().

The returned adopted topology in topologyp can be used just like any topology. And it must be destroyed with hwloc\_topology\_destroy() as usual.

However the topology is read-only. For instance, it cannot be modified with <a href="https://hww.numer.com/hwloc\_topology">hwloc\_topology restrict()</a>) and object userdata pointers cannot be changed.

The segment of the file pointed by descriptor fd, starting at offset fileoffset, and of length length (in bytes), will be mapped at virtual address mmap address.

The file pointed by descriptor fd, the offset fileoffset, the requested mapping virtual address mmap\_address and the length length must be identical to what

was given to hwloc\_shmem\_topology\_write() earlier.

#### Note

Flags flags are currently unused, must be 0.

The object userdata pointer should not be used unless the process that created the shared topology also placed userdata-pointed buffers in shared memory.

This function takes care of calling hwloc\_topology\_abi\_check().

#### Returns

- -1 with errno set to EBUSY if the virtual memory mapping defined by mmap\_-address and length isn't available in the process.
- -1 with errno set to EINVAL if fileoffset, mmap\_address or length aren't page-aligned, or do not match what was given to hwloc\_shmem\_topology\_write() earlier.
- -1 with errno set to EINVAL if the layout of the topology structure is different between the writer process and the adopter process.

```
22.41.2.2 int hwloc_shmem_topology_get_length ( hwloc_topology_t topology, size_t * lengthp, unsigned long flags )
```

Get the required shared memory length for storing a topology.

This length (in bytes) must be used in hwloc\_shmem\_topology\_write() and hwloc\_shmem\_topology\_adopt() later.

### Note

Flags flags are currently unused, must be 0.

22.41.2.3 int hwloc\_shmem\_topology\_write ( hwloc\_topology\_t topology, int fd, hwloc\_uint64\_t fileoffset, void \* mmap\_address, size\_t length, unsigned long flags )

Duplicate a topology to a shared memory file.

Temporarily map a file in virtual memory and duplicate the topology topology by allocating duplicates in there.

The segment of the file pointed by descriptor fd, starting at offset fileoffset, and of length length (in bytes), will be temporarily mapped at virtual address mmap\_-address during the duplication.

The mapping length length must have been previously obtained with hwloc\_shmem\_topology\_get\_length() and the topology must not have been modified in the meantime.

### Note

Flags flags are currently unused, must be 0.

The object userdata pointer is duplicated but the pointed buffer is not. However the caller may also allocate it manually in shared memory to share it as well.

### Returns

- -1 with errno set to EBUSY if the virtual memory mapping defined by mmap\_-address and length isn't available in the process.
- -1 with errno set to EINVAL if fileoffset, mmap\_address or length aren't page-aligned.

# 22.42 Components and Plugins: Discovery components

# **Data Structures**

• struct hwloc\_disc\_component

Discovery component structure.

# 22.43 Components and Plugins: Discovery backends

# **Data Structures**

- struct hwloc\_disc\_status
  - Discovery status structure.
- · struct hwloc backend

Discovery backend structure.

# **Typedefs**

typedef enum hwloc\_disc\_phase\_e hwloc\_disc\_phase\_t

### **Enumerations**

- enum hwloc\_disc\_phase\_e { HWLOC\_DISC\_PHASE\_GLOBAL, HWLOC\_DISC\_PHASE\_CPU, HWLOC\_DISC\_PHASE\_MEMORY, HWLOC\_DISC\_PHASE\_PCI, HWLOC\_DISC\_PHASE\_IO, HWLOC\_DISC\_PHASE\_MISC, HWLOC\_DISC\_PHASE\_ANNOTATE, HWLOC\_DISC\_PHASE\_TWEAK }
- enum hwloc\_disc\_status\_flag\_e { HWLOC\_DISC\_STATUS\_FLAG\_GOT\_ALLO-WED\_RESOURCES }

# **Functions**

- struct hwloc\_backend \* hwloc\_backend\_alloc (struct hwloc\_topology \*topology, struct hwloc\_disc\_component \*component)
- int hwloc\_backend\_enable (struct hwloc\_backend \*backend)

### 22.43.1 Typedef Documentation

22.43.1.1 typedef enum hwloc\_disc\_phase\_e hwloc\_disc\_phase\_t

Discovery phase.

### 22.43.2 Enumeration Type Documentation

22.43.2.1 enum hwloc\_disc\_phase\_e

Discovery phase.

#### **Enumerator:**

HWLOC\_DISC\_PHASE\_GLOBAL xml or synthetic, platform-specific components such as bgq. Discovers everything including CPU, memory, I/O and

everything else. A component with a Global phase usually excludes all other phases.

HWLOC\_DISC\_PHASE\_CPU CPU discovery.

HWLOC\_DISC\_PHASE\_MEMORY Attach memory to existing CPU objects.

**HWLOC\_DISC\_PHASE\_PCI** Attach PCI devices and bridges to existing CPU objects.

**HWLOC\_DISC\_PHASE\_IO** I/O discovery that requires PCI devices (OS devices such as OpenCL, CUDA, etc.).

HWLOC\_DISC\_PHASE\_MISC Misc objects that gets added below anything else.

**HWLOC\_DISC\_PHASE\_ANNOTATE** Annotating existing objects, adding distances, etc.

HWLOC\_DISC\_PHASE\_TWEAK Final tweaks to a ready-to-use topology. This phase runs once the topology is loaded, before it is returned to the topology. Hence it may only use the main hwloc API for modifying the topology, for instance by restricting it, adding info attributes, etc.

22.43.2.2 enum hwloc disc status flag e

Discovery status flags.

**Enumerator:** 

**HWLOC\_DISC\_STATUS\_FLAG\_GOT\_ALLOWED\_RESOURCES** The sets of allowed resources were already retrieved.

22.43.3 Function Documentation

22.43.3.1 struct hwloc\_backend\* hwloc\_backend\_alloc ( struct hwloc\_topology \* topology, struct hwloc disc component \* component ) [read]

Allocate a backend structure, set good default values, initialize backend->component and topology, etc. The caller will then modify whatever needed, and call hwloc\_backend-enable().

22.43.3.2 int hwloc\_backend\_enable ( struct hwloc\_backend \* backend )

Enable a previously allocated and setup backend.

# 22.44 Components and Plugins: Generic components

#### **Data Structures**

struct hwloc\_component
 Generic component structure.

#### **Typedefs**

• typedef enum hwloc\_component\_type\_e hwloc\_component\_type\_t

#### **Enumerations**

 enum hwloc\_component\_type\_e { HWLOC\_COMPONENT\_TYPE\_DISC, HWL-OC\_COMPONENT\_TYPE\_XML }

#### 22.44.1 Typedef Documentation

22.44.1.1 typedef enum hwloc\_component\_type\_e hwloc\_component\_type\_t

Generic component type.

# 22.44.2 Enumeration Type Documentation

22.44.2.1 enum hwloc\_component\_type\_e

Generic component type.

#### **Enumerator:**

**HWLOC\_COMPONENT\_TYPE\_DISC** The data field must point to a struct hwloc-disc\_component.

**HWLOC\_COMPONENT\_TYPE\_XML** The data field must point to a struct hwloc\_xml\_component.

# 22.45 Components and Plugins: Core functions to be used by components

#### **Typedefs**

typedef void(\* hwloc\_report\_error\_t )(const char \*msg, int line)

#### **Functions**

- struct hwloc\_obj \* hwloc\_insert\_object\_by\_cpuset (struct hwloc\_topology \*topology, hwloc\_obj\_t obj)
- void hwloc report os error (const char \*msg, int line)
- int hwloc\_hide\_errors (void)
- struct hwloc\_obj \* hwloc\_insert\_object\_by\_cpuset (struct hwloc\_topology \*topology, hwloc\_obj\_t root, hwloc\_obj\_t obj, hwloc\_report\_error\_t report\_error)
- void hwloc\_insert\_object\_by\_parent (struct hwloc\_topology \*topology, hwloc\_-obj\_t parent, hwloc\_obj\_t obj)
- hwloc\_obj\_t hwloc\_alloc\_setup\_object (hwloc\_topology\_t topology, hwloc\_obj\_type\_t type, unsigned os\_index)
- int hwloc\_obj\_add\_children\_sets (hwloc\_obj\_t obj)
- int hwloc\_topology\_reconnect (hwloc\_topology\_t topology, unsigned long flags)
- static int hwloc\_plugin\_check\_namespace (const char \*pluginname, const char \*symbol)

#### 22.45.1 Typedef Documentation

22.45.1.1 typedef void(\* hwloc\_report\_error\_t)(const char \*msg, int line)

Type of error callbacks during object insertion.

#### 22.45.2 Function Documentation

22.45.2.1 struct hwloc\_obj\* hwloc\_insert\_object\_by\_cpuset ( struct hwloc\_topology \* topology, hwloc\_obj\_t root, hwloc\_obj\_t obj, hwloc\_report\_error\_t report\_error ) [read]

Add an object to the topology and specify which error callback to use.

This function is similar to <a href="https://hww.nuber.com/hwloc\_insert\_object\_by\_cpuset">hwloc\_insert\_object\_by\_cpuset</a>() but it allows specifying where to start insertion from (if root is NULL, the topology root object is used), and specifying the error callback.

```
22.45.2.2 hwloc_obj_t hwloc_alloc_setup_object ( hwloc_topology_t topology, hwloc_obj_type_t type, unsigned os_index )
```

Allocate and initialize an object of the given type and physical index.

If os\_index is unknown or irrelevant, use HWLOC\_UNKNOWN\_INDEX.

```
22.45.2.3 int hwloc hide errors (void)
```

Check whether insertion errors are hidden.

```
22.45.2.4 struct hwloc_obj* hwloc_insert_object_by_cpuset ( struct hwloc_topology * topology, hwloc_obj_t obj ) [read]
```

Add an object to the topology.

It is sorted along the tree of other objects according to the inclusion of cpusets, to eventually be added as a child of the smallest object including this object.

If the cpuset is empty, the type of the object (and maybe some attributes) must be enough to find where to insert the object. This is especially true for NUMA nodes with memory and no CPUs.

The given object should not have children.

This shall only be called before levels are built.

In case of error, <a href="https://hwloc\_report\_os\_error">hwloc\_report\_os\_error</a>() is called.

The caller should check whether the object type is filtered-out before calling this function.

The topology cpuset/nodesets will be enlarged to include the object sets.

Returns the object on success. Returns NULL and frees obj on error. Returns another object and frees obj if it was merged with an identical pre-existing object.

```
22.45.2.5 void hwloc_insert_object_by_parent ( struct hwloc_topology * topology, hwloc_obj_t parent, hwloc_obj_t obj )
```

Insert an object somewhere in the topology.

It is added as the last child of the given parent. The cpuset is completely ignored, so strange objects such as I/O devices should preferably be inserted with this.

When used for "normal" children with cpusets (when importing from XML when duplicating a topology), the caller should make sure that:

- · children are inserted in order,
- · children cpusets do not intersect.

The given object may have normal, I/O or Misc children, as long as they are in order as well. These children must have valid parent and next sibling pointers.

The caller should check whether the object type is filtered-out before calling this function.

```
22.45.2.6 int hwloc_obj_add_children_sets ( hwloc_obj_t obj )
```

Setup object cpusets/nodesets by OR'ing its children.

Used when adding an object late in the topology. Will update the new object by OR'ing all its new children sets.

Used when PCI backend adds a hostbridge parent, when distances add a new Group, etc.

```
22.45.2.7 static int hwloc_plugin_check_namespace ( const char * pluginname, const char * symbol ) [inline, static]
```

Make sure that plugins can lookup core symbols.

This is a sanity check to avoid lazy-lookup failures when libhwloc is loaded within a plugin, and later tries to load its own plugins. This may fail (and abort the program) if libhwloc symbols are in a private namespace.

#### Returns

0 on success.

-1 if the plugin cannot be successfully loaded. The caller plugin init() callback should return a negative error code as well.

Plugins should call this function in their init() callback to avoid later crashes if lazy symbol resolution is used by the upper layer that loaded hwloc (e.g. OpenCL implementations using dlopen with RTLD\_LAZY).

#### Note

The build system must define HWLOC\_INSIDE\_PLUGIN if and only if building the caller as a plugin.

This function should remain inline so plugins can call it even when they cannot find libhwloc symbols.

```
22.45.2.8 void hwloc_report_os_error ( const char * msg, int line )
```

Report an insertion error from a backend.

22.45.2.9 int hwloc\_topology\_reconnect ( hwloc\_topology\_t topology, unsigned long flags )

Request a reconnection of children and levels in the topology.

May be used by backends during discovery if they need arrays or lists of object within levels or children to be fully connected.

flags is currently unused, must 0.

# 22.46 Components and Plugins: Filtering objects

#### **Functions**

- static int hwloc\_filter\_check\_pcidev\_subtype\_important (unsigned classid)
- static int hwloc\_filter\_check\_osdev\_subtype\_important (hwloc\_obj\_osdev\_type\_t subtype)
- static int hwloc\_filter\_check\_keep\_object\_type (hwloc\_topology\_t topology, hwloc\_obj\_type\_t type)
- static int hwloc\_filter\_check\_keep\_object (hwloc\_topology\_t topology, hwloc\_objt obj)

#### 22.46.1 Function Documentation

```
22.46.1.1 static int hwloc_filter_check_keep_object ( hwloc_topology_t topology, hwloc_obj_t obj ) [inline, static]
```

Check whether the given object should be filtered-out.

#### Returns

1 if the object type should be kept, 0 otherwise.

```
22.46.1.2 static int hwloc_filter_check_keep_object_type ( hwloc_topology_t topology, hwloc_obj_type_t type ) [inline, static]
```

Check whether a non-I/O object type should be filtered-out.

Cannot be used for I/O objects.

#### Returns

1 if the object type should be kept, 0 otherwise.

Check whether the given OS device subtype is important.

#### Returns

1 if important, 0 otherwise.

Check whether the given PCI device classid is important.

#### Returns

1 if important, 0 otherwise.

#### 22.47 Components and Plugins: helpers for PCI discovery

#### **Functions**

- unsigned hwloc\_pcidisc\_find\_cap (const unsigned char \*config, unsigned cap)
- int hwloc\_pcidisc\_find\_linkspeed (const unsigned char \*config, unsigned offset, float \*linkspeed)
- hwloc\_obj\_type\_t hwloc\_pcidisc\_check\_bridge\_type (unsigned device\_class, const unsigned char \*config)
- int hwloc\_pcidisc\_find\_bridge\_buses (unsigned domain, unsigned bus, unsigned dev, unsigned func, unsigned \*secondary\_busp, unsigned \*subordinate\_busp, const unsigned char \*config)
- void hwloc\_pcidisc\_tree\_insert\_by\_busid (struct hwloc\_obj \*\*treep, struct hwloc\_obj \*obj)
- int hwloc\_pcidisc\_tree\_attach (struct hwloc\_topology \*topology, struct hwloc\_obj \*tree)

#### 22.47.1 Function Documentation

22.47.1.1 hwloc\_obj\_type\_t hwloc\_pcidisc\_check\_bridge\_type ( unsigned device\_class, const unsigned char \* config )

Return the hwloc object type (PCI device or Bridge) for the given class and configuration space.

This function requires 16 bytes of common configuration header at the beginning of config.

22.47.1.2 int hwloc\_pcidisc\_find\_bridge\_buses ( unsigned domain, unsigned bus, unsigned dev, unsigned func, unsigned \* secondary\_busp, unsigned \* subordinate\_busp, const unsigned char \* config )

Fills the attributes of the given PCI bridge using the given PCI config space.

This function requires 32 bytes of common configuration header at the beginning of config.

Returns -1 and destroys /p obj if bridge fields are invalid.

22.47.1.3 unsigned hwloc\_pcidisc\_find\_cap ( const unsigned char \* config, unsigned cap )

Return the offset of the given capability in the PCI config space buffer.

This function requires a 256-bytes config space. Unknown/unavailable bytes should be set to 0xff.

22.47.1.4 int hwloc\_pcidisc\_find\_linkspeed ( const unsigned char \* config, unsigned offset, float \* linkspeed )

Fill linkspeed by reading the PCI config space where PCI\_CAP\_ID\_EXP is at position offset.

Needs 20 bytes of EXP capability block starting at offset in the config space for registers up to link status.

22.47.1.5 int hwloc\_pcidisc\_tree\_attach ( struct hwloc\_topology \* topology, struct hwloc\_obj \* tree )

Add some hostbridges on top of the given tree of PCI objects and attach them to the topology.

Other backends may lookup PCI objects or localities (for instance to attach OS devices) by using hwloc\_pcidisc\_find\_by\_busid() or hwloc\_pcidisc\_find\_busid\_parent().

22.47.1.6 void hwloc\_pcidisc\_tree\_insert\_by\_busid ( struct hwloc\_obj \*\* treep, struct hwloc\_obj \* obj )

Insert a PCI object in the given PCI tree by looking at PCI bus IDs.

If treep points to  $\mathtt{NULL}$ , the new object is inserted there.

# 22.48 Components and Plugins: finding PCI objects during other discoveries

#### **Functions**

• struct hwloc\_obj \* hwloc\_pci\_find\_parent\_by\_busid (struct hwloc\_topology \*topology, unsigned domain, unsigned bus, unsigned dev, unsigned func)

#### 22.48.1 Function Documentation

22.48.1.1 struct hwloc\_obj\* hwloc\_pci\_find\_parent\_by\_busid ( struct hwloc\_topology \* topology, unsigned domain, unsigned bus, unsigned dev, unsigned func )

[read]

Find the normal parent of a PCI bus ID.

Look at PCI affinity to find out where the given PCI bus ID should be attached.

This function should be used to attach an I/O device under the corresponding PCI object (if any), or under a normal (non-I/O) object with same locality.

#### 22.49 Netloc API

#### **Enumerations**

enum { NETLOC\_SUCCESS = 0, NETLOC\_ERROR = -1, NETLOC\_ERROR\_NOTDIR = -2, NETLOC\_ERROR\_NOENT = -3, NETLOC\_ERROR\_EMPTY = -4, NETLOC\_ERROR\_MULTIPLE = -5, NETLOC\_ERROR\_NOT\_IMPL = -6, NETLOC\_ERROR\_EXISTS = -7, NETLOC\_ERROR\_NOT\_FOUND = -8, NETLOC\_ERROR\_MAX = -9 }

#### 22.49.1 Enumeration Type Documentation

22.49.1.1 anonymous enum

Return codes

**Enumerator:** 

NETLOC\_SUCCESS Success

NETLOC\_ERROR Error: General condition

NETLOC\_ERROR\_NOTDIR Error: URI is not a directory

NETLOC\_ERROR\_NOENT Error: URI is invalid, no such entry

NETLOC\_ERROR\_EMPTY Error: No networks found

NETLOC\_ERROR\_MULTIPLE Error: Multiple matching networks found

NETLOC\_ERROR\_NOT\_IMPL Error: Interface not implemented

**NETLOC\_ERROR\_EXISTS** Error: If the entry already exists when trying to add to a lookup table

NETLOC\_ERROR\_NOT\_FOUND Error: No path found

**NETLOC\_ERROR\_MAX** Error: Enum upper bound marker. No errors less than this number Will not be returned externally.

# **Chapter 23**

# **Data Structure Documentation**

# 23.1 hwloc\_backend Struct Reference

#include <plugins.h>

#### **Data Fields**

- · unsigned phases
- · unsigned long flags
- · int is\_thissystem
- void \* private data
- void(\* disable )(struct hwloc\_backend \*backend)
- int(\* discover )(struct hwloc\_backend \*backend, struct hwloc\_disc\_status \*status)
- int(\* get\_pci\_busid\_cpuset )(struct hwloc\_backend \*backend, struct hwloc\_pcidev\_attr\_s \*busid, hwloc\_bitmap\_t cpuset)

#### 23.1.1 Detailed Description

Discovery backend structure.

A backend is the instantiation of a discovery component. When a component gets enabled for a topology, its instantiate() callback creates a backend.

hwloc\_backend\_alloc() initializes all fields to default values that the component may change (except "component" and "next") before enabling the backend with hwloc\_backend\_enable().

Most backends assume that the topology is\_thissystem flag is set because they talk to the underlying operating system. However they may still be used in topologies without the is\_thissystem flag for debugging reasons. In practice, they are usually auto-disabled in such cases (excluded by xml or synthetic backends, or by environment variables when changing the Linux fsroot or the x86 cpuid path).

#### 23.1.2 Field Documentation

23.1.2.1 void(\* hwloc\_backend::disable)(struct hwloc\_backend \*backend)

Callback for freeing the private\_data. May be NULL.

23.1.2.2 int(\* hwloc\_backend::discover)(struct hwloc\_backend \*backend, struct hwloc\_disc\_status \*status)

Main discovery callback. returns -1 on error, either because it couldn't add its objects ot the existing topology, or because of an actual discovery/gathering failure. May be NULL.

23.1.2.3 unsigned long hwloc\_backend::flags

Backend flags, currently always 0.

23.1.2.4 int(\* hwloc\_backend::get\_pci\_busid\_cpuset)(struct hwloc\_backend \*backend, struct hwloc\_pcidev\_attr\_s \*busid, hwloc\_bitmap\_t cpuset)

Callback to retrieve the locality of a PCI object. Called by the PCI core when attaching PCI hierarchy to CPU objects. May be NULL.

23.1.2.5 int hwloc backend::is thissystem

Backend-specific 'is\_thissystem' property. Set to 0 if the backend disables the thissystem flag for this topology (e.g. loading from xml or synthetic string, or using a different fsroot on Linux, or a x86 CPUID dump). Set to -1 if the backend doesn't care (default).

23.1.2.6 unsigned hwloc backend::phases

Discovery phases performed by this component, possibly without some of them if excluded by other components. OR'ed set of hwloc\_disc\_phase\_t.

23.1.2.7 void\* hwloc\_backend::private\_data

Backend private data, or NULL if none.

The documentation for this struct was generated from the following file:

• plugins.h

# 23.2 hwloc\_obj\_attr\_u::hwloc\_bridge\_attr\_s Struct Reference

```
#include <hwloc.h>
```

#### **Data Fields**

```
    union {
        struct hwloc_pcidev_attr_s pci
    } upstream
    hwloc_obj_bridge_type_t upstream_type
    union {
        struct {
            unsigned short domain
            unsigned char secondary_bus
            unsigned char subordinate_bus
        } pci
    } downstream
```

- hwloc\_obj\_bridge\_type\_t downstream\_type
- unsigned depth

# 23.2.1 Detailed Description

Bridge specific Object Attribues.

#### 23.2.2 Field Documentation

```
23.2.2.1 unsigned hwloc_obj_attr_u::hwloc_bridge_attr_s::depth
23.2.2.2 unsigned short hwloc_obj_attr_u::hwloc_bridge_attr_s::domain
23.2.2.3 union { ... } hwloc_obj_attr_u::hwloc_bridge_attr_s::downstream
23.2.2.4 hwloc_obj_bridge_type_t hwloc_obj_attr_u::hwloc_bridge_attr_s-::downstream_type
23.2.2.5 struct hwloc_pcidev_attr_s hwloc_obj_attr_u::hwloc_bridge_attr_s::pci
23.2.2.6 struct { ... } hwloc_obj_attr_u::hwloc_bridge_attr_s::pci
```

23.2.2.7 unsigned char hwloc\_obj\_attr\_u::hwloc\_bridge\_attr\_s::secondary\_bus

23.2.2.8 unsigned char hwloc obj attr u::hwloc bridge attr s::subordinate bus

```
23.2.2.9 union { ... } hwloc_obj_attr_u::hwloc_bridge_attr_s::upstream
```

23.2.2.10 hwloc\_obj\_bridge\_type\_t hwloc\_obj\_attr\_u::hwloc\_bridge\_attr\_s::upstream\_type

The documentation for this struct was generated from the following file:

· hwloc.h

# 23.3 hwloc\_obj\_attr\_u::hwloc\_cache\_attr\_s Struct Reference

#include <hwloc.h>

#### **Data Fields**

- hwloc uint64 t size
- unsigned depth
- unsigned linesize
- · int associativity
- hwloc\_obj\_cache\_type\_t type

#### 23.3.1 Detailed Description

Cache-specific Object Attributes.

#### 23.3.2 Field Documentation

23.3.2.1 int hwloc\_obj\_attr\_u::hwloc\_cache\_attr\_s::associativity

Ways of associativity,.

-1 if fully associative, 0 if unknown

23.3.2.2 unsigned hwloc\_obj\_attr\_u::hwloc\_cache\_attr\_s::depth

Depth of cache (e.g., L1, L2, ...etc.)

23.3.2.3 unsigned hwloc\_obj\_attr\_u::hwloc\_cache\_attr\_s::linesize

Cache-line size in bytes. 0 if unknown.

23.3.2.4 hwloc\_uint64\_t hwloc\_obj\_attr\_u::hwloc\_cache\_attr\_s::size

Size of cache in bytes.

```
23.3.2.5 hwloc_obj_cache_type_t hwloc_obj_attr_u::hwloc_cache_attr_s::type Cache type.
```

The documentation for this struct was generated from the following file:

· hwloc.h

# 23.4 hwloc\_cl\_device\_topology\_amd Union Reference

```
#include <opencl.h>
```

#### **Data Fields**

```
    struct {
        cl_uint type
        cl_uint data [5]
    } raw
    struct {
        cl_uint type
        cl_char unused [17]
        cl_char bus
        cl_char device
        cl_char function
    } pcie
```

#### 23.4.1 Field Documentation

```
23.4.1.1 cl_char hwloc_cl_device_topology_amd::bus
23.4.1.2 cl_uint hwloc_cl_device_topology_amd::data[5]
23.4.1.3 cl_char hwloc_cl_device_topology_amd::device
23.4.1.4 cl_char hwloc_cl_device_topology_amd::function
23.4.1.5 struct { ... } hwloc_cl_device_topology_amd::pcie
23.4.1.6 struct { ... } hwloc_cl_device_topology_amd::raw
23.4.1.7 cl_uint hwloc_cl_device_topology_amd::type
```

#### 23.4.1.8 cl\_char hwloc\_cl\_device\_topology\_amd::unused[17]

The documentation for this union was generated from the following file:

· opencl.h

# 23.5 hwloc\_component Struct Reference

```
#include <plugins.h>
```

#### **Data Fields**

- · unsigned abi
- int(\* init )(unsigned long flags)
- void(\* finalize )(unsigned long flags)
- hwloc\_component\_type\_t type
- unsigned long flags
- void \* data

#### 23.5.1 Detailed Description

Generic component structure.

Generic components structure, either statically listed by configure in static-components.h or dynamically loaded as a plugin.

#### 23.5.2 Field Documentation

#### 23.5.2.1 unsigned hwloc\_component::abi

Component ABI version, set to HWLOC\_COMPONENT\_ABI.

#### 23.5.2.2 void\* hwloc\_component::data

Component data, pointing to a struct <a href="https://hwloc\_disc\_component">https://hwloc\_xml\_-component</a>.

# 23.5.2.3 void(\* hwloc\_component::finalize)(unsigned long flags)

Process-wide component termination callback.

This optional callback is called after unregistering the component from the hwloc core (before unloading the plugin).

flags is always 0 for now.

#### Note

If the component uses Itdl for loading its own plugins, it should load/unload them only in init() and finalize(), to avoid race conditions with hwloc's use of Itdl.

#### 23.5.2.4 unsigned long hwloc\_component::flags

Component flags, unused for now.

#### 23.5.2.5 int(\* hwloc component::init)(unsigned long flags)

Process-wide component initialization callback.

This optional callback is called when the component is registered to the hwloc core (after loading the plugin).

When the component is built as a plugin, this callback should call hwloc\_check\_plugin\_namespace() and return an negative error code on error.

flags is always 0 for now.

#### Returns

0 on success, or a negative code on error.

#### Note

If the component uses Itdl for loading its own plugins, it should load/unload them only in init() and finalize(), to avoid race conditions with hwloc's use of Itdl.

#### 23.5.2.6 hwloc component type thwloc component::type

Component type.

The documentation for this struct was generated from the following file:

· plugins.h

# 23.6 hwloc\_disc\_component Struct Reference

```
#include <plugins.h>
```

#### **Data Fields**

- const char \* name
- · unsigned phases

- · unsigned excluded\_phases
- struct hwloc\_backend \*(\* instantiate )(struct hwloc\_topology \*topology, struct hwloc\_disc\_component \*component, unsigned excluded\_phases, const void \*data1, const void \*data2, const void \*data3)
- unsigned priority
- · unsigned enabled\_by\_default

#### 23.6.1 Detailed Description

Discovery component structure.

This is the major kind of components, taking care of the discovery. They are registered by generic components, either statically-built or as plugins.

#### 23.6.2 Field Documentation

23.6.2.1 unsigned hwloc\_disc\_component::enabled\_by\_default

Enabled by default. If unset, if will be disabled unless explicitly requested.

23.6.2.2 unsigned hwloc\_disc\_component::excluded\_phases

Component phases to exclude, as an OR'ed set of hwloc\_disc\_phase\_t.

For a GLOBAL component, this usually includes all other phases ( $\sim$ UL).

Other components only exclude types that may bring conflicting topology information. MISC components should likely not be excluded since they usually bring non-primary additional information.

23.6.2.3 struct hwloc\_backend\*(\* hwloc\_disc\_component::instantiate)(struct hwloc\_topology \*topology, struct hwloc\_disc\_component \*component, unsigned excluded\_phases, const void \*data1, const void \*data2, const void \*data3)

[read]

Instantiate callback to create a backend from the component. Parameters data1, data2, data3 are NULL except for components that have special enabling routines such as hwloc topology set xml().

#### 23.6.2.4 const char\* hwloc\_disc\_component::name

Name. If this component is built as a plugin, this name does not have to match the plugin filename.

#### 23.6.2.5 unsigned hwloc\_disc\_component::phases

Discovery phases performed by this component. OR'ed set of hwloc\_disc\_phase\_t.

#### 23.6.2.6 unsigned hwloc disc component::priority

Component priority. Used to sort topology->components, higher priority first. Also used to decide between two components with the same name.

Usual values are 50 for native OS (or platform) components, 45 for x86, 40 for no-OS fallback, 30 for global components (xml, synthetic), 20 for pci, 10 for other misc components (opencl etc.).

The documentation for this struct was generated from the following file:

· plugins.h

#### 23.7 hwloc\_disc\_status Struct Reference

#include <plugins.h>

#### **Data Fields**

- hwloc\_disc\_phase\_t phase
- unsigned excluded\_phases
- · unsigned long flags

#### 23.7.1 Detailed Description

Discovery status structure.

Used by the core and backends to inform about what has been/is being done during the discovery process.

#### 23.7.2 Field Documentation

#### 23.7.2.1 unsigned hwloc\_disc\_status::excluded\_phases

Dynamically excluded phases. If a component decides during discovery that some phases are no longer needed.

23.7.2.2 unsigned long hwloc\_disc\_status::flags

OR'ed set of hwloc disc status flag e.

#### 23.7.2.3 hwloc\_disc\_phase\_t hwloc\_disc\_status::phase

The current discovery phase that is performed. Must match one of the phases in the component phases field.

The documentation for this struct was generated from the following file:

· plugins.h

#### 23.8 hwloc distances s Struct Reference

```
#include <distances.h>
```

#### **Data Fields**

- · unsigned nbobjs
- hwloc\_obj\_t \* objs
- · unsigned long kind
- hwloc uint64 t \* values

#### 23.8.1 Detailed Description

Matrix of distances between a set of objects.

This matrix often contains latencies between NUMA nodes (as reported in the System Locality Distance Information Table (SLIT) in the ACPI specification), which may or may not be physically accurate. It corresponds to the latency for accessing the memory of one node from a core in another node. The corresponding kind is HWLOC\_DISTANCES\_KIND\_FROM\_OS | HWLOC\_DISTANCES\_KIND\_FROM\_USER.

The matrix may also contain bandwidths between random sets of objects, possibly provided by the user, as specified in the kind attribute.

#### 23.8.2 Field Documentation

23.8.2.1 unsigned long hwloc\_distances\_s::kind

OR'ed set of hwloc\_distances\_kind\_e.

23.8.2.2 unsigned hwloc\_distances\_s::nbobjs

Number of objects described by the distance matrix.

23.8.2.3 hwloc\_obj\_t\* hwloc\_distances\_s::objs

23.8.2.4 hwloc\_uint64\_t\* hwloc\_distances\_s::values

Matrix of distances between objects, stored as a one-dimension array.

Distance from i-th to j-th object is stored in slot i\*nbobjs+j. The meaning of the value depends on the kind attribute.

The documentation for this struct was generated from the following file:

· distances.h

# 23.9 hwloc\_obj\_attr\_u::hwloc\_group\_attr\_s Struct Reference

#include <hwloc.h>

#### **Data Fields**

- · unsigned depth
- unsigned kind
- unsigned subkind
- unsigned char dont\_merge

#### 23.9.1 Detailed Description

Group-specific Object Attributes.

#### 23.9.2 Field Documentation

23.9.2.1 unsigned hwloc\_obj\_attr\_u::hwloc\_group\_attr\_s::depth

Depth of group object. It may change if intermediate Group objects are added.

23.9.2.2 unsigned char hwloc\_obj\_attr\_u::hwloc\_group\_attr\_s::dont\_merge

Flag preventing groups from being automatically merged with identical parent or children.

```
23.9.2.3 unsigned hwloc_obj_attr_u::hwloc_group_attr_s::kind
```

Internally-used kind of group.

```
23.9.2.4 unsigned hwloc_obj_attr_u::hwloc_group_attr_s::subkind
```

Internally-used subkind to distinguish different levels of groups with same kind.

The documentation for this struct was generated from the following file:

· hwloc.h

# 23.10 hwloc\_info\_s Struct Reference

```
#include <hwloc.h>
```

#### **Data Fields**

- char \* name
- char \* value

#### 23.10.1 Detailed Description

Object info.

See also

Consulting and Adding Key-Value Info Attributes

#### 23.10.2 Field Documentation

```
23.10.2.1 char* hwloc info s::name
```

Info name.

23.10.2.2 char\* hwloc\_info\_s::value

Info value.

The documentation for this struct was generated from the following file:

· hwloc.h

# 23.11 hwloc\_obj\_attr\_u::hwloc\_numanode\_attr\_s::hwloc\_memory\_page\_type\_s Struct Reference

#include <hwloc.h>

#### **Data Fields**

- hwloc\_uint64\_t size
- · hwloc uint64 t count

#### 23.11.1 Detailed Description

Array of local memory page types, NULL if no local memory and page\_types is 0. The array is sorted by increasing size fields. It contains page\_types\_len slots.

#### 23.11.2 Field Documentation

23.11.2.1 hwloc\_uint64\_t hwloc\_obj\_attr\_u::hwloc\_numanode\_attr\_s::hwloc\_memory\_page\_type\_s::count

Number of pages of this size.

23.11.2.2 hwloc\_uint64\_t hwloc\_obj\_attr\_u::hwloc\_numanode\_attr\_s::hwloc\_memory\_page\_type\_s::size

Size of pages.

The documentation for this struct was generated from the following file:

• hwloc.h

# 23.12 hwloc\_obj\_attr\_u::hwloc\_numanode\_attr\_s Struct Reference

#include <hwloc.h>

#### **Data Structures**

• struct hwloc\_memory\_page\_type\_s

Array of local memory page types, NULL if no local memory and page\_types is 0.

#### **Data Fields**

- hwloc\_uint64\_t local\_memory
- unsigned page\_types\_len
- struct hwloc\_obj\_attr\_u::hwloc\_numanode\_attr\_s::hwloc\_memory\_page\_type\_s
   \* page\_types

#### 23.12.1 Detailed Description

NUMA node-specific Object Attributes.

#### 23.12.2 Field Documentation

23.12.2.1 hwloc\_uint64\_t hwloc\_obj\_attr\_u::hwloc\_numanode\_attr\_s::local\_memory

Local memory (in bytes)

```
23.12.2.2 struct hwloc_obj_attr_u::hwloc_numanode_attr_s::hwloc_memory_-
page_type_s * hwloc_obj_attr_u::hwloc_numanode_attr_s::page_types
```

23.12.2.3 unsigned hwloc\_obj\_attr\_u::hwloc\_numanode\_attr\_s::page\_types\_len

Size of array page\_types.

The documentation for this struct was generated from the following file:

· hwloc.h

# 23.13 hwloc\_obj Struct Reference

#include <hwloc.h>

#### **Data Fields**

- hwloc\_obj\_type\_t type
- char \* subtype
- unsigned os\_index
- $\bullet \ \ \text{char} * \\ \text{name}$
- hwloc\_uint64\_t total\_memory
- union hwloc\_obj\_attr\_u \* attr
- · int depth
- unsigned logical\_index
- struct hwloc obj \* next cousin

- struct hwloc\_obj \* prev\_cousin
- struct hwloc\_obj \* parent
- unsigned sibling\_rank
- struct hwloc\_obj \* next\_sibling
- struct hwloc\_obj \* prev\_sibling
- int symmetric subtree
- hwloc\_cpuset\_t cpuset
- hwloc\_cpuset\_t complete\_cpuset
- · hwloc nodeset t nodeset
- hwloc\_nodeset\_t complete\_nodeset
- struct hwloc info s \* infos
- unsigned infos\_count
- void \* userdata
- hwloc uint64 t gp index

# List and array of normal children below this object (except Memory, I/O and Misc children).

- unsigned arity
- struct hwloc\_obj \*\* children
- struct hwloc obj \* first child
- struct hwloc\_obj \* last\_child

#### List of Memory children below this object.

- unsigned memory\_arity
- struct hwloc\_obj \* memory\_first\_child

#### List of I/O children below this object.

- · unsigned io arity
- struct hwloc\_obj \* io\_first\_child

#### List of Misc children below this object.

- unsigned misc\_arity
- struct hwloc\_obj \* misc\_first\_child

#### 23.13.1 Detailed Description

Structure of a topology object.

Applications must not modify any field except hwloc\_obj.userdata.

#### 23.13.2 Field Documentation

#### 23.13.2.1 unsigned hwloc\_obj::arity

Number of normal children. Memory, Misc and I/O children are not listed here but rather in their dedicated children list.

23.13.2.2 union hwloc obj attr u\* hwloc obj::attr

Object type-specific Attributes, may be  $\mathtt{NULL}$  if no attribute value was found.

23.13.2.3 struct hwloc\_obj\*\* hwloc\_obj::children

Normal children, children[0 .. arity -1].

23.13.2.4 hwloc\_cpuset\_t hwloc\_obj::complete\_cpuset

The complete CPU set of logical processors of this object,.

This may include not only the same as the cpuset field, but also some CPUs for which topology information is unknown or incomplete, some offlines CPUs, and the CPUs that are ignored when the HWLOC\_TOPOLOGY\_FLAG\_INCLUDE\_DISALLOWED flag is not set. Thus no corresponding PU object may be found in the topology, because the precise position is undefined. It is however known that it would be somewhere under this object.

Note

Its value must not be changed, hwloc bitmap dup() must be used instead.

23.13.2.5 hwloc nodeset thwloc obj::complete nodeset

The complete NUMA node set of this object,.

This may include not only the same as the nodeset field, but also some NUMA nodes for which topology information is unknown or incomplete, some offlines nodes, and the nodes that are ignored when the HWLOC\_TOPOLOGY\_FLAG\_INCLUDE\_DISALLOWED flag is not set. Thus no corresponding NUMA node object may be found in the topology, because the precise position is undefined. It is however known that it would be somewhere under this object.

If there are no NUMA nodes in the machine, all the memory is close to this object, so only the first bit is set in <code>complete\_nodeset</code>.

Note

Its value must not be changed, hwloc bitmap dup() must be used instead.

23.13.2.6 hwloc\_cpuset\_t hwloc\_obj::cpuset

CPUs covered by this object.

This is the set of CPUs for which there are PU objects in the topology under this object, i.e. which are known to be physically contained in this object and known how (the children path between this object and the PU objects).

If the HWLOC\_TOPOLOGY\_FLAG\_INCLUDE\_DISALLOWED configuration flag is set, some of these CPUs may not be allowed for binding, see hwloc\_topology\_get\_allowed\_cpuset().

Note

All objects have non-NULL CPU and node sets except Misc and I/O objects. Its value must not be changed, <a href="https://hww.nust.edu.nust

23.13.2.7 int hwloc obj::depth

Vertical index in the hierarchy.

For normal objects, this is the depth of the horizontal level that contains this object and its cousins of the same type. If the topology is symmetric, this is equal to the parent depth plus one, and also equal to the number of parent/child links from the root object to here.

For special objects (NUMA nodes, I/O and Misc) that are not in the main tree, this is a special negative value that corresponds to their dedicated level, see <a href="https://hww.nube.com/hwloc\_get\_type\_depth">hwloc\_get\_type\_depth</a>. Those special values can be passed to hwloc functions such <a href="https://hwloc.get\_nbobjs\_by\_depth">hwloc\_get\_nbobjs\_by\_depth</a>() as usual.

23.13.2.8 struct hwloc\_obj\* hwloc\_obj::first\_child

First normal child.

23.13.2.9 hwloc\_uint64\_t hwloc\_obj::gp\_index

Global persistent index. Generated by hwloc, unique across the topology (contrary to os\_index) and persistent across topology changes (contrary to logical\_index). Mostly used internally, but could also be used by application to identify objects.

23.13.2.10 struct hwloc\_info\_s\* hwloc\_obj::infos

Array of stringified info type=name.

23.13.2.11 unsigned hwloc obj::infos count

Size of infos array.

23.13.2.12 unsigned hwloc\_obj::io\_arity

Number of I/O children. These children are listed in io\_first\_child.

23.13.2.13 struct hwloc obj\* hwloc obj::io first child

First I/O child. Bridges, PCI and OS devices are listed here (io\_arity and io\_first\_child) instead of in the normal children list. See also hwloc\_obj\_type\_is\_io().

23.13.2.14 struct hwloc\_obj\* hwloc\_obj::last\_child

Last normal child.

23.13.2.15 unsigned hwloc\_obj::logical\_index

Horizontal index in the whole list of similar objects, hence guaranteed unique across the entire machine. Could be a "cousin\_rank" since it's the rank within the "cousin" list below Note that this index may change when restricting the topology or when inserting a group.

23.13.2.16 unsigned hwloc obj::memory arity

Number of Memory children. These children are listed in memory\_first\_child.

23.13.2.17 struct hwloc\_obj\* hwloc\_obj::memory\_first\_child

First Memory child. NUMA nodes and Memory-side caches are listed here (memory\_-arity and memory\_first\_child) instead of in the normal children list. See also hwloc\_obj\_type\_is\_memory().

A memory hierarchy starts from a normal CPU-side object (e.g. Package) and ends with NUMA nodes as leaves. There might exist some memory-side caches between them in the middle of the memory subtree.

23.13.2.18 unsigned hwloc\_obj::misc\_arity

Number of Misc children. These children are listed in misc\_first\_child.

23.13.2.19 struct hwloc\_obj\* hwloc\_obj::misc\_first\_child

First Misc child. Misc objects are listed here (misc\_arity and misc\_first\_-child) instead of in the normal children list.

23.13.2.20 char\* hwloc\_obj::name

Object-specific name if any. Mostly used for identifying OS devices and Misc objects where a name string is more useful than numerical indexes.

23.13.2.21 struct hwloc\_obj\* hwloc\_obj::next\_cousin

Next object of same type and depth.

23.13.2.22 struct hwloc\_obj\* hwloc\_obj::next\_sibling

Next object below the same parent (inside the same list of children).

23.13.2.23 hwloc\_nodeset\_t hwloc\_obj::nodeset

NUMA nodes covered by this object or containing this object.

This is the set of NUMA nodes for which there are NUMA node objects in the topology under or above this object, i.e. which are known to be physically contained in this object or containing it and known how (the children path between this object and the NUMA node objects).

In the end, these nodes are those that are close to the current object.

If the HWLOC\_TOPOLOGY\_FLAG\_INCLUDE\_DISALLOWED configuration flag is set, some of these nodes may not be allowed for allocation, see hwloc\_topology\_get\_allowed\_nodeset().

If there are no NUMA nodes in the machine, all the memory is close to this object, so only the first bit may be set in nodeset.

Note

All objects have non-NULL CPU and node sets except Misc and I/O objects. Its value must not be changed, <a href="https://hwloc\_bitmap\_dup(">hwloc\_bitmap\_dup()</a>) must be used instead.

23.13.2.24 unsigned hwloc\_obj::os\_index

OS-provided physical index number. It is not guaranteed unique across the entire machine, except for PUs and NUMA nodes. Set to HWLOC\_UNKNOWN\_INDEX if unknown or irrelevant for this object.

23.13.2.25 struct hwloc\_obj\* hwloc\_obj::parent

Parent, NULL if root (Machine object)

23.13.2.26 struct hwloc\_obj\* hwloc\_obj::prev\_cousin

Previous object of same type and depth.

23.13.2.27 struct hwloc obj\* hwloc obj::prev sibling

Previous object below the same parent (inside the same list of children).

23.13.2.28 unsigned hwloc\_obj::sibling\_rank

Index in parent's children[] array. Or the index in parent's Memory, I/O or Misc children list.

23.13.2.29 char\* hwloc\_obj::subtype

Subtype string to better describe the type field.

23.13.2.30 int hwloc obj::symmetric subtree

Set if the subtree of normal objects below this object is symmetric, which means all normal children and their children have identical subtrees.

Memory, I/O and Misc children are ignored.

If set in the topology root object, Istopo may export the topology as a synthetic string.

23.13.2.31 hwloc\_uint64\_t hwloc\_obj::total\_memory

Total memory (in bytes) in NUMA nodes below this object.

23.13.2.32 hwloc\_obj\_type\_t hwloc\_obj::type

Type of object.

23.13.2.33 void\* hwloc\_obj::userdata

Application-given private data pointer, initialized to NULL, use it as you wish. See hwloc\_topology\_set\_userdata\_export\_callback() in hwloc/export.h if you wish to export this field to XML.

The documentation for this struct was generated from the following file:

· hwloc.h

# 23.14 hwloc\_obj\_attr\_u Union Reference

#include <hwloc.h>

#### **Data Structures**

struct hwloc\_bridge\_attr\_s

Bridge specific Object Attribues.

```
• struct hwloc_cache_attr_s
```

Cache-specific Object Attributes.

• struct hwloc\_group\_attr\_s

Group-specific Object Attributes.

· struct hwloc numanode attr s

NUMA node-specific Object Attributes.

struct hwloc\_osdev\_attr\_s

OS Device specific Object Attributes.

• struct hwloc\_pcidev\_attr\_s

PCI Device specific Object Attributes.

#### **Data Fields**

- struct hwloc\_obj\_attr\_u::hwloc\_numanode\_attr\_s numanode
- struct hwloc obj attr u::hwloc cache attr s cache
- struct hwloc obj attr u::hwloc group attr s group
- struct hwloc\_obj\_attr\_u::hwloc\_pcidev\_attr\_s pcidev
- struct hwloc\_obj\_attr\_u::hwloc\_bridge\_attr\_s bridge
- struct hwloc\_obj\_attr\_u::hwloc\_osdev\_attr\_s osdev

#### 23.14.1 Detailed Description

Object type-specific Attributes.

#### 23.14.2 Field Documentation

- 23.14.2.1 struct hwloc\_obj\_attr\_u::hwloc\_bridge\_attr\_s hwloc\_obj\_attr\_u::bridge
- 23.14.2.2 struct hwloc obj attr u::hwloc cache attr s hwloc obj attr u::cache
- 23.14.2.3 struct hwloc\_obj\_attr\_u::hwloc\_group\_attr\_s hwloc\_obj\_attr\_u::group
- 23.14.2.4 struct hwloc\_obj\_attr\_u::hwloc\_numanode\_attr\_s hwloc\_obj\_attr\_u::numanode
- 23.14.2.5 struct hwloc\_obj\_attr\_u::hwloc\_osdev\_attr\_s hwloc\_obj\_attr\_u::osdev
- 23.14.2.6 struct hwloc\_obj\_attr\_u::hwloc\_pcidev\_attr\_s hwloc\_obj\_attr\_u::pcidev

The documentation for this union was generated from the following file:

· hwloc.h

# 23.15 hwloc\_obj\_attr\_u::hwloc\_osdev\_attr\_s Struct Reference

#include <hwloc.h>

#### **Data Fields**

hwloc\_obj\_osdev\_type\_t type

#### 23.15.1 Detailed Description

OS Device specific Object Attributes.

#### 23.15.2 Field Documentation

23.15.2.1 hwloc\_obj\_osdev\_type\_t hwloc\_obj\_attr\_u::hwloc\_osdev\_attr\_s::type

The documentation for this struct was generated from the following file:

· hwloc.h

# 23.16 hwloc\_obj\_attr\_u::hwloc\_pcidev\_attr\_s Struct Reference

#include <hwloc.h>

#### **Data Fields**

- unsigned short domain
- unsigned char bus
- · unsigned char dev
- · unsigned char func
- · unsigned short class\_id
- · unsigned short vendor id
- unsigned short device\_id
- unsigned short subvendor\_id
- unsigned short subdevice\_id
- unsigned char revision
- float linkspeed

#### 23.16.1 Detailed Description

PCI Device specific Object Attributes.

# 23.16.2.1 unsigned char hwloc\_obj\_attr\_u::hwloc\_pcidev\_attr\_s::bus 23.16.2.2 unsigned short hwloc\_obj\_attr\_u::hwloc\_pcidev\_attr\_s::class\_id 23.16.2.3 unsigned char hwloc\_obj\_attr\_u::hwloc\_pcidev\_attr\_s::dev 23.16.2.4 unsigned short hwloc\_obj\_attr\_u::hwloc\_pcidev\_attr\_s::device\_id 23.16.2.5 unsigned short hwloc\_obj\_attr\_u::hwloc\_pcidev\_attr\_s::domain 23.16.2.6 unsigned char hwloc\_obj\_attr\_u::hwloc\_pcidev\_attr\_s::func 23.16.2.7 float hwloc\_obj\_attr\_u::hwloc\_pcidev\_attr\_s::linkspeed 23.16.2.8 unsigned char hwloc\_obj\_attr\_u::hwloc\_pcidev\_attr\_s::revision 23.16.2.9 unsigned short hwloc\_obj\_attr\_u::hwloc\_pcidev\_attr\_s::subdevice\_id 23.16.2.10 unsigned short hwloc\_obj\_attr\_u::hwloc\_pcidev\_attr\_s::subvendor\_id 23.16.2.11 unsigned short hwloc\_obj\_attr\_u::hwloc\_pcidev\_attr\_s::vendor\_id 23.16.2.11 unsigned short hwloc\_obj\_attr\_u::hwloc\_pcidev\_attr\_s::vendor\_id

· hwloc.h

#### 23.17 hwloc\_topology\_cpubind\_support Struct Reference

#include <hwloc.h>

#### **Data Fields**

- · unsigned char set\_thisproc\_cpubind
- unsigned char get\_thisproc\_cpubind
- · unsigned char set proc cpubind
- unsigned char get\_proc\_cpubind
- unsigned char set\_thisthread\_cpubind
- unsigned char get\_thisthread\_cpubind
- · unsigned char set thread cpubind
- · unsigned char get thread cpubind
- unsigned char get\_thisproc\_last\_cpu\_location
- unsigned char get\_proc\_last\_cpu\_location
- · unsigned char get thisthread last cpu location

#### 23.17.1 Detailed Description

Flags describing actual PU binding support for this topology.

A flag may be set even if the feature isn't supported in all cases (e.g. binding to random sets of non-contiguous objects).

#### 23.17.2 Field Documentation

23.17.2.1 unsigned char hwloc\_topology\_cpubind\_support::get\_proc\_cpubind

Getting the binding of a whole given process is supported.

23.17.2.2 unsigned char hwloc\_topology\_cpubind\_support::get\_proc\_last\_cpu\_location

Getting the last processors where a whole process ran is supported

23.17.2.3 unsigned char hwloc\_topology\_cpubind\_support::get\_thisproc\_cpubind

Getting the binding of the whole current process is supported.

23.17.2.4 unsigned char hwloc\_topology\_cpubind\_support::get\_thisproc\_last\_cpulocation

Getting the last processors where the whole current process ran is supported

23.17.2.5 unsigned char hwloc\_topology\_cpubind\_support::get\_thisthread\_cpubind

Getting the binding of the current thread only is supported.

23.17.2.6 unsigned char hwloc\_topology\_cpubind\_support::get\_thisthread\_last\_cpu\_location

Getting the last processors where the current thread ran is supported

23.17.2.7 unsigned char hwloc\_topology\_cpubind\_support::get\_thread\_cpubind

Getting the binding of a given thread only is supported.

23.17.2.8 unsigned char hwloc\_topology\_cpubind\_support::set\_proc\_cpubind

Binding a whole given process is supported.

#### 23.18 hwloc\_topology\_diff\_u::hwloc\_topology\_diff\_generic\_s Struct Referen261

23.17.2.9 unsigned char hwloc\_topology\_cpubind\_support::set\_thisproc\_cpubind

Binding the whole current process is supported.

23.17.2.10 unsigned char hwloc\_topology\_cpubind\_support::set\_thisthread\_cpubind

Binding the current thread only is supported.

23.17.2.11 unsigned char hwloc\_topology\_cpubind\_support::set\_thread\_cpubind

Binding a given thread only is supported.

The documentation for this struct was generated from the following file:

· hwloc.h

## 23.18 hwloc\_topology\_diff\_u::hwloc\_topology\_diff\_generic\_s Struct Reference

#include <diff.h>

#### **Data Fields**

- hwloc\_topology\_diff\_type\_t type
- union hwloc topology diff u \* next

#### 23.18.1 Field Documentation

- 23.18.1.1 union hwloc\_topology\_diff\_u\* hwloc\_topology\_diff\_u::hwloc\_topology\_diff\_generic\_s::next
- 23.18.1.2 hwloc\_topology\_diff\_type\_t hwloc\_topology\_diff\_u::hwloc\_topology\_diff\_generic\_s::type

The documentation for this struct was generated from the following file:

· diff.h

# 23.19 hwloc\_topology\_diff\_obj\_attr\_u::hwloc\_topology\_diff\_obj\_attr\_generic\_s Struct Reference

#include <diff.h>

#### **Data Fields**

hwloc\_topology\_diff\_obj\_attr\_type\_t type

#### 23.19.1 Field Documentation

23.19.1.1 hwloc\_topology\_diff\_obj\_attr\_type\_t hwloc\_topology\_diff\_obj\_attr\_u::hwloc\_topology\_diff\_obj\_attr\_generic\_s::type

The documentation for this struct was generated from the following file:

· diff.h

## 23.20 hwloc\_topology\_diff\_u::hwloc\_topology\_diff\_obj\_attr\_s Struct Reference

#include <diff.h>

#### **Data Fields**

- hwloc\_topology\_diff\_type\_t type
- union hwloc\_topology\_diff\_u \* next
- int obj\_depth
- unsigned obj\_index
- union hwloc\_topology\_diff\_obj\_attr\_u diff

#### 23.20.1 Field Documentation

- 23.20.1.1 union hwloc\_topology\_diff\_obj\_attr\_u hwloc\_topology\_diff\_u::hwloc\_topology\_diff\_obj\_attr\_s::diff
- 23.20.1.2 union hwloc\_topology\_diff\_u\* hwloc\_topology\_diff\_u::hwloc\_topology\_diff\_obj\_attr\_s::next
- 23.20.1.3 int hwloc\_topology\_diff\_u::hwloc\_topology\_diff\_obj\_attr\_s::obj\_depth
- 23.20.1.4 unsigned hwloc\_topology\_diff\_u::hwloc\_topology\_diff\_obj\_attr\_s::obj\_index
- 23.20.1.5 hwloc\_topology\_diff\_type\_t hwloc\_topology\_diff\_u::hwloc\_topology\_diff\_obj\_attr\_s::type

The documentation for this struct was generated from the following file:

• diff.h

# 23.21 hwloc\_topology\_diff\_obj\_attr\_u::hwloc\_topology\_diff\_obj\_attr\_string\_s Struct Reference

#include <diff.h>

#### **Data Fields**

- hwloc\_topology\_diff\_obj\_attr\_type\_t type
- char \* name
- char \* oldvalue
- char \* newvalue

### 23.21.1 Detailed Description

String attribute modification with an optional name.

#### 23.21.2 Field Documentation

- 23.21.2.1 char\* hwloc\_topology\_diff\_obj\_attr\_u::hwloc\_topology\_diff\_obj\_attr\_string\_s::name
- 23.21.2.2 char\* hwloc\_topology\_diff\_obj\_attr\_u::hwloc\_topology\_diff\_obj\_attr\_-string\_s::newvalue
- 23.21.2.3 char\* hwloc\_topology\_diff\_obj\_attr\_u::hwloc\_topology\_diff\_obj\_attr\_- string\_s::oldvalue
- 23.21.2.4 hwloc\_topology\_diff\_obj\_attr\_type\_t hwloc\_topology\_diff\_obj\_attr\_u::hwloc\_topology\_diff\_obj\_attr\_string\_s::type

The documentation for this struct was generated from the following file:

• diff.h

### 23.22 hwloc\_topology\_diff\_obj\_attr\_u Union Reference

#include <diff.h>

### **Data Structures**

- struct hwloc\_topology\_diff\_obj\_attr\_generic\_s
- struct hwloc\_topology\_diff\_obj\_attr\_string\_s

String attribute modification with an optional name.

struct hwloc\_topology\_diff\_obj\_attr\_uint64\_s

Integer attribute modification with an optional index.

#### **Data Fields**

- struct hwloc\_topology\_diff\_obj\_attr\_u::hwloc\_topology\_diff\_obj\_attr\_generic\_s generic
- struct hwloc\_topology\_diff\_obj\_attr\_u::hwloc\_topology\_diff\_obj\_attr\_uint64\_s uint64
- struct hwloc\_topology\_diff\_obj\_attr\_u::hwloc\_topology\_diff\_obj\_attr\_string\_s
   string

#### 23.22.1 Detailed Description

One object attribute difference.

#### 23.22.2 Field Documentation

- 23.22.2.1 struct hwloc\_topology\_diff\_obj\_attr\_u::hwloc\_topology\_diff\_obj\_attr\_- generic\_s hwloc\_topology\_diff\_obj\_attr\_u::generic
- 23.22.2.2 struct hwloc\_topology\_diff\_obj\_attr\_u::hwloc\_topology\_diff\_obj\_attr\_string\_s hwloc\_topology\_diff\_obj\_attr\_u::string
- 23.22.2.3 struct hwloc\_topology\_diff\_obj\_attr\_u::hwloc\_topology\_diff\_obj\_attr\_u::uint64\_s hwloc\_topology\_diff\_obj\_attr\_u::uint64

The documentation for this union was generated from the following file:

• diff.h

## 23.23 hwloc\_topology\_diff\_obj\_attr\_u::hwloc\_topology\_diff\_obj\_attr\_uint64 s Struct Reference

#include <diff.h>

#### **Data Fields**

- hwloc\_topology\_diff\_obj\_attr\_type\_t type
- hwloc\_uint64\_t index
- hwloc\_uint64\_t oldvalue
- hwloc\_uint64\_t newvalue

#### 23.23.1 Detailed Description

Integer attribute modification with an optional index.

#### 23.23.2 Field Documentation

- 23.23.2.1 hwloc\_uint64\_t hwloc\_topology\_diff\_obj\_attr\_u::hwloc\_topology\_diff\_obj\_attr\_uint64\_s::index
- 23.23.2.2 hwloc\_uint64\_t hwloc\_topology\_diff\_obj\_attr\_u::hwloc\_topology\_diff\_obj\_attr\_uint64\_s::newvalue
- 23.23.2.3 hwloc\_uint64\_t hwloc\_topology\_diff\_obj\_attr\_u::hwloc\_topology\_diff\_obj\_attr\_uint64\_s::oldvalue
- 23.23.2.4 hwloc\_topology\_diff\_obj\_attr\_type\_t hwloc\_topology\_diff\_obj\_attr\_u-::hwloc\_topology\_diff\_obj\_attr\_uint64\_s::type

The documentation for this struct was generated from the following file:

· diff.h

## 23.24 hwloc\_topology\_diff\_u::hwloc\_topology\_diff\_too\_complex\_s - Struct Reference

#include <diff.h>

#### **Data Fields**

- hwloc\_topology\_diff\_type\_t type
- union hwloc\_topology\_diff\_u \* next
- · int obj\_depth
- unsigned obj\_index

#### 23.24.1 Field Documentation

- 23.24.1.1 union hwloc\_topology\_diff\_u\* hwloc\_topology\_diff\_u::hwloc\_topology\_diff\_too\_complex\_s::next
- 23.24.1.2 int hwloc\_topology\_diff\_u::hwloc\_topology\_diff\_too\_complex\_s::obj\_-depth
- 23.24.1.3 unsigned hwloc\_topology\_diff\_u::hwloc\_topology\_diff\_too\_complex\_s::obj\_index

23.24.1.4 hwloc\_topology\_diff\_type\_t hwloc\_topology\_diff\_u::hwloc\_topology\_diff\_too\_complex\_s::type

The documentation for this struct was generated from the following file:

· diff.h

### 23.25 hwloc\_topology\_diff\_u Union Reference

#include <diff.h>

#### **Data Structures**

- struct hwloc\_topology\_diff\_generic\_s
- struct hwloc\_topology\_diff\_obj\_attr\_s
- struct hwloc\_topology\_diff\_too\_complex\_s

#### **Data Fields**

- struct hwloc\_topology\_diff\_u::hwloc\_topology\_diff\_generic\_s generic
- · struct hwloc topology diff u::hwloc topology diff obj attr s obj attr
- struct hwloc\_topology\_diff\_u::hwloc\_topology\_diff\_too\_complex\_s too\_complex

#### 23.25.1 Detailed Description

One element of a difference list between two topologies.

#### 23.25.2 Field Documentation

- 23.25.2.1 struct hwloc\_topology\_diff\_u::hwloc\_topology\_diff\_generic\_s hwloc\_topology\_diff\_u::generic
- 23.25.2.2 struct hwloc\_topology\_diff\_u::hwloc\_topology\_diff\_obj\_attr\_s hwloc\_topology\_diff\_u::obj\_attr
- 23.25.2.3 struct hwloc\_topology\_diff\_u::hwloc\_topology\_diff\_too\_complex\_s hwloc\_topology\_diff\_u::too\_complex

The documentation for this union was generated from the following file:

• diff.h

### 23.26 hwloc\_topology\_discovery\_support Struct Reference

#include <hwloc.h>

#### **Data Fields**

- unsigned char pu
- · unsigned char numa
- unsigned char numa\_memory
- unsigned char disallowed pu
- · unsigned char disallowed numa

#### 23.26.1 Detailed Description

Flags describing actual discovery support for this topology.

#### 23.26.2 Field Documentation

23.26.2.1 unsigned char hwloc topology discovery support::disallowed numa

Detecting and identifying NUMA nodes that are not available to the current process is supported.

23.26.2.2 unsigned char hwloc\_topology\_discovery\_support::disallowed\_pu

Detecting and identifying PU objects that are not available to the current process is supported.

23.26.2.3 unsigned char hwloc\_topology\_discovery\_support::numa

Detecting the number of NUMA nodes is supported.

23.26.2.4 unsigned char hwloc\_topology\_discovery\_support::numa\_memory

Detecting the amount of memory in NUMA nodes is supported.

23.26.2.5 unsigned char hwloc\_topology\_discovery\_support::pu

Detecting the number of PU objects is supported.

The documentation for this struct was generated from the following file:

· hwloc.h

## 23.27 hwloc\_topology\_membind\_support Struct Reference

#include <hwloc.h>

#### **Data Fields**

- · unsigned char set\_thisproc\_membind
- unsigned char get\_thisproc\_membind
- unsigned char set\_proc\_membind
- unsigned char get\_proc\_membind
- unsigned char set\_thisthread\_membind
- · unsigned char get thisthread membind
- · unsigned char set\_area\_membind
- unsigned char get\_area\_membind
- · unsigned char alloc membind
- · unsigned char firsttouch\_membind
- unsigned char bind membind
- · unsigned char interleave\_membind
- · unsigned char nexttouch membind
- · unsigned char migrate membind
- unsigned char get\_area\_memlocation

#### 23.27.1 Detailed Description

Flags describing actual memory binding support for this topology.

A flag may be set even if the feature isn't supported in all cases (e.g. binding to random sets of non-contiguous objects).

#### 23.27.2 Field Documentation

23.27.2.1 unsigned char hwloc\_topology\_membind\_support::alloc\_membind

Allocating a bound memory area is supported.

23.27.2.2 unsigned char hwloc\_topology\_membind\_support::bind\_membind

Bind policy is supported.

23.27.2.3 unsigned char hwloc\_topology\_membind\_support::firsttouch\_membind

First-touch policy is supported.

- 23.27.2.4 unsigned char hwloc\_topology\_membind\_support::get\_area\_membind

  Getting the binding of a given memory area is supported.
- 23.27.2.5 unsigned char hwloc\_topology\_membind\_support::get\_area\_memlocation

Getting the last NUMA nodes where a memory area was allocated is supported

- 23.27.2.6 unsigned char hwloc\_topology\_membind\_support::get\_proc\_membind

  Getting the binding of a whole given process is supported.
- 23.27.2.7 unsigned char hwloc\_topology\_membind\_support::get\_thisproc\_membind

Getting the binding of the whole current process is supported.

23.27.2.8 unsigned char hwloc\_topology\_membind\_support::get\_thisthread\_membind

Getting the binding of the current thread only is supported.

- 23.27.2.9 unsigned char hwloc\_topology\_membind\_support::interleave\_membind Interleave policy is supported.
- 23.27.2.10 unsigned char hwloc\_topology\_membind\_support::migrate\_membind

  Migration flags is supported.
- 23.27.2.11 unsigned char hwloc\_topology\_membind\_support::nexttouch\_membind

  Next-touch migration policy is supported.
- 23.27.2.12 unsigned char hwloc\_topology\_membind\_support::set\_area\_membind

  Binding a given memory area is supported.
- 23.27.2.13 unsigned char hwloc\_topology\_membind\_support::set\_proc\_membind

  Binding a whole given process is supported.

23.27.2.14 unsigned char hwloc\_topology\_membind\_support::set\_thisproc\_membind

Binding the whole current process is supported.

23.27.2.15 unsigned char hwloc\_topology\_membind\_support::set\_thisthread\_membind

Binding the current thread only is supported.

The documentation for this struct was generated from the following file:

· hwloc.h

## 23.28 hwloc\_topology\_support Struct Reference

#include <hwloc.h>

#### **Data Fields**

- struct hwloc topology discovery support \* discovery
- struct hwloc\_topology\_cpubind\_support \* cpubind
- struct hwloc\_topology\_membind\_support \* membind

#### 23.28.1 Detailed Description

Set of flags describing actual support for this topology.

This is retrieved with <a href="https://hww.nct.no.com/hwloc\_topology\_get\_support(">hwloc\_topology\_get\_support()</a> and will be valid until the topology object is destroyed. Note: the values are correct only after discovery.

### 23.28.2 Field Documentation

- 23.28.2.1 struct hwloc\_topology\_cpubind\_support\*
  hwloc\_topology\_support::cpubind
- 23.28.2.2 struct hwloc\_topology\_discovery\_support\* hwloc\_topology\_support::discovery
- 23.28.2.3 struct hwloc\_topology\_membind\_support\* hwloc\_topology\_support::membind

The documentation for this struct was generated from the following file:

· hwloc.h

## Index

Add or remove distances between objects	Exporting Topologies to Synthetic
HWLOC_DISTANCES_ADD_FLAG-	HWLOC_TOPOLOGY_EXPORT_S-
_GROUP, 194	YNTHETIC_FLAG_IGNORE
HWLOC_DISTANCES_ADD_FLAG-	MEMORY, 188
_GROUP_INACCURATE, 194	HWLOC_TOPOLOGY_EXPORT_S-
CPU binding	YNTHETIC_FLAG_NO_ATTR-
HWLOC_CPUBIND_NOMEMBIND,	S, 188
121	HWLOC_TOPOLOGY_EXPORT_S-
HWLOC_CPUBIND_PROCESS, 120	YNTHETIC_FLAG_NO_EXTE-
HWLOC_CPUBIND_STRICT, 120	NDED_TYPES, 188
HWLOC_CPUBIND_THREAD, 120	HWLOC_TOPOLOGY_EXPORT_S-
Changing the Source of Topology Discov-	YNTHETIC_FLAG_V1, 188
ery	Exporting Topologies to XML
HWLOC_TOPOLOGY_COMPONE-	HWLOC_TOPOLOGY_EXPORT_X-
NTS_FLAG_BLACKLIST, 133	ML_FLAG_V1, 184
Components and Plugins: Discovery	HWLOC_ALLOW_FLAG_ALL
backends	Modifying a loaded Topology, 143
HWLOC_DISC_PHASE_ANNOTAT-	HWLOC_ALLOW_FLAG_CUSTOM
E, 225	Modifying a loaded Topology, 143
HWLOC_DISC_PHASE_CPU, 225	HWLOC_ALLOW_FLAG_LOCAL_REST-
HWLOC_DISC_PHASE_GLOBAL,	RICTIONS
224	Modifying a loaded Topology, 143
HWLOC_DISC_PHASE_IO, 225	HWLOC_COMPONENT_TYPE_DISC
HWLOC_DISC_PHASE_MEMORY,	Components and Plugins: Generic
225	components, 226
HWLOC_DISC_PHASE_MISC, 225	HWLOC_COMPONENT_TYPE_XML
HWLOC_DISC_PHASE_PCI, 225	Components and Plugins: Generic
HWLOC_DISC_PHASE_TWEAK, 225	components, 226
HWLOC DISC STATUS FLAG G-	HWLOC_CPUBIND_NOMEMBIND
OT_ALLOWED_RESOURCES,	CPU binding, 121
225	HWLOC CPUBIND PROCESS
Components and Plugins: Generic com-	CPU binding, 120
ponents	HWLOC CPUBIND STRICT
HWLOC COMPONENT TYPE DI-	CPU binding, 120
SC, 226	HWLOC CPUBIND THREAD
HWLOC COMPONENT TYPE XM-	CPU binding, 120
L, 226	HWLOC_DISC_PHASE_ANNOTATE
Distributing items over a topology	Components and Plugins: Discovery
HWLOC_DISTRIB_FLAG_REVER-	backends, 225
SE, 163	HWLOC DISC PHASE CPU
= , ==	

Components and Plugins: Discovery	Retrieve distances between objects,
backends, 225	191
HWLOC_DISC_PHASE_GLOBAL	HWLOC_DISTRIB_FLAG_REVERSE
Components and Plugins: Discovery	Distributing items over a topology,
backends, 224	163
HWLOC_DISC_PHASE_IO	HWLOC_MEMBIND_BIND Memory binding 127
Components and Plugins: Discovery	Memory binding, 127 HWLOC_MEMBIND_BYNODESET
backends, 225	Memory binding, 126
HWLOC_DISC_PHASE_MEMORY	HWLOC_MEMBIND_DEFAULT
Components and Plugins: Discovery	Memory binding, 127
backends, 225	HWLOC MEMBIND FIRSTTOUCH
HWLOC_DISC_PHASE_MISC	Memory binding, 127
Components and Plugins: Discovery	HWLOC_MEMBIND_INTERLEAVE
backends, 225	Memory binding, 127
HWLOC_DISC_PHASE_PCI	HWLOC_MEMBIND_MIGRATE
Components and Plugins: Discovery	Memory binding, 126
backends, 225	HWLOC_MEMBIND_MIXED
HWLOC_DISC_PHASE_TWEAK	Memory binding, 127
Components and Plugins: Discovery	HWLOC MEMBIND NEXTTOUCH
backends, 225	Memory binding, 127
HWLOC_DISC_STATUS_FLAG_GOT	HWLOC_MEMBIND_NOCPUBIND
ALLOWED_RESOURCES	Memory binding, 126
Components and Plugins: Discovery	HWLOC_MEMBIND_PROCESS
backends, 225	Memory binding, 126
HWLOC_DISTANCES_ADD_FLAG_GR-	HWLOC_MEMBIND_STRICT
OUP	Memory binding, 126
Add or remove distances between	HWLOC_MEMBIND_THREAD
objects, 194	Memory binding, 126
HWLOC_DISTANCES_ADD_FLAG_GR- OUP_INACCURATE	HWLOC_OBJ_BRIDGE
<del>-</del>	Object Types, 104
Add or remove distances between	HWLOC_OBJ_BRIDGE_HOST
objects, 194	Object Types, 102
HWLOC_DISTANCES_KIND_FROM_OS	HWLOC_OBJ_BRIDGE_PCI
Retrieve distances between objects, 190	Object Types, 102
HWLOC_DISTANCES_KIND_FROM_U-	HWLOC_OBJ_CACHE_DATA
SER	Object Types, 102
Retrieve distances between objects,	HWLOC_OBJ_CACHE_INSTRUCTION
191	Object Types, 102
HWLOC_DISTANCES_KIND_HETERO-	HWLOC_OBJ_CACHE_UNIFIED
GENEOUS_TYPES	Object Types, 102
Retrieve distances between objects,	HWLOC_OBJ_CORE
191	Object Types, 103 HWLOC OBJ DIE
HWLOC_DISTANCES_KIND_MEANS	Object Types, 104
BANDWIDTH	HWLOC OBJ GROUP
Retrieve distances between objects,	Object Types, 103
191	HWLOC_OBJ_L1CACHE
HWLOC_DISTANCES_KIND_MEANS_L-	Object Types, 103
ATENCY	HWLOC_OBJ_L1ICACHE
/(I L ( )	200_050_2110/10/12

Object Types, 103	Modifying a loaded Topology, 144
HWLOC_OBJ_L2CACHE	HWLOC_RESTRICT_FLAG_REMOVE
Object Types, 103	CPULESS
HWLOC_OBJ_L2ICACHE	Modifying a loaded Topology, 144
Object Types, 103	HWLOC_RESTRICT_FLAG_REMOVE
HWLOC_OBJ_L3CACHE	MEMLESS
Object Types, 103	Modifying a loaded Topology, 144
HWLOC_OBJ_L3ICACHE	HWLOC_TOPOLOGY_COMPONENTS
Object Types, 103	FLAG BLACKLIST
HWLOC_OBJ_L4CACHE	Changing the Source of Topology
Object Types, 103	Discovery, 133
HWLOC OBJ L5CACHE	HWLOC_TOPOLOGY_DIFF_APPLY_R-
Object Types, 103	EVERSE
HWLOC_OBJ_MACHINE	
Object Types, 103	Topology differences, 216
HWLOC_OBJ_MEMCACHE	HWLOC_TOPOLOGY_DIFF_OBJ_ATTR
Object Types, 104	Topology differences, 217
HWLOC_OBJ_MISC	HWLOC_TOPOLOGY_DIFF_OBJ_ATT-
Object Types, 104	R_INFO
HWLOC_OBJ_NUMANODE	Topology differences, 217
Object Types, 104	HWLOC_TOPOLOGY_DIFF_OBJ_ATT-
HWLOC OBJ OSDEV BLOCK	R_NAME
Object Types, 102	Topology differences, 217
HWLOC_OBJ_OSDEV_COPROC	HWLOC_TOPOLOGY_DIFF_OBJ_ATT-
Object Types, 103	R_SIZE
	Topology differences, 217
HWLOC_OBJ_OSDEV_DMA	HWLOC_TOPOLOGY_DIFF_TOO_CO-
Object Types, 103	MPLEX
HWLOC_OBJ_OSDEV_GPU	Topology differences, 217
Object Types, 102	HWLOC_TOPOLOGY_EXPORT_SYNT-
HWLOC_OBJ_OSDEV_NETWORK	HETIC_FLAG_IGNORE_MEM-
Object Types, 102	ORY
HWLOC_OBJ_OSDEV_OPENFABRICS	Exporting Topologies to Synthetic,
Object Types, 103	188
HWLOC_OBJ_OS_DEVICE	HWLOC_TOPOLOGY_EXPORT_SYNT-
Object Types, 104	
HWLOC_OBJ_PACKAGE	HETIC_FLAG_NO_ATTRS
Object Types, 103	Exporting Topologies to Synthetic,
HWLOC_OBJ_PCI_DEVICE	188
Object Types, 104	HWLOC_TOPOLOGY_EXPORT_SYNT-
HWLOC_OBJ_PU	HETIC_FLAG_NO_EXTENDE-
Object Types, 103	D_TYPES
HWLOC_OBJ_TYPE_MAX	Exporting Topologies to Synthetic,
Object Types, 105	188
HWLOC_RESTRICT_FLAG_ADAPT_IO	HWLOC_TOPOLOGY_EXPORT_SYNT-
Modifying a loaded Topology, 144	HETIC_FLAG_V1
HWLOC_RESTRICT_FLAG_ADAPT_MI-	Exporting Topologies to Synthetic,
SC	188
Modifying a loaded Topology, 144	HWLOC_TOPOLOGY_EXPORT_XML
HWLOC_RESTRICT_FLAG_BYNODES-	FLAG_V1
ET	Exporting Topologies to XML, 184
	, , , ,

HWLOC_TOPOLOGY_FLAG_INCLUDE-	HWLOC_MEMBIND_INTERLEAVE,
_DISALLOWED	127
Topology Detection Configuration	HWLOC_MEMBIND_MIGRATE, 126
and Query, 138	HWLOC_MEMBIND_MIXED, 127
HWLOC_TOPOLOGY_FLAG_IS_THISS-	HWLOC_MEMBIND_NEXTTOUCH,
YSTEM	127
Topology Detection Configuration	HWLOC_MEMBIND_NOCPUBIND,
and Query, 138	126
HWLOC_TOPOLOGY_FLAG_THISSYS-	HWLOC_MEMBIND_PROCESS,
TEM_ALLOWED_RESOURCE-	126
S	HWLOC_MEMBIND_STRICT, 126
Topology Detection Configuration	HWLOC_MEMBIND_THREAD, 126
and Query, 138	Modifying a loaded Topology
HWLOC_TYPE_DEPTH_BRIDGE	HWLOC_ALLOW_FLAG_ALL, 143
Object levels, depths and types, 111	HWLOC_ALLOW_FLAG_CUSTOM,
HWLOC_TYPE_DEPTH_MEMCACHE	143
Object levels, depths and types, 111	HWLOC_ALLOW_FLAG_LOCAL
HWLOC TYPE DEPTH MISC	RESTRICTIONS, 143
Object levels, depths and types, 111	HWLOC_RESTRICT_FLAG_ADAP-
HWLOC TYPE DEPTH MULTIPLE	T_IO, 144
Object levels, depths and types, 110	
	HWLOC_RESTRICT_FLAG_ADAP-
HWLOC_TYPE_DEPTH_NUMANODE	T_MISC, 144
Object levels, depths and types, 111	HWLOC_RESTRICT_FLAG_BYNO-
HWLOC_TYPE_DEPTH_OS_DEVICE	DESET, 144
Object levels, depths and types, 111	HWLOC_RESTRICT_FLAG_REMO-
HWLOC_TYPE_DEPTH_PCI_DEVICE	VE_CPULESS, 144
Object levels, depths and types, 111	HWLOC_RESTRICT_FLAG_REMO-
HWLOC_TYPE_DEPTH_UNKNOWN	VE_MEMLESS, 144
Object levels, depths and types, 110	NETLOC_ERROR
HWLOC_TYPE_FILTER_KEEP_ALL	Netloc API, 236
Topology Detection Configuration	NETLOC_ERROR_EMPTY
and Query, 139	Netloc API, 236
HWLOC_TYPE_FILTER_KEEP_IMPOR-	NETLOC_ERROR_EXISTS
TANT	Netloc API, 236
Topology Detection Configuration	NETLOC_ERROR_MAX
and Query, 139	Netloc API, 236
HWLOC_TYPE_FILTER_KEEP_NONE	NETLOC_ERROR_MULTIPLE
Topology Detection Configuration	Netloc API, 236
and Query, 139	NETLOC ERROR NOENT
HWLOC_TYPE_FILTER_KEEP_STRUC-	Netloc API, 236
TURE	NETLOC_ERROR_NOTDIR
Topology Detection Configuration	Netloc API, 236
and Query, 139	NETLOC ERROR NOT FOUND
Memory binding	Netloc API, 236
HWLOC_MEMBIND_BIND, 127	NETLOC ERROR NOT IMPL
HWLOC MEMBIND BYNODESET,	Netloc API, 236
126	NETLOC SUCCESS
HWLOC_MEMBIND_DEFAULT, 127	Netloc API, 236
	Netloc API, 236 Netloc API
HWLOC_MEMBIND_FIRSTTOUCH,	
127	NETLOC_ERROR, 236

NETLOC_ERROR_EMPTY, 236	HWLOC_TYPE_DEPTH_BRIDGE,
NETLOC_ERROR_EXISTS, 236	111
NETLOC_ERROR_MAX, 236	HWLOC_TYPE_DEPTH_MEMCAC-
NETLOC_ERROR_MULTIPLE, 236	HE, 111
NETLOC_ERROR_NOENT, 236	HWLOC_TYPE_DEPTH_MISC, 111
NETLOC_ERROR_NOTDIR, 236	HWLOC_TYPE_DEPTH_MULTIPL-
NETLOC_ERROR_NOT_FOUND,	E, 110
236	HWLOC_TYPE_DEPTH_NUMANO-
NETLOC_ERROR_NOT_IMPL, 236	DE, 111
NETLOC SUCCESS, 236	HWLOC_TYPE_DEPTH_OS_DEVI-
Object Types	CE, 111
HWLOC_OBJ_BRIDGE, 104	HWLOC_TYPE_DEPTH_PCI_DEVI-
HWLOC OBJ BRIDGE HOST, 102	CE, 111
HWLOC_OBJ_BRIDGE_PCI, 102	HWLOC_TYPE_DEPTH_UNKNOW-
HWLOC_OBJ_CACHE_DATA, 102	N, 110
HWLOC_OBJ_CACHE_INSTRUCT-	Retrieve distances between objects
ION, 102	HWLOC_DISTANCES_KIND_FRO-
HWLOC OBJ CACHE UNIFIED,	M_OS, 190
102	HWLOC_DISTANCES_KIND_FRO-
HWLOC_OBJ_CORE, 103	M_USER, 191
HWLOC_OBJ_DIE, 104	HWLOC_DISTANCES_KIND_HET-
HWLOC_OBJ_GROUP, 103	EROGENEOUS_TYPES, 191
HWLOC_OBJ_L1CACHE, 103	HWLOC_DISTANCES_KIND_MEA-
	NS_BANDWIDTH, 191
HWLOC_OBJ_L1ICACHE, 103	HWLOC_DISTANCES_KIND_MEA-
HWLOC_OBJ_L2CACHE, 103	NS_LATENCY, 191
HWLOC_OBJ_L2ICACHE, 103	Topology Detection Configuration and
HWLOC_OBJ_L3CACHE, 103	Query
HWLOC_OBJ_L3ICACHE, 103	HWLOC_TOPOLOGY_FLAG_INCL-
HWLOC_OBJ_L4CACHE, 103	UDE_DISALLOWED, 138
HWLOC_OBJ_L5CACHE, 103	HWLOC_TOPOLOGY_FLAG_IS_T-
HWLOC_OBJ_MACHINE, 103	HISSYSTEM, 138
HWLOC_OBJ_MEMCACHE, 104	HWLOC_TOPOLOGY_FLAG_THIS-
HWLOC_OBJ_MISC, 104	SYSTEM_ALLOWED_RESOU-
HWLOC_OBJ_NUMANODE, 104	RCES, 138
HWLOC_OBJ_OSDEV_BLOCK, 102	HWLOC_TYPE_FILTER_KEEP_AL-
HWLOC_OBJ_OSDEV_COPROC,	L, 139
103	HWLOC_TYPE_FILTER_KEEP_IM-
HWLOC_OBJ_OSDEV_DMA, 103	PORTANT, 139
HWLOC_OBJ_OSDEV_GPU, 102	HWLOC_TYPE_FILTER_KEEP_N-
HWLOC_OBJ_OSDEV_NETWORK,	ONE, 139
102	HWLOC_TYPE_FILTER_KEEP_ST-
HWLOC_OBJ_OSDEV_OPENFAB-	RUCTURE, 139
RICS, 103	Topology differences
HWLOC_OBJ_OS_DEVICE, 104	HWLOC_TOPOLOGY_DIFF_APPL-
HWLOC_OBJ_PACKAGE, 103	Y_REVERSE, 216
HWLOC_OBJ_PCI_DEVICE, 104	HWLOC_TOPOLOGY_DIFF_OBJ
HWLOC_OBJ_PU, 103	ATTR, 217
HWLOC_OBJ_TYPE_MAX, 105	HWLOC_TOPOLOGY_DIFF_OBJ
Object levels, depths and types	ATTR_INFO, 217

HWLOC_TOPOLOGY_DIFF_OBJ	hwloc_topology_set_pid, 134
ATTR_NAME, 217	hwloc_topology_set_synthetic, 134
HWLOC_TOPOLOGY_DIFF_OBJ	hwloc_topology_set_xml, 135
ATTR_SIZE, 217	hwloc_topology_set_xmlbuffer, 135
HWLOC_TOPOLOGY_DIFF_TOO	Components and Plugins: Core functions
COMPLEX, 217	to be used by components, 227
API version, 97	hwlocinsert_object_by_cpuset,
hwloc_get_api_version, 98	227
Add or remove distances between objects,	hwloc_alloc_setup_object, 227
194	hwloc_hide_errors, 228
hwloc distances add, 194	hwloc_insert_object_by_cpuset, 228
hwloc_distances_add_flag_e, 194	hwloc_insert_object_by_parent, 228
hwloc_distances_release_remove,	hwloc_obj_add_children_sets, 229
195	hwloc_plugin_check_namespace,
hwloc_distances_remove, 195	229
hwloc_distances_remove_by_depth,	<del>,</del>
195	hwloc_report_error_t, 227
hwloc_distances_remove_by_type,	hwloc_report_os_error, 229
195	hwloc_topology_reconnect, 229
CPU and node sets of entire topologies,	Components and Plugins: Discovery
165	backends, 224
hwloc_topology_get_allowed	hwloc_backend_alloc, 225
cpuset, 165	hwloc_backend_enable, 225
hwloc_topology_get_allowed	hwloc_disc_phase_e, 224
nodeset, 165	hwloc_disc_phase_t, 224
hwloc_topology_get_complete	hwloc_disc_status_flag_e, 225
cpuset, 166	Components and Plugins: Discovery com-
hwloc_topology_get_complete	ponents, 223
nodeset, 166	Components and Plugins: Filtering ob-
hwloc_topology_get_topology	jects, 231
cpuset, 166	hwloc_filter_check_keep_object, 231
hwloc_topology_get_topology	hwloc_filter_check_keep_object
nodeset, 167	type, 231
CPU binding, 119	hwloc_filter_check_osdev_subtype
hwloc_cpubind_flags_t, 120	important, 231
hwloc get cpubind, 121	hwloc_filter_check_pcidev_subtype-
hwloc_get_last_cpu_location, 121	_important, 231
hwloc_get_proc_cpubind, 121	Components and Plugins: Generic com-
hwloc_get_proc_last_cpu_location,	ponents, 226
122	hwloc_component_type_e, 226
hwloc_get_thread_cpubind, 122	hwloc_component_type_t, 226
hwloc_set_cpubind, 122	Components and Plugins: finding PCI ob-
hwloc_set_proc_cpubind, 122	jects during other discoveries,
hwloc_set_thread_cpubind, 123	235
Changing the Source of Topology Discov-	hwloc_pci_find_parent_by_busid,
ery, 133	235
hwloc_topology_components_flag	Components and Plugins: helpers for PCI
e, 133	discovery, 233
hwloc_topology_set_components,	hwloc_pcidisc_check_bridge_type,
133	233

hwloc_pcidisc_find_bridge_buses, 233	hwloc_get_non_io_ancestor_obj, 170
hwloc_pcidisc_find_cap, 233	hwloc_get_pcidev_by_busid, 170
hwloc_pcidisc_find_linkspeed, 233	hwloc_get_pcidev_by_busidstring,
hwloc_pcidisc_tree_attach, 234	170
hwloc_pcidisc_tree_insert_by_busid,	Finding Objects covering at least CPU set 152
Consulting and Adding Key-Value Info Attributes, 118	hwloc_get_child_covering_cpuset, 152
hwloc_obj_add_info, 118	hwloc_get_next_obj_covering
hwloc_obj_get_info_by_name, 118	cpuset_by_depth, 152
Converting between CPU sets and node	hwloc_get_next_obj_covering
sets, 168	cpuset_by_type, 152
hwloc_cpuset_from_nodeset, 168	hwloc_get_obj_covering_cpuset, 153
hwloc_cpuset_to_nodeset, 168	Finding Objects inside a CPU set, 148
Converting between Object Types and At-	hwloc_get_first_largest_obj_inside
tributes, and Strings, 115	cpuset, 148
hwloc_obj_attr_snprintf, 115	hwloc_get_largest_objs_inside
hwloc_obj_type_snprintf, 115	cpuset, 148
hwloc_obj_type_string, 116	hwloc_get_nbobjs_inside_cpuset
hwloc_type_sscanf, 116	by_depth, 148
hwloc_type_sscanf_as_depth, 116	hwloc_get_nbobjs_inside_cpuset
Distributing items over a topology, 163	by_type, 149
hwloc_distrib, 163	hwloc_get_next_obj_inside_cpuset
hwloc_distrib_flags_e, 163	by_depth, 149
Exporting Topologies to Synthetic, 188	hwloc_get_next_obj_inside_cpuset
hwloc_topology_export_synthetic,	by_type, 149
188	hwloc_get_obj_index_inside_cpuset,
hwloc_topology_export_synthetic	150
flags_e, 188	hwloc_get_obj_inside_cpuset_by
Exporting Topologies to XML, 184	depth, 150
hwloc_export_obj_userdata, 184	hwloc_get_obj_inside_cpuset_by
hwloc_export_obj_userdata_base64,	type, 150
185	Finding objects, miscellaneous helpers
hwloc_free_xmlbuffer, 185	160
hwloc_topology_export_xml, 185	hwloc_bitmap_singlify_per_core,
hwloc_topology_export_xml_flags	160
e, 184	hwloc_get_closest_objs, 160 hwloc get numanode obj by os -
hwloc_topology_export_xmlbuffer,	index, 161
186	
hwloc_topology_set_userdata	hwloc_get_obj_below_array_by type, 161
export_callback, 186	hwloc_get_obj_below_by_type, 161
hwloc_topology_set_userdata import_callback, 187	hwloc_get_pu_obj_by_os_index, 162
Finding I/O objects, 169	HWLOC_API_VERSION
hwloc_bridge_covers_pcibus, 169	API version, 97
hwloc get next bridge, 169	Helpers for consulting distance matrices
hwloc_get_next_bridge, 169	193
hwloc_get_next_ocidev, 169	hwloc_distances_obj_index, 193
Tivioo_got_noxt_polder, 100	Tivioo_dictarioos_obj_iridox, 100

hwloc_distances_obj_pair_values,	Interoperability with the CUDA Driver API, 205
Interoperability with Linux libnuma bit-	hwloc_cuda_get_device_cpuset, 205 hwloc_cuda_get_device_osdev, 205
mask, 200	hwloc_cuda_get_device_osdev_by
hwloc_cpuset_from_linux_libnuma bitmask, 200	index, 206
hwloc_cpuset_to_linux_libnuma	hwloc_cuda_get_device_pci_ids,
bitmask, 200	206
hwloc_nodeset_from_linux_libnuma-	hwloc_cuda_get_device_pcidev, 206
_bitmask, 201	Interoperability with the CUDA Runtime A-
hwloc_nodeset_to_linux_libnuma	PI, 207
bitmask, 201	hwloc_cudart_get_device_cpuset,
Interoperability with Linux libnuma un-	207
signed long masks, 198	hwloc_cudart_get_device_osdev
hwloc_cpuset_from_linux_libnuma	by_index, 207
ulongs, 198	hwloc_cudart_get_device_pci_ids, 208
hwloc_cpuset_to_linux_libnuma	hwloc_cudart_get_device_pcidev,
ulongs, 198	208
hwloc_nodeset_from_linux_libnuma-	Interoperability with the NVIDIA Manage-
_ulongs, 199	ment Library, 209
hwloc_nodeset_to_linux_libnuma	hwloc_nvml_get_device_cpuset, 209
ulongs, 199	hwloc_nvml_get_device_osdev, 209
Interoperability with OpenCL, 203	hwloc_nvml_get_device_osdev_by
hwloc_opencl_get_device_cpuset,	index, 210
203	Kinds of object Type, 156
hwloc_opencl_get_device_osdev, 203	hwloc_obj_type_is_cache, 156
	hwloc_obj_type_is_dcache, 156
hwloc_opencl_get_device_osdev by_index, 204	hwloc_obj_type_is_icache, 156
hwloc_opencl_get_device_pci	hwloc_obj_type_is_io, 157
busid, 204	hwloc_obj_type_is_memory, 157
Interoperability with OpenFabrics, 213	hwloc_obj_type_is_normal, 157
hwloc_ibv_get_device_cpuset, 213	Linux-specific helpers, 196
hwloc_ibv_get_device_cpdset, 213	hwloc_linux_get_tid_cpubind, 196
hwloc_ibv_get_device_osdev_by	hwloc_linux_get_tid_last_cpu
name, 214	location, 196
Interoperability with OpenGL displays, 211	hwloc_linux_read_path_as_cpumask
hwloc_gl_get_display_by_osdev,	196
211	hwloc_linux_set_tid_cpubind, 197
hwloc_gl_get_display_osdev_by	Looking at Ancestor and Child Objects, 154
name, 211	hwloc_get_ancestor_obj_by_depth,
hwloc_gl_get_display_osdev_by	154
port_device, 211	hwloc_get_ancestor_obj_by_type,
Interoperability with glibc sched affinity,	154
202	hwloc get common ancestor obj,
hwloc_cpuset_from_glibc_sched	154
affinity, 202	hwloc_get_next_child, 155
hwloc_cpuset_to_glibc_sched	hwloc_obj_is_in_subtree, 155
affinity, 202	Looking at Cache Objects, 158

hwloc_get_cache_covering_cpuset,	hwloc_get_depth_type, 111
158	hwloc_get_memory_parents_depth,
hwloc_get_cache_type_depth, 158	111
hwloc_get_shared_cache_covering-	hwloc_get_nbobjs_by_depth, 111
_obj, 158	hwloc_get_nbobjs_by_type, 111
Memory binding, 124	hwloc_get_next_obj_by_depth, 112
hwloc_alloc, 127	hwloc_get_next_obj_by_type, 112
hwloc_alloc_membind, 127	hwloc_get_obj_by_depth, 112
hwloc_alloc_membind_policy, 128	hwloc_get_obj_by_type, 112
hwloc_free, 128	hwloc_get_root_obj, 112
hwloc_get_area_membind, 128	hwloc_get_type_depth, 112
hwloc_get_area_memlocation, 129	hwloc_get_type_depth_e, 110
hwloc_get_membind, 129	hwloc_get_type_or_above_depth,
hwloc_get_proc_membind, 130	113
hwloc_membind_flags_t, 125	hwloc_get_type_or_below_depth,
hwloc_membind_policy_t, 126	113
hwloc_set_area_membind, 131	hwloc_topology_get_depth, 114
hwloc_set_membind, 131	Retrieve distances between objects, 190
hwloc_set_proc_membind, 131	hwloc_distances_get, 191
Modifying a loaded Topology, 143	hwloc_distances_get_by_depth, 191
hwloc_allow_flags_e, 143	hwloc_distances_get_by_name, 191
hwloc_obj_add_other_obj_sets, 144	hwloc_distances_get_by_type, 192
hwloc_restrict_flags_e, 143	hwloc_distances_get_name, 192
hwloc_topology_alloc_group_object,	hwloc_distances_kind_e, 190
144	hwloc_distances_release, 192
hwloc_topology_allow, 145	Sharing topologies between processes,
hwloc_topology_insert_group	220
hwloc_topology_insert_group object, 145	220 hwloc_shmem_topology_adopt, 220
hwloc_topology_insert_group	220
hwloc_topology_insert_group object, 145 hwloc_topology_insert_misc_object,	hwloc_shmem_topology_adopt, 220 hwloc_shmem_topology_get_length,
hwloc_topology_insert_group object, 145 hwloc_topology_insert_misc_object, 146	hwloc_shmem_topology_adopt, 220 hwloc_shmem_topology_get_length, 221
hwloc_topology_insert_group object, 145 hwloc_topology_insert_misc_object, 146 hwloc_topology_restrict, 146	220 hwloc_shmem_topology_adopt, 220 hwloc_shmem_topology_get_length, 221 hwloc_shmem_topology_write, 221
hwloc_topology_insert_group object, 145 hwloc_topology_insert_misc_object, 146 hwloc_topology_restrict, 146 Netloc API, 236	hwloc_shmem_topology_adopt, 220 hwloc_shmem_topology_get_length, 221 hwloc_shmem_topology_write, 221 The bitmap API, 171
hwloc_topology_insert_group object, 145 hwloc_topology_insert_misc_object, 146 hwloc_topology_restrict, 146 Netloc API, 236 Object Sets (hwloc_cpuset_t and hwloc	hwloc_shmem_topology_adopt, 220 hwloc_shmem_topology_get_length, 221 hwloc_shmem_topology_write, 221 The bitmap API, 171 hwloc_bitmap_allbut, 174
hwloc_topology_insert_group object, 145 hwloc_topology_insert_misc_object, 146 hwloc_topology_restrict, 146 Netloc API, 236 Object Sets (hwloc_cpuset_t and hwloc nodeset_t), 99 hwloc_const_cpuset_t, 99 hwloc_const_nodeset_t, 99	hwloc_shmem_topology_adopt, 220 hwloc_shmem_topology_get_length, 221 hwloc_shmem_topology_write, 221 The bitmap API, 171 hwloc_bitmap_allbut, 174 hwloc_bitmap_alloc, 174 hwloc_bitmap_alloc full, 174 hwloc_bitmap_and, 174
hwloc_topology_insert_group object, 145 hwloc_topology_insert_misc_object, 146 hwloc_topology_restrict, 146 Netloc API, 236 Object Sets (hwloc_cpuset_t and hwloc nodeset_t), 99 hwloc_const_cpuset_t, 99 hwloc_const_nodeset_t, 99 hwloc_cpuset_t, 99	hwloc_shmem_topology_adopt, 220 hwloc_shmem_topology_get_length, 221 hwloc_shmem_topology_write, 221 The bitmap API, 171 hwloc_bitmap_allbut, 174 hwloc_bitmap_alloc, 174 hwloc_bitmap_alloc_full, 174 hwloc_bitmap_and, 174 hwloc_bitmap_and, 174
hwloc_topology_insert_group object, 145 hwloc_topology_insert_misc_object, 146 hwloc_topology_restrict, 146 Netloc API, 236 Object Sets (hwloc_cpuset_t and hwloc nodeset_t), 99 hwloc_const_cpuset_t, 99 hwloc_const_nodeset_t, 99	hwloc_shmem_topology_adopt, 220 hwloc_shmem_topology_get_length, 221 hwloc_shmem_topology_write, 221 The bitmap API, 171 hwloc_bitmap_allbut, 174 hwloc_bitmap_alloc, 174 hwloc_bitmap_alloc full, 174 hwloc_bitmap_and, 174
hwloc_topology_insert_group object, 145 hwloc_topology_insert_misc_object, 146 hwloc_topology_restrict, 146 Netloc API, 236 Object Sets (hwloc_cpuset_t and hwloc nodeset_t), 99 hwloc_const_cpuset_t, 99 hwloc_const_nodeset_t, 99 hwloc_cpuset_t, 99 hwloc_nodeset_t, 99 Object Structure and Attributes, 106	hwloc_shmem_topology_adopt, 220 hwloc_shmem_topology_get_length, 221 hwloc_shmem_topology_write, 221 The bitmap API, 171 hwloc_bitmap_allbut, 174 hwloc_bitmap_alloc, 174 hwloc_bitmap_alloc_full, 174 hwloc_bitmap_and, 174 hwloc_bitmap_andnot, 174 hwloc_bitmap_asprintf, 174 hwloc_bitmap_asprintf, 174 hwloc_bitmap_clr, 175
hwloc_topology_insert_group object, 145 hwloc_topology_insert_misc_object, 146 hwloc_topology_restrict, 146 Netloc API, 236 Object Sets (hwloc_cpuset_t and hwloc nodeset_t), 99 hwloc_const_cpuset_t, 99 hwloc_const_nodeset_t, 99 hwloc_cpuset_t, 99 hwloc_cpuset_t, 99 hwloc_nodeset_t, 99 Object Structure and Attributes, 106 hwloc_obj_t, 106	hwloc_shmem_topology_adopt, 220 hwloc_shmem_topology_get_length, 221 hwloc_shmem_topology_write, 221 The bitmap API, 171 hwloc_bitmap_allbut, 174 hwloc_bitmap_alloc, 174 hwloc_bitmap_alloc_full, 174 hwloc_bitmap_and, 174 hwloc_bitmap_andnot, 174 hwloc_bitmap_asprintf, 174 hwloc_bitmap_asprintf, 174 hwloc_bitmap_clr, 175 hwloc_bitmap_clr_range, 175
hwloc_topology_insert_group object, 145 hwloc_topology_insert_misc_object, 146 hwloc_topology_restrict, 146 Netloc API, 236 Object Sets (hwloc_cpuset_t and hwloc nodeset_t), 99 hwloc_const_cpuset_t, 99 hwloc_const_nodeset_t, 99 hwloc_cpuset_t, 99 hwloc_cpuset_t, 99 hwloc_nodeset_t, 99 Object Structure and Attributes, 106 hwloc_obj_t, 106 Object Types, 101	hwloc_shmem_topology_adopt, 220 hwloc_shmem_topology_get_length, 221 hwloc_shmem_topology_write, 221 The bitmap API, 171 hwloc_bitmap_allbut, 174 hwloc_bitmap_alloc, 174 hwloc_bitmap_alloc_full, 174 hwloc_bitmap_and, 174 hwloc_bitmap_and, 174 hwloc_bitmap_arprintf, 174 hwloc_bitmap_asprintf, 174 hwloc_bitmap_clr, 175 hwloc_bitmap_clr_range, 175 hwloc_bitmap_compare, 175
hwloc_topology_insert_group object, 145 hwloc_topology_insert_misc_object, 146 hwloc_topology_restrict, 146 Netloc API, 236 Object Sets (hwloc_cpuset_t and hwloc nodeset_t), 99 hwloc_const_cpuset_t, 99 hwloc_const_nodeset_t, 99 hwloc_cpuset_t, 99 hwloc_cpuset_t, 99 hwloc_nodeset_t, 99 Object Structure and Attributes, 106 hwloc_obj_t, 106 Object Types, 101 hwloc_compare_types, 105	hwloc_shmem_topology_adopt, 220 hwloc_shmem_topology_get_length, 221 hwloc_shmem_topology_write, 221 The bitmap API, 171 hwloc_bitmap_allbut, 174 hwloc_bitmap_alloc, 174 hwloc_bitmap_alloc full, 174 hwloc_bitmap_and, 174 hwloc_bitmap_and, 174 hwloc_bitmap_arprintf, 174 hwloc_bitmap_arprintf, 174 hwloc_bitmap_clr, 175 hwloc_bitmap_clr_range, 175 hwloc_bitmap_compare, 175 hwloc_bitmap_compare_first, 175
hwloc_topology_insert_group object, 145 hwloc_topology_insert_misc_object, 146 hwloc_topology_restrict, 146 Netloc API, 236 Object Sets (hwloc_cpuset_t and hwloc nodeset_t), 99 hwloc_const_cpuset_t, 99 hwloc_const_nodeset_t, 99 hwloc_cpuset_t, 99 hwloc_cpuset_t, 99 hwloc_nodeset_t, 99 Object Structure and Attributes, 106 hwloc_obj_t, 106 Object Types, 101 hwloc_compare_types, 105 hwloc_obj_bridge_type_e, 102	hwloc_shmem_topology_adopt, 220 hwloc_shmem_topology_get_length, 221 hwloc_shmem_topology_write, 221 The bitmap API, 171 hwloc_bitmap_allbut, 174 hwloc_bitmap_alloc, 174 hwloc_bitmap_alloc_full, 174 hwloc_bitmap_and, 174 hwloc_bitmap_and, 174 hwloc_bitmap_ardnot, 174 hwloc_bitmap_argrintf, 174 hwloc_bitmap_clr, 175 hwloc_bitmap_clr_range, 175 hwloc_bitmap_compare, 175 hwloc_bitmap_compare_first, 175 hwloc_bitmap_compare_first, 175
hwloc_topology_insert_group object, 145 hwloc_topology_insert_misc_object, 146 hwloc_topology_restrict, 146 Netloc API, 236 Object Sets (hwloc_cpuset_t and hwloc nodeset_t), 99 hwloc_const_cpuset_t, 99 hwloc_const_nodeset_t, 99 hwloc_cpuset_t, 99 hwloc_cpuset_t, 99 Object Structure and Attributes, 106 hwloc_obj_t, 106 Object Types, 101 hwloc_compare_types, 105 hwloc_obj_bridge_type_e, 102 hwloc_obj_bridge_type_t, 101	hwloc_shmem_topology_adopt, 220 hwloc_shmem_topology_get_length, 221 hwloc_shmem_topology_write, 221 The bitmap API, 171 hwloc_bitmap_allbut, 174 hwloc_bitmap_alloc, 174 hwloc_bitmap_alloc_full, 174 hwloc_bitmap_and, 174 hwloc_bitmap_and, 174 hwloc_bitmap_ardnot, 174 hwloc_bitmap_argrintf, 174 hwloc_bitmap_clr, 175 hwloc_bitmap_clr_range, 175 hwloc_bitmap_compare, 175 hwloc_bitmap_compare_first, 175 hwloc_bitmap_compare_first, 175 hwloc_bitmap_copy, 176 hwloc_bitmap_dup, 176
hwloc_topology_insert_group object, 145 hwloc_topology_insert_misc_object, 146 hwloc_topology_restrict, 146 Netloc API, 236 Object Sets (hwloc_cpuset_t and hwloc nodeset_t), 99 hwloc_const_cpuset_t, 99 hwloc_const_nodeset_t, 99 hwloc_cpuset_t, 99 hwloc_puset_t, 99 Object Structure and Attributes, 106 hwloc_obj_t, 106 Object Types, 101 hwloc_compare_types, 105 hwloc_obj_bridge_type_e, 102 hwloc_obj_cache_type_e, 102	hwloc_shmem_topology_adopt, 220 hwloc_shmem_topology_get_length, 221 hwloc_shmem_topology_write, 221 The bitmap API, 171 hwloc_bitmap_allbut, 174 hwloc_bitmap_alloc, 174 hwloc_bitmap_alloc_full, 174 hwloc_bitmap_and, 174 hwloc_bitmap_and, 174 hwloc_bitmap_andnot, 174 hwloc_bitmap_arprintf, 174 hwloc_bitmap_asprintf, 174 hwloc_bitmap_clr, 175 hwloc_bitmap_clr_range, 175 hwloc_bitmap_compare, 175 hwloc_bitmap_compare_first, 175 hwloc_bitmap_compare_first, 175 hwloc_bitmap_copy, 176 hwloc_bitmap_dup, 176 hwloc_bitmap_fill, 176
hwloc_topology_insert_group object, 145 hwloc_topology_insert_misc_object, 146 hwloc_topology_restrict, 146 Netloc API, 236 Object Sets (hwloc_cpuset_t and hwloc nodeset_t), 99 hwloc_const_cpuset_t, 99 hwloc_const_nodeset_t, 99 hwloc_cpuset_t, 99 hwloc_puset_t, 99 hwloc_nodeset_t, 99 Object Structure and Attributes, 106 hwloc_obj_t, 106 Object Types, 101 hwloc_compare_types, 105 hwloc_obj_bridge_type_e, 102 hwloc_obj_cache_type_e, 102 hwloc_obj_cache_type_e, 102 hwloc_obj_cache_type_t, 102	hwloc_shmem_topology_adopt, 220 hwloc_shmem_topology_get_length, 221 hwloc_shmem_topology_write, 221 The bitmap API, 171 hwloc_bitmap_allbut, 174 hwloc_bitmap_alloc, 174 hwloc_bitmap_alloc_full, 174 hwloc_bitmap_and, 174 hwloc_bitmap_and, 174 hwloc_bitmap_andnot, 174 hwloc_bitmap_arprintf, 174 hwloc_bitmap_clr, 175 hwloc_bitmap_clr, 175 hwloc_bitmap_compare, 175 hwloc_bitmap_compare, 175 hwloc_bitmap_compare_first, 175 hwloc_bitmap_compare_first, 175 hwloc_bitmap_copy, 176 hwloc_bitmap_dup, 176 hwloc_bitmap_fill, 176 hwloc_bitmap_first, 176
hwloc_topology_insert_group object, 145 hwloc_topology_insert_misc_object, 146 hwloc_topology_restrict, 146 Netloc API, 236 Object Sets (hwloc_cpuset_t and hwloc nodeset_t), 99 hwloc_const_cpuset_t, 99 hwloc_const_nodeset_t, 99 hwloc_cpuset_t, 99 hwloc_cpuset_t, 99 hwloc_nodeset_t, 99 Object Structure and Attributes, 106 hwloc_obj_t, 106 Object Types, 101 hwloc_compare_types, 105 hwloc_obj_bridge_type_e, 102 hwloc_obj_cache_type_t, 101 hwloc_obj_cache_type_t, 102 hwloc_obj_osdev_type_e, 102 hwloc_obj_osdev_type_e, 102	hwloc_shmem_topology_adopt, 220 hwloc_shmem_topology_get_length, 221 hwloc_shmem_topology_write, 221 The bitmap API, 171 hwloc_bitmap_allbut, 174 hwloc_bitmap_alloc, 174 hwloc_bitmap_alloc full, 174 hwloc_bitmap_and, 174 hwloc_bitmap_andnot, 174 hwloc_bitmap_arprintf, 174 hwloc_bitmap_clr, 175 hwloc_bitmap_clr_range, 175 hwloc_bitmap_compare, 175 hwloc_bitmap_compare_first, 175 hwloc_bitmap_compare_first, 175 hwloc_bitmap_dup, 176 hwloc_bitmap_first, 176 hwloc_bitmap_first_unset, 176
hwloc_topology_insert_group object, 145 hwloc_topology_insert_misc_object, 146 hwloc_topology_restrict, 146 Netloc API, 236 Object Sets (hwloc_cpuset_t and hwloc nodeset_t), 99 hwloc_const_cpuset_t, 99 hwloc_const_nodeset_t, 99 hwloc_cpuset_t, 99 hwloc_cpuset_t, 99 hwloc_nodeset_t, 99 Object Structure and Attributes, 106 hwloc_obj_t, 106 Object Types, 101 hwloc_compare_types, 105 hwloc_obj_bridge_type_e, 102 hwloc_obj_cache_type_e, 102 hwloc_obj_cache_type_t, 102 hwloc_obj_osdev_type_e, 102 hwloc_obj_osdev_type_e, 102 hwloc_obj_osdev_type_e, 102 hwloc_obj_osdev_type_t, 102	hwloc_shmem_topology_adopt, 220 hwloc_shmem_topology_get_length, 221 hwloc_shmem_topology_write, 221 The bitmap API, 171 hwloc_bitmap_allbut, 174 hwloc_bitmap_alloc, 174 hwloc_bitmap_alloc full, 174 hwloc_bitmap_and, 174 hwloc_bitmap_andnot, 174 hwloc_bitmap_arprintf, 174 hwloc_bitmap_clr, 175 hwloc_bitmap_clr, 175 hwloc_bitmap_compare, 175 hwloc_bitmap_compare, 175 hwloc_bitmap_compare_first, 175 hwloc_bitmap_copy, 176 hwloc_bitmap_dup, 176 hwloc_bitmap_first, 176 hwloc_bitmap_first, 176 hwloc_bitmap_first_unset, 176 hwloc_bitmap_foreach_begin, 173
hwloc_topology_insert_group object, 145 hwloc_topology_insert_misc_object, 146 hwloc_topology_restrict, 146 Netloc API, 236 Object Sets (hwloc_cpuset_t and hwloc nodeset_t), 99 hwloc_const_cpuset_t, 99 hwloc_const_nodeset_t, 99 hwloc_cpuset_t, 99 hwloc_cpuset_t, 99 hwloc_nodeset_t, 99 Object Structure and Attributes, 106 hwloc_obj_t, 106 Object Types, 101 hwloc_compare_types, 105 hwloc_obj_bridge_type_e, 102 hwloc_obj_cache_type_t, 101 hwloc_obj_cache_type_t, 102 hwloc_obj_osdev_type_e, 102 hwloc_obj_osdev_type_e, 102	hwloc_shmem_topology_adopt, 220 hwloc_shmem_topology_get_length, 221 hwloc_shmem_topology_write, 221 The bitmap API, 171 hwloc_bitmap_allbut, 174 hwloc_bitmap_alloc, 174 hwloc_bitmap_alloc full, 174 hwloc_bitmap_and, 174 hwloc_bitmap_andnot, 174 hwloc_bitmap_arprintf, 174 hwloc_bitmap_clr, 175 hwloc_bitmap_clr_range, 175 hwloc_bitmap_compare, 175 hwloc_bitmap_compare_first, 175 hwloc_bitmap_compare_first, 175 hwloc_bitmap_dup, 176 hwloc_bitmap_first, 176 hwloc_bitmap_first_unset, 176

nwioc_bitmap_trom_itn_ulong, 177	nwloc_topology_get_type_filter, 140
hwloc_bitmap_from_ulong, 177	hwloc_topology_get_userdata, 140
hwloc_bitmap_from_ulongs, 177	hwloc_topology_is_thissystem, 140
hwloc_bitmap_intersects, 177	hwloc_topology_set_all_types_filter,
hwloc_bitmap_isequal, 177	140
hwloc_bitmap_isfull, 177	hwloc_topology_set_cache_types
hwloc_bitmap_isincluded, 178	filter, 141
hwloc_bitmap_isset, 178	hwloc_topology_set_flags, 141
hwloc_bitmap_iszero, 178	hwloc_topology_set_icache_types
hwloc_bitmap_last, 178	filter, 141
hwloc_bitmap_last_unset, 178	hwloc_topology_set_io_types_filter,
hwloc_bitmap_list_asprintf, 179	141
hwloc_bitmap_list_snprintf, 179	hwloc_topology_set_type_filter, 141
hwloc_bitmap_list_sscanf, 179	hwloc_topology_set_userdata, 141
hwloc_bitmap_next, 179	hwloc_type_filter_e, 139
hwloc_bitmap_next_unset, 179	Topology differences, 215
hwloc_bitmap_not, 180	hwloc_topology_diff_apply, 217
hwloc_bitmap_nr_ulongs, 180	hwloc_topology_diff_apply_flags_e,
hwloc_bitmap_only, 180	216
hwloc_bitmap_or, 180	hwloc_topology_diff_build, 218
hwloc_bitmap_set, 180	hwloc_topology_diff_destroy, 218
hwloc_bitmap_set_ith_ulong, 180	hwloc_topology_diff_export_xml,
hwloc_bitmap_set_range, 181	218
hwloc_bitmap_singlify, 181	hwloc topology diff export xmlbuffer
hwloc_bitmap_snprintf, 181	219
hwloc_bitmap_sscanf, 181	
hwloc_bitmap_t, 173	hwloc_topology_diff_load_xml, 219 hwloc_topology_diff_load_xmlbuffer,
hwloc_bitmap_taskset_asprintf, 181	219
hwloc_bitmap_taskset_snprintf, 182	
hwloc_bitmap_taskset_sscanf, 182	hwloc_topology_diff_obj_attr_type e, 217
hwloc_bitmap_tashset_sseam, 102	
hwloc_bitmap_to_ulong, 182	hwloc_topology_diff_obj_attr_type_t, 216
hwloc_bitmap_to_ulongs, 182	
hwloc_bitmap_weight, 183	hwloc_topology_diff_t, 216
hwloc_bitmap_xor, 183	hwloc_topology_diff_type_e, 217
hwloc_bitmap_zero, 183	hwloc_topology_diff_type_t, 216
hwloc_const_bitmap_t, 174	abi
Topology Creation and Destruction, 107	
hwloc_topology_abi_check, 107	hwloc_component, 242
	alloc_membind
hwloc_topology_check, 107	hwloc_topology_membind_support,
hwloc_topology_destroy, 108	268
hwloc_topology_dup, 108	arity
hwloc_topology_init, 108	hwloc_obj, 251
hwloc_topology_load, 109	associativity
hwloc_topology_t, 107	hwloc_obj_attr_u::hwloc_cache_attr-
Topology Detection Configuration and	_s, 240
Query, 137	attr
hwloc_topology_flags_e, 138	hwloc_obj, 251
hwloc_topology_get_flags, 140	hind mambind
hwloc_topology_get_support, 140	bind_membind

hwloc_topology_membind_support,	hwloc_topology_diff_u::hwloc topology_diff_obj_attr_s, 262
bridge	disable
hwloc_obj_attr_u, 257	hwloc_backend, 238
bus	disallowed numa
hwloc_cl_device_topology_amd, 241	hwloc_topology_discovery_support,
hwloc_obj_attr_u::hwloc_pcidev	267
attr_s, 259	disallowed_pu
=-, =-	hwloc_topology_discovery_support,
cache	267
hwloc_obj_attr_u, 257	discover
children	hwloc_backend, 238
hwloc_obj, 252	discovery
class id	hwloc_topology_support, 270
hwloc_obj_attr_u::hwloc_pcidev	domain
attr_s, 259	hwloc_obj_attr_u::hwloc_bridge_attr-
complete_cpuset	_s, 239
hwloc_obj, 252	hwloc_obj_attr_u::hwloc_pcidev
complete_nodeset	attr_s, 259
hwloc_obj, 252	dont_merge
count	hwloc_obj_attr_u::hwloc_group_attr-
hwloc_obj_attr_u::hwloc_numanode-	_s, 247
_attr_s::hwloc_memory_page	downstream
type_s, 249	hwloc_obj_attr_u::hwloc_bridge_attr-
cpubind	_s, 239
hwloc_topology_support, 270	downstream_type
cpuset	hwloc_obj_attr_u::hwloc_bridge_attr-
hwloc_obj, 252	_s, 239
- <i>"</i>	analalad bu dafault
data	enabled_by_default hwloc_disc_component, 244
hwloc_cl_device_topology_amd, 241	excluded_phases
hwloc_component, 242	hwloc_disc_component, 244
depth	hwloc_disc_status, 245
hwloc obj, 253	nwioc_disc_status, 243
hwloc_obj_attr_u::hwloc_bridge_attr-	finalize
s, 239	hwloc_component, 242
hwloc obj attr u::hwloc cache attr-	first child
s, 240	hwloc_obj, 253
hwloc_obj_attr_u::hwloc_group_attr-	firsttouch membind
_s, 247	hwloc_topology_membind_support,
dev	268
hwloc_obj_attr_u::hwloc_pcidev	flags
attr_s, 259	hwloc_backend, 238
device	hwloc_component, 243
hwloc_cl_device_topology_amd, 241	hwloc_disc_status, 245
device_id	func
hwloc_obj_attr_u::hwloc_pcidev	hwloc_obj_attr_u::hwloc_pcidev
attr_s, 259	
	attr_s, <mark>259</mark>
diff	attr_s, 259 function

hwloc_cl_device_topology_amd, 241	Components and Plugins: Core func- tions to be used by components,
annaria	227
generic	hwloc_alloc
hwloc_topology_diff_obj_attr_u, 264	Memory binding, 127
hwloc_topology_diff_u, 266	hwloc_alloc_membind
get_area_membind	
hwloc_topology_membind_support,	Memory binding, 127
268	hwloc_alloc_membind_policy
get_area_memlocation	Memory binding, 128
hwloc_topology_membind_support,	hwloc_alloc_setup_object
269	Components and Plugins: Core func-
get_pci_busid_cpuset	tions to be used by components,
hwloc_backend, 238	227
get_proc_cpubind	hwloc_allow_flags_e
hwloc_topology_cpubind_support,	Modifying a loaded Topology, 143
260	hwloc_backend, 237
get_proc_last_cpu_location	disable, 238
hwloc_topology_cpubind_support,	discover, 238
260	flags, 238
get_proc_membind	get_pci_busid_cpuset, 238
hwloc_topology_membind_support,	is_thissystem, 238
269	phases, 238
get_thisproc_cpubind	private_data, 238
	hwloc_backend_alloc
hwloc_topology_cpubind_support,	Components and Plugins: Discovery
260	backends, 225
get_thisproc_last_cpu_location	hwloc_backend_enable
hwloc_topology_cpubind_support,	Components and Plugins: Discovery
260	backends, 225
get_thisproc_membind	hwloc_bitmap_allbut
hwloc_topology_membind_support,	The bitmap API, 174
269	hwloc_bitmap_alloc
get_thisthread_cpubind	The bitmap API, 174
hwloc_topology_cpubind_support,	hwloc_bitmap_alloc_full
260	The bitmap API, 174
get_thisthread_last_cpu_location	hwloc_bitmap_and
hwloc_topology_cpubind_support,	The bitmap API, 174
260	hwloc_bitmap_andnot
get_thisthread_membind	The bitmap API, 174
hwloc_topology_membind_support,	hwloc bitmap asprintf
269	The bitmap API, 174
get_thread_cpubind	hwloc_bitmap_clr
hwloc_topology_cpubind_support,	
260	The bitmap API, 175
gp_index	hwloc_bitmap_clr_range
hwloc obj, 253	The bitmap API, 175
— <i>*</i>	hwloc_bitmap_compare
group	The bitmap API, 175
hwloc_obj_attr_u, 257	hwloc_bitmap_compare_first
	The bitmap API, 175
hwlocinsert_object_by_cpuset	hwloc_bitmap_copy

The bitmap API, 176	The bitmap API, 180
hwloc bitmap dup	hwloc bitmap only
The bitmap API, 176	The bitmap API, 180
hwloc_bitmap_fill	hwloc_bitmap_or
The bitmap API, 176	The bitmap API, 180
hwloc_bitmap_first	hwloc_bitmap_set
The bitmap API, 176	The bitmap API, 180
	•
hwloc_bitmap_first_unset The bitmap API, 176	hwloc_bitmap_set_ith_ulong The bitmap API, 180
•	•
hwloc_bitmap_foreach_begin	hwloc_bitmap_set_range
The bitmap API, 173	The bitmap API, 181
hwloc_bitmap_foreach_end	hwloc_bitmap_singlify
The bitmap API, 173	The bitmap API, 181
hwloc_bitmap_free	hwloc_bitmap_singlify_per_core
The bitmap API, 176	Finding objects, miscellaneous
hwloc_bitmap_from_ith_ulong	helpers, 160
The bitmap API, 177	hwloc_bitmap_snprintf
hwloc_bitmap_from_ulong	The bitmap API, 181
The bitmap API, 177	hwloc_bitmap_sscanf
hwloc_bitmap_from_ulongs	The bitmap API, 181
The bitmap API, 177	hwloc_bitmap_t
hwloc_bitmap_intersects	The bitmap API, 173
The bitmap API, 177	hwloc_bitmap_taskset_asprintf
hwloc_bitmap_isequal	The bitmap API, 181
The bitmap API, 177	hwloc_bitmap_taskset_snprintf
hwloc_bitmap_isfull	The bitmap API, 182
The bitmap API, 177	hwloc_bitmap_taskset_sscanf
hwloc_bitmap_isincluded	The bitmap API, 182
The bitmap API, 178	hwloc_bitmap_to_ith_ulong
hwloc_bitmap_isset	The bitmap API, 182
The bitmap API, 178	hwloc_bitmap_to_ulong
hwloc_bitmap_iszero	The bitmap API, 182
The bitmap API, 178	hwloc_bitmap_to_ulongs
hwloc_bitmap_last	The bitmap API, 182
The bitmap API, 178	hwloc_bitmap_weight
hwloc_bitmap_last_unset	The bitmap API, 183
The bitmap API, 178	hwloc_bitmap_xor
hwloc_bitmap_list_asprintf	The bitmap API, 183
The bitmap API, 179	hwloc_bitmap_zero
hwloc_bitmap_list_snprintf	The bitmap API, 183
The bitmap API, 179	hwloc_bridge_covers_pcibus
hwloc_bitmap_list_sscanf	Finding I/O objects, 169
The bitmap API, 179	hwloc_cl_device_topology_amd, 241
hwloc_bitmap_next	bus, 241
The bitmap API, 179	data, 241
hwloc_bitmap_next_unset	device, 241
The bitmap API, 179	function, 241
hwloc bitmap not	pcie, 241
The bitmap API, 180	raw, 241
hwloc_bitmap_nr_ulongs	type, 241
	<b>21</b> - 2

unused, 241	Interoperability with Linux libnuma
hwloc_compare_types	unsigned long masks, 198
Object Types, 105	hwloc_cpuset_to_nodeset
hwloc_component, 242	Converting between CPU sets and
abi, 242	node sets, 168
data, 242	hwloc_cuda_get_device_cpuset
finalize, 242	Interoperability with the CUDA Driver
flags, 243	API, 205
init, 243	hwloc_cuda_get_device_osdev
type, 243	Interoperability with the CUDA Driver
hwloc_component_type_e	API, 205
Components and Plugins: Generic	hwloc_cuda_get_device_osdev_by_index
components, 226	Interoperability with the CUDA Driver
hwloc_component_type_t	API, 206
Components and Plugins: Generic	hwloc_cuda_get_device_pci_ids
components, 226	Interoperability with the CUDA Driver
hwloc_const_bitmap_t	API, 206
The bitmap API, 174	hwloc_cuda_get_device_pcidev
hwloc_const_cpuset_t	Interoperability with the CUDA Driver
Object Sets (hwloc_cpuset_t and	API, 206
hwloc_nodeset_t), 99	hwloc_cudart_get_device_cpuset
hwloc_const_nodeset_t	Interoperability with the CUDA Run-
Object Sets (hwloc_cpuset_t and	time API, 207
hwloc_nodeset_t), 99	hwloc_cudart_get_device_osdev_by
hwloc_cpubind_flags_t	index
CPU binding, 120	Interoperability with the CUDA Run-
hwloc_cpuset_from_glibc_sched_affinity	time API, 207
Interoperability with glibc sched affin-	hwloc_cudart_get_device_pci_ids
ity, 202	Interoperability with the CUDA Run-
hwloc_cpuset_from_linux_libnuma	time API, 208
bitmask	hwloc_cudart_get_device_pcidev
Interoperability with Linux libnuma	Interoperability with the CUDA Run-
bitmask, 200	time API, 208
hwloc_cpuset_from_linux_libnuma	hwloc_disc_component, 243
ulongs	enabled_by_default, 244
Interoperability with Linux libnuma	excluded_phases, 244
unsigned long masks, 198	instantiate, 244
hwloc_cpuset_from_nodeset	name, 244
Converting between CPU sets and	phases, 244
node sets, 168	priority, 245
hwloc_cpuset_t	hwloc_disc_phase_e
Object Sets (hwloc_cpuset_t and	Components and Plugins: Discovery
hwloc_nodeset_t), 99	backends, 224
hwloc_cpuset_to_glibc_sched_affinity Interoperability with glibc sched affin-	hwloc_disc_phase_t Components and Plugins: Discovery
ity, 202 hwloc_cpuset_to_linux_libnuma_bitmask	backends, 224 hwloc_disc_status, 245
Interoperability with Linux libnuma	excluded_phases, 245
bitmask, 200	flags, 245
hwloc_cpuset_to_linux_libnuma_ulongs	phase, 245
oo_opuoot_to_iiiux_iibiiuiiia_uioiigo	priado, <del>270</del>

hwloc_disc_status_flag_e	nbobjs, 246
Components and Plugins: Discovery	objs, 246
backends, 225	values, 247
hwloc_distances_add	hwloc_distrib
Add or remove distances between objects, 194	Distributing items over a topology, 163
hwloc_distances_add_flag_e	hwloc_distrib_flags_e
Add or remove distances between objects, 194	Distributing items over a topology, 163
hwloc_distances_get	hwloc_export_obj_userdata
Retrieve distances between objects, 191	Exporting Topologies to XML, 184 hwloc_export_obj_userdata_base64
hwloc_distances_get_by_depth	Exporting Topologies to XML, 185
Retrieve distances between objects,	hwloc_filter_check_keep_object
191	Components and Plugins: Filtering
hwloc_distances_get_by_name	objects, 231
Retrieve distances between objects,	hwloc_filter_check_keep_object_type
191	Components and Plugins: Filtering
hwloc_distances_get_by_type	objects, 231
Retrieve distances between objects, 192	hwloc_filter_check_osdev_subtype important
hwloc_distances_get_name	Components and Plugins: Filtering
Retrieve distances between objects,	objects, 231
192	hwloc_filter_check_pcidev_subtype
hwloc_distances_kind_e	important
Retrieve distances between objects, 190	Components and Plugins: Filtering objects, 231
hwloc_distances_obj_index	hwloc_free
Helpers for consulting distance matri-	Memory binding, 128
ces, 193	hwloc_free_xmlbuffer
hwloc_distances_obj_pair_values	Exporting Topologies to XML, 185
Helpers for consulting distance matri-	hwloc_get_ancestor_obj_by_depth
ces, 193	Looking at Ancestor and Child Ob-
hwloc_distances_release	jects, 154
Retrieve distances between objects, 192	hwloc_get_ancestor_obj_by_type Looking at Ancestor and Child Ob-
hwloc_distances_release_remove	jects, 154
Add or remove distances between	
objects, 195	API version, 98
hwloc_distances_remove	hwloc_get_area_membind
Add or remove distances between	Memory binding, 128
objects, 195	hwloc_get_area_memlocation
hwloc_distances_remove_by_depth	Memory binding, 129
Add or remove distances between objects, 195	hwloc_get_cache_covering_cpuset
-	
hilling distances remove by type	Looking at Cache Objects, 158
hwloc_distances_remove_by_type  Add_or_remove_distances_between	hwloc_get_cache_type_depth
Add or remove distances between	hwloc_get_cache_type_depth Looking at Cache Objects, 158
	hwloc_get_cache_type_depth

hwloc_get_closest_objs	Finding Objects covering at least CP-
Finding objects, miscellaneous	U set, 152
helpers, 160	hwloc_get_next_obj_inside_cpuset_by
hwloc_get_common_ancestor_obj	depth
Looking at Ancestor and Child Objects, 154	Finding Objects inside a CPU set, 149
hwloc_get_cpubind	hwloc_get_next_obj_inside_cpuset_by
CPU binding, 121	type
hwloc_get_depth_type	Finding Objects inside a CPU set,
Object levels, depths and types, 111	149
hwloc_get_first_largest_obj_inside	hwloc_get_next_osdev
cpuset	Finding I/O objects, 169
Finding Objects inside a CPU set,	hwloc_get_next_pcidev
148	Finding I/O objects, 169
hwloc_get_largest_objs_inside_cpuset	hwloc_get_non_io_ancestor_obj
Finding Objects inside a CPU set,	Finding I/O objects, 170
148	hwloc_get_numanode_obj_by_os_index
hwloc_get_last_cpu_location	Finding objects, miscellaneous
CPU binding, 121	helpers, 161
hwloc_get_membind	hwloc_get_obj_below_array_by_type
Memory binding, 129	Finding objects, miscellaneous
hwloc_get_memory_parents_depth	helpers, 161
Object levels, depths and types, 111	hwloc_get_obj_below_by_type
hwloc_get_nbobjs_by_depth	Finding objects, miscellaneous
Object levels, depths and types, 111	helpers, 161
hwloc_get_nbobjs_by_type	hwloc_get_obj_by_depth
Object levels, depths and types, 111	Object levels, depths and types, 112
hwloc_get_nbobjs_inside_cpuset_by	hwloc_get_obj_by_type
depth	Object levels, depths and types, 112
Finding Objects inside a CPU set,	hwloc_get_obj_covering_cpuset
148	Finding Objects covering at least CP-
hwloc_get_nbobjs_inside_cpuset_by	U set, 153
type	hwloc_get_obj_index_inside_cpuset
Finding Objects inside a CPU set,	Finding Objects inside a CPU set,
149	150
hwloc_get_next_bridge	hwloc_get_obj_inside_cpuset_by_depth
Finding I/O objects, 169	Finding Objects inside a CPU set,
hwloc_get_next_child	150
Looking at Ancestor and Child Ob-	hwloc_get_obj_inside_cpuset_by_type
jects, 155	Finding Objects inside a CPU set,
hwloc_get_next_obj_by_depth	150
Object levels, depths and types, 112	hwloc_get_pcidev_by_busid
hwloc_get_next_obj_by_type	Finding I/O objects, 170
Object levels, depths and types, 112	hwloc_get_pcidev_by_busidstring
hwloc_get_next_obj_covering_cpuset_by-	Finding I/O objects, 170
_depth	hwloc_get_proc_cpubind
Finding Objects covering at least CP-	CPU binding, 121
U set, 152	hwloc_get_proc_last_cpu_location
hwloc_get_next_obj_covering_cpuset_by-	CPU binding, 122
_type	hwloc_get_proc_membind
_,, L, _	gop.oooo

Memory binding, 130	Components and Plugins: Core func-
hwloc_get_pu_obj_by_os_index	tions to be used by components,
Finding objects, miscellaneous	228
helpers, 162	hwloc_linux_get_tid_cpubind
hwloc_get_root_obj	Linux-specific helpers, 196
Object levels, depths and types, 112	hwloc_linux_get_tid_last_cpu_location
hwloc_get_shared_cache_covering_obj	Linux-specific helpers, 196
Looking at Cache Objects, 158	hwloc_linux_read_path_as_cpumask
hwloc_get_thread_cpubind	Linux-specific helpers, 196
CPU binding, 122	hwloc_linux_set_tid_cpubind
hwloc_get_type_depth	Linux-specific helpers, 197
Object levels, depths and types, 112	hwloc_membind_flags_t
hwloc_get_type_depth_e	Memory binding, 125
Object levels, depths and types, 110	hwloc_membind_policy_t
hwloc_get_type_or_above_depth	Memory binding, 126
Object levels, depths and types, 113	hwloc_nodeset_from_linux_libnuma
hwloc_get_type_or_below_depth	bitmask
Object levels, depths and types, 113	Interoperability with Linux libnuma
hwloc_gl_get_display_by_osdev	bitmask, 201
Interoperability with OpenGL dis-	hwloc_nodeset_from_linux_libnuma
plays, 211	ulongs
hwloc_gl_get_display_osdev_by_name	Interoperability with Linux libnuma
Interoperability with OpenGL dis-	unsigned long masks, 199
plays, 211	hwloc_nodeset_t
hwloc_gl_get_display_osdev_by_port	Object Sets (hwloc_cpuset_t and
device	hwloc_nodeset_t), 99
Interoperability with OpenGL dis-	hwloc_nodeset_to_linux_libnuma bitmask
plays, 211	Interoperability with Linux libnuma
hwloc_hide_errors	bitmask, 201
Components and Plugins: Core func-	hwloc_nodeset_to_linux_libnuma_ulongs
tions to be used by components,	Interoperability with Linux libnuma
228	unsigned long masks, 199
hwloc_ibv_get_device_cpuset	hwloc_nvml_get_device_cpuset
Interoperability with OpenFabrics,	Interoperability with the NVIDIA Man-
213	agement Library, 209
hwloc_ibv_get_device_osdev	hwloc_nvml_get_device_osdev
Interoperability with OpenFabrics,	Interoperability with the NVIDIA Man-
213	agement Library, 209
hwloc_ibv_get_device_osdev_by_name	hwloc_nvml_get_device_osdev_by_index
Interoperability with OpenFabrics,	Interoperability with the NVIDIA Man-
214	agement Library, 210
hwloc_info_s, 248	hwloc obj, 250
name, 248	arity, 251
value, 248	attr, 251
hwloc_insert_object_by_cpuset	children, 252
Components and Plugins: Core func-	complete_cpuset, 252
tions to be used by components,	complete_nodeset, 252
228	cpuset, 252
hwloc_insert_object_by_parent	depth, 253

first_child, 253	downstream_type, 239
gp_index, 253	pci, 239
infos, 253	secondary_bus, 239
infos_count, 253	subordinate_bus, 239
io_arity, 253	upstream, 239
io_first_child, 253	upstream_type, 240
last_child, 254	hwloc_obj_attr_u::hwloc_cache_attr_s,
logical_index, 254	240
memory_arity, 254	associativity, 240
memory_first_child, 254	depth, 240
misc_arity, 254	linesize, 240
misc_first_child, 254	size, 240
name, 254	type, 240
next_cousin, 254	hwloc_obj_attr_u::hwloc_group_attr_s,
next_sibling, 255	247
nodeset, 255	depth, 247
os_index, 255	•
parent, 255	dont_merge, 247
prev_cousin, 255	kind, 247
prev_sibling, 255	subkind, 248
sibling_rank, 255	hwloc_obj_attr_u::hwloc_numanode_attr-
subtype, 256	_s, 249
symmetric_subtree, 256	local_memory, 250
total_memory, 256	page_types, 250
type, 256	page_types_len, 250
userdata, 256	hwloc_obj_attr_u::hwloc_osdev_attr_s,
hwloc_obj_add_children_sets	258
Components and Plugins: Core func-	type, 258
tions to be used by components,	hwloc_obj_attr_u::hwloc_pcidev_attr_s,
229	258
hwloc_obj_add_info	bus, 259
Consulting and Adding Key-Value	class_id, 259
Info Attributes, 118	dev, 259
hwloc_obj_add_other_obj_sets	device_id, 259
Modifying a loaded Topology, 144	domain, 259
hwloc_obj_attr_snprintf	func, 259
Converting between Object Types	linkspeed, 259
and Attributes, and Strings, 115	revision, 259
hwloc obj attr u, 256	subdevice_id, 259
bridge, 257	subvendor_id, 259
cache, 257	vendor_id, 259
group, 257	hwloc_obj_bridge_type_e
numanode, 257	Object Types, 102
osdev, 257	hwloc_obj_bridge_type_t
pcidev, 257	Object Types, 101
hwloc_obj_attr_u::hwloc_bridge_attr_s,	hwloc_obj_cache_type_e
239	Object Types, 102
depth, 239	hwloc_obj_cache_type_t
domain, 239	Object Types, 102
downstream, 239	hwloc_obj_get_info_by_name
333.34, 200	50_00,_g000_0,dillo

Consulting and Adding Key-Value	hwloc_pcidisc_find_cap
Info Attributes, 118	Components and Plugins: helpers for
hwloc_obj_is_in_subtree	PCI discovery, 233
Looking at Ancestor and Child Ob-	hwloc_pcidisc_find_linkspeed
jects, 155	Components and Plugins: helpers for
hwloc_obj_osdev_type_e	PCI discovery, 233
Object Types, 102	hwloc_pcidisc_tree_attach
hwloc_obj_osdev_type_t	Components and Plugins: helpers for
Object Types, 102	PCI discovery, 234
hwloc_obj_t	hwloc_pcidisc_tree_insert_by_busid
Object Structure and Attributes, 106	Components and Plugins: helpers for
hwloc_obj_type_is_cache	PCI discovery, 234
Kinds of object Type, 156	hwloc_plugin_check_namespace
hwloc_obj_type_is_dcache	Components and Plugins: Core func-
Kinds of object Type, 156	tions to be used by components,
hwloc_obj_type_is_icache	229
Kinds of object Type, 156	hwloc_report_error_t
hwloc_obj_type_is_io	Components and Plugins: Core func-
Kinds of object Type, 157	tions to be used by components,
hwloc_obj_type_is_memory	227
Kinds of object Type, 157	hwloc_report_os_error
hwloc_obj_type_is_normal	Components and Plugins: Core func-
Kinds of object Type, 157	tions to be used by components,
hwloc_obj_type_snprintf	229
Converting between Object Types	hwloc_restrict_flags_e
and Attributes, and Strings, 115	Modifying a loaded Topology, 143
hwloc_obj_type_string	hwloc_set_area_membind
Converting between Object Types	Memory binding, 131
and Attributes, and Strings, 116	hwloc_set_cpubind
hwloc_obj_type_t	CPU binding, 122
Object Types, 103	hwloc_set_membind
hwloc_opencl_get_device_cpuset	Memory binding, 131
Interoperability with OpenCL, 203	hwloc_set_proc_cpubind
hwloc_opencl_get_device_osdev	CPU binding, 122
Interoperability with OpenCL, 203	hwloc_set_proc_membind
hwloc_opencl_get_device_osdev_by	Memory binding, 131
index	
Interoperability with OpenCL, 204	hwloc_set_thread_cpubind
	CPU binding, 123
hwloc_opencl_get_device_pci_busid	hwloc_shmem_topology_adopt
Interoperability with OpenCL, 204	Sharing topologies between pro-
hwloc_pci_find_parent_by_busid	cesses, 220
Components and Plugins: finding P-	hwloc_shmem_topology_get_length
CI objects during other discover-	Sharing topologies between pro-
ies, 235	cesses, 221
hwloc_pcidisc_check_bridge_type	hwloc_shmem_topology_write
Components and Plugins: helpers for	Sharing topologies between pro-
PCI discovery, 233	cesses, 221
hwloc_pcidisc_find_bridge_buses	hwloc_topology_abi_check
Components and Plugins: helpers for	Topology Creation and Destruction,
PCI discovery, 233	107

hwloc_topology_alloc_group_object	hwloc_topology_diff_t
Modifying a loaded Topology, 144	Topology differences, 216
hwloc_topology_allow	hwloc_topology_diff_type_e
Modifying a loaded Topology, 145	Topology differences, 217
hwloc_topology_check	hwloc_topology_diff_type_t
Topology Creation and Destruction,	Topology differences, 216
107	hwloc_topology_diff_u, 266
hwloc_topology_components_flag_e	generic, 266
Changing the Source of Topology	obj attr, 266
Discovery, 133	too_complex, 266
hwloc_topology_cpubind_support, 259	hwloc_topology_diff_u::hwloc_topology
get_proc_cpubind, 260	diff_generic_s, 261
get_proc_last_cpu_location, 260	next, 261
get_thisproc_cpubind, 260	type, 261
get_thisproc_last_cpu_location, 260	hwloc_topology_diff_u::hwloc_topology
get_thisthread_cpubind, 260	diff_obj_attr_s, 262
get_thisthread_last_cpu_location,	diff, 262
260	next, 262
get_thread_cpubind, 260	obj_depth, 262
set_proc_cpubind, 260	obj_index, 262
set_thisproc_cpubind, 260	type, 262
set_thisthread_cpubind, 261	hwloc_topology_diff_u::hwloc_topology
set_thread_cpubind, 261	diff_too_complex_s, 265
hwloc_topology_destroy	next, 265
Topology Creation and Destruction,	obj_depth, 265
108	obj_index, 265
hwloc_topology_diff_apply	type, 265
Topology differences, 217	hwloc_topology_discovery_support, 267
hwloc_topology_diff_apply_flags_e	disallowed_numa, 267
Topology differences, 216	disallowed_pu, 267
hwloc_topology_diff_build	numa, 267
Topology differences, 218	numa_memory, 267
hwloc_topology_diff_destroy	pu, 267
Topology differences, 218	hwloc_topology_dup
hwloc_topology_diff_export_xml	Topology Creation and Destruction,
Topology differences, 218	108
hwloc_topology_diff_export_xmlbuffer	hwloc_topology_export_synthetic
Topology differences, 219	Exporting Topologies to Synthetic,
hwloc_topology_diff_load_xml	188
Topology differences, 219	hwloc_topology_export_synthetic_flags_e
hwloc_topology_diff_load_xmlbuffer	Exporting Topologies to Synthetic,
Topology differences, 219	188
hwloc_topology_diff_obj_attr_type_e	hwloc_topology_export_xml
Topology differences, 217	Exporting Topologies to XML, 185
hwloc_topology_diff_obj_attr_type_t	hwloc_topology_export_xml_flags_e
Topology differences, 216	Exporting Topologies to XML, 184
hwloc_topology_diff_obj_attr_u, 263 generic, 264	hwloc_topology_export_xmlbuffer
string, 264	Exporting Topologies to XML, 186
<del>-</del>	
uint64, 264	hwloc_topology_flags_e

Topology Detection Configuration	firsttouch_membind, 268
and Query, 138	get_area_membind, 268
hwloc_topology_get_allowed_cpuset	get_area_memlocation, 269
CPU and node sets of entire topolo-	get_proc_membind, 269
gies, 165	get_thisproc_membind, 269
hwloc_topology_get_allowed_nodeset	get_thisthread_membind, 269
CPU and node sets of entire topolo-	interleave_membind, 269
gies, 165	migrate_membind, 269
hwloc_topology_get_complete_cpuset	nexttouch_membind, 269
CPU and node sets of entire topolo-	set_area_membind, 269
gies, 166	set_proc_membind, 269
hwloc_topology_get_complete_nodeset	set_thisproc_membind, 269
CPU and node sets of entire topolo-	set_thisthread_membind, 270
gies, 166	hwloc_topology_reconnect
hwloc_topology_get_depth	Components and Plugins: Core func-
Object levels, depths and types, 114	tions to be used by components,
hwloc_topology_get_flags	229
Topology Detection Configuration	hwloc_topology_restrict
and Query, 140	Modifying a loaded Topology, 146
hwloc_topology_get_support	hwloc_topology_set_all_types_filter
Topology Detection Configuration	Topology Detection Configuration
and Query, 140	and Query, 140
hwloc_topology_get_topology_cpuset	hwloc_topology_set_cache_types_filter
CPU and node sets of entire topolo-	Topology Detection Configuration
gies, 166	and Query, 141
hwloc_topology_get_topology_nodeset	
CPU and node sets of entire topolo-	hwloc_topology_set_components
gies, 167	Changing the Source of Topology
hwloc_topology_get_type_filter	Discovery, 133
Topology Detection Configuration	hwloc_topology_set_flags
and Query, 140	Topology Detection Configuration
hwloc_topology_get_userdata	and Query, 141
Topology Detection Configuration	hwloc_topology_set_icache_types_filter
and Query, 140	Topology Detection Configuration
hwloc_topology_init	and Query, 141
Topology Creation and Destruction,	hwloc_topology_set_io_types_filter
108	Topology Detection Configuration
hwloc_topology_insert_group_object	and Query, 141
Modifying a loaded Topology, 145	hwloc_topology_set_pid
hwloc_topology_insert_misc_object	Changing the Source of Topology
Modifying a loaded Topology, 146	Discovery, 134
hwloc_topology_is_thissystem	hwloc_topology_set_synthetic
Topology Detection Configuration and Query, 140	Changing the Source of Topology Discovery, 134
hwloc_topology_load	hwloc_topology_set_type_filter
Topology Creation and Destruction,	Topology Detection Configuration
109	and Query, 141
hwloc_topology_membind_support, 268	hwloc_topology_set_userdata
alloc_membind, 268	Topology Detection Configuration
bind_membind, 268	and Query, 141
_	<u>.</u> •

hwloc_topology_set_userdata_export	kind
callback	hwloc_distances_s, 246
Exporting Topologies to XML, 186	hwloc_obj_attr_u::hwloc_group_attr-
hwloc_topology_set_userdata_import	_s, 247
callback	
Exporting Topologies to XML, 187	last_child
hwloc_topology_set_xml	hwloc_obj, 254
Changing the Source of Topology	linesize
Discovery, 135	hwloc_obj_attr_u::hwloc_cache_attr-
hwloc_topology_set_xmlbuffer	s, 240
Changing the Source of Topology	linkspeed
Discovery, 135	hwloc_obj_attr_u::hwloc_pcidev
hwloc_topology_support, 270	attr s, 259
cpubind, 270	local_memory
discovery, 270	hwloc_obj_attr_u::hwloc_numanode-
membind, 270	_attr_s, 250
hwloc_topology_t	logical_index
Topology Creation and Destruction,	hwloc_obj, 254
107	11w10c_0bj, 254
hwloc_type_filter_e	membind
Topology Detection Configuration	hwloc_topology_support, 270
and Query, 139	memory_arity
hwloc_type_sscanf	hwloc_obj, 254
Converting between Object Types	memory_first_child
and Attributes, and Strings, 116	hwloc_obj, 254
hwloc_type_sscanf_as_depth	migrate_membind
	hwloc_topology_membind_support,
Converting between Object Types	269
and Attributes, and Strings, 116	misc_arity
index	hwloc_obj, 254
hwloc_topology_diff_obj_attr_u-	misc_first_child
::hwloc_topology_diff_obj_attr	
uint64 s, 265	hwloc_obj, 254
infos	name
hwloc_obj, 253	hwloc_disc_component, 244
infos_count	hwloc_info_s, 248
hwloc_obj, 253	hwloc_obj, 254
init	hwloc_topology_diff_obj_attr_u-
hwloc_component, 243	::hwloc_topology_diff_obj_attr
instantiate	string_s, 263
hwloc_disc_component, 244	nbobjs
interleave_membind	hwloc_distances_s, 246
hwloc_topology_membind_support,	newvalue
269	hwloc_topology_diff_obj_attr_u-
io_arity	::hwloc_topology_diff_obj_attr
hwloc_obj, 253	string_s, 263
io_first_child	hwloc_topology_diff_obj_attr_u-
hwloc_obj, 253	::hwloc_topology_diff_obj_attr
is_thissystem	uint64_s, 265
hwloc_backend, 238	next

hwloc_topology_diff_u::hwloc	osdev
topology_diff_generic_s, 261	hwloc_obj_attr_u, 257
hwloc_topology_diff_u::hwloc	
topology_diff_obj_attr_s, 262	page_types
hwloc_topology_diff_u::hwloc	hwloc_obj_attr_u::hwloc_numanode-
topology_diff_too_complex_s,	_attr_s, 250
265	page_types_len hwloc_obj_attr_u::hwloc_numanode-
next_cousin hwloc_obj, 254	_attr_s, 250
next_sibling	parent
hwloc_obj, 255	hwloc_obj, 255
nexttouch_membind	pci
hwloc_topology_membind_support, 269	hwloc_obj_attr_u::hwloc_bridge_attr- _s, 239
nodeset	pcidev
hwloc_obj, 255	hwloc_obj_attr_u, 257
numa	pcie
hwloc_topology_discovery_support,	hwloc_cl_device_topology_amd, 241
267	phase
numa_memory hwloc_topology_discovery_support,	hwloc_disc_status, 245 phases
267	hwloc backend, 238
numanode	hwloc_disc_component, 244
hwloc_obj_attr_u, 257	prev_cousin
	hwloc_obj, 255
obj_attr	prev_sibling
hwloc_topology_diff_u, 266	hwloc_obj, 255
obj_depth	priority
hwloc_topology_diff_u::hwloc topology_diff_obj_attr_s, 262	hwloc_disc_component, 245 private_data
hwloc_topology_diff_u::hwloc	hwloc_backend, 238
topology_diff_too_complex_s,	pu
265	hwloc_topology_discovery_support,
obj_index	267
hwloc_topology_diff_u::hwloc	
topology_diff_obj_attr_s, 262	raw
hwloc_topology_diff_u::hwloc topology_diff_too_complex_s,	hwloc_cl_device_topology_amd, 241 revision
265	hwloc_obj_attr_u::hwloc_pcidev
objs	attr_s, 259
hwloc_distances_s, 246 oldvalue	secondary_bus
hwloc_topology_diff_obj_attr_u-	hwloc_obj_attr_u::hwloc_bridge_attr-
::hwloc_topology_diff_obj_attr	s, 239
string_s, 263	set_area_membind
hwloc_topology_diff_obj_attr_u-	hwloc_topology_membind_support,
::hwloc_topology_diff_obj_attr	269
uint64_s, 265	set_proc_cpubind
os_index	hwloc_topology_cpubind_support,
hwloc_obj, 255	260

set_proc_membind	hwloc_cl_device_topology_amd, 241
hwloc_topology_membind_support,	hwloc_component, 243
269	hwloc_obj, 256
set_thisproc_cpubind	hwloc_obj_attr_u::hwloc_cache_attr-
hwloc_topology_cpubind_support,	_s, 240
260	hwloc_obj_attr_u::hwloc_osdev_attr-
set_thisproc_membind	_s, 258
hwloc_topology_membind_support,	hwloc_topology_diff_obj_attr_u-
269	::hwloc_topology_diff_obj_attr_
set_thisthread_cpubind	generic_s, 262
hwloc_topology_cpubind_support,	hwloc_topology_diff_obj_attr_u-
261	::hwloc_topology_diff_obj_attr_
set_thisthread_membind	string_s, 263
hwloc_topology_membind_support,	hwloc_topology_diff_obj_attr_u-
270	::hwloc_topology_diff_obj_attr_
set_thread_cpubind	uint64_s, 265
hwloc_topology_cpubind_support,	hwloc_topology_diff_u::hwloc
261	topology_diff_generic_s, 261
sibling_rank	hwloc_topology_diff_u::hwloc
hwloc_obj, 255	topology_diff_obj_attr_s, 262
size	hwloc_topology_diff_u::hwloc
hwloc_obj_attr_u::hwloc_cache_attr-	topology_diff_too_complex_s,
_s, 240	265
hwloc_obj_attr_u::hwloc_numanode-	
_attr_s::hwloc_memory_page	uint64
type_s, 249	hwloc_topology_diff_obj_attr_u, 264
string	unused
hwloc_topology_diff_obj_attr_u, 264	hwloc_cl_device_topology_amd, 241
subdevice_id	upstream
hwloc_obj_attr_u::hwloc_pcidev	hwloc_obj_attr_u::hwloc_bridge_attr
attr_s, 259	_s, 239
subkind	upstream_type
hwloc_obj_attr_u::hwloc_group_attr-	hwloc_obj_attr_u::hwloc_bridge_attr
_s, 248	_s, 240
subordinate_bus	userdata
hwloc_obj_attr_u::hwloc_bridge_attr-	hwloc_obj, 256
_s, 239	value
subtype	
hwloc_obj, 256	hwloc_info_s, 248 values
subvendor_id	hwloc_distances_s, 247
hwloc_obj_attr_u::hwloc_pcidev	vendor_id
attr_s, 259	hwloc_obj_attr_u::hwloc_pcidev
symmetric_subtree	
hwloc_obj, 256	attr_s, 259
too_complex	
hwloc_topology_diff_u, 266	
total_memory	
hwloc_obj, 256	
type	